

Budget and Finance Committee

City Manager's Recommended FY 2022-2023 Biennial Budget

June 2, 2021

FY 2022 Strategic Priorities

- FISCAL SUSTAINABILITY
- **EXCELLENT SERVICE DELIVERY**
- **SAFETY**
- **THRIVING NEIGHBORHOODS**
- **GROWING ECONOMIC OPPORTUNITIES**



FY 2022 Fiscal Stability and the ARP

- Funding in the amount of \$299 million provided to the City under the American Rescue Plan, \$139.8 million received to date.
- Council approved the use of \$18.7 million in FY 2021.
- Council approved the use of \$67.5 million for FY 2022.
- There is significant uncertainty in the short-term regarding the extent of these impacts—with ongoing litigation challenging the City's ability to levy taxes on remote workers during the pandemic and with various pending state-level legislative initiatives.



City Manager's Recommended FY 2022-2023 All Funds Biennial Budget

Table II - Recommended FY 2022 -2023 All Funds Biennial Operating Budget

	2020-2021 Biennial			From 2021 Update Approved		From 2022 Recommended		
(\$ in Millions)	2020 Approved	2021 Update Approved	Recommended FY 2022 ⁽³⁾	\$ Change	% Change	Recommended FY 2023 ⁽³⁾	\$ Change	% Change
Operating Budget								
General Fund (1)	\$416.9	\$416.2	\$461.3	\$45.1	10.8%	\$463.8	\$2.5	0.5%
Restricted Funds ⁽²⁾	\$728.8	\$707.0	\$734.8	\$27.8	3.9%	\$683.2	-\$51.6	-7.0%
Grand Total	=====================================	\$1,123.2	\$1,196.1	\$72.9	6.5%	\$1,147.0	-\$49.1	-4.1%
Grand Total	\$1,145.7	\$1,123.2	\$1,196.1	\$72.9	6.5%	\$1,147.0	-\$49.1	

⁽¹⁾ Includes Transfers Out; FY 2020 and FY 2021 Update includes \$16.7 million and \$17.4 million in transfers out respectively to the Cincinnati Health District Restricted Func



⁽²⁾ The Streetcar Operations Fund is not included in the Restricted Funds Total.

⁽³⁾ The Recommended FY 2022 and FY 2023 Restricted Funds amounts do not include \$16.6 million and \$18.1 million respectively in Health Department funding that is now in the Cincinnati Health District Restricted Fund.

Balancing the FY 2022 Budget

- For the past several years, the City's continuation budget at the time of the TTB has resulted in a projected budget deficit ranging from \$18 million to \$25 million.
- However, due to the impact of the COVID-19 pandemic, the continuation budget deficit for FY 2021 was estimated at \$73.4 million.
- Balancing the projected deficit of \$73.4 million in the Approved FY 2021 General Fund Budget Update required \$32.5 million of expenditure reductions many of which were one-time reductions.



Balancing the FY 2022 Budget

The Approved FY 2021 General Fund Budget Update expenditure reductions included:

- Vacant positions were eliminated.
- Position vacancy savings was sharply increased.
- Leveraged support was shifted to Federal entitlement funds.
- Costs were shifted to various Restricted Funds where eligible.
- An Early Retirement Incentive Program (ERIP) was implemented (ongoing reduction).
- Police and Fire Recruit classes were delayed until FY 2022.

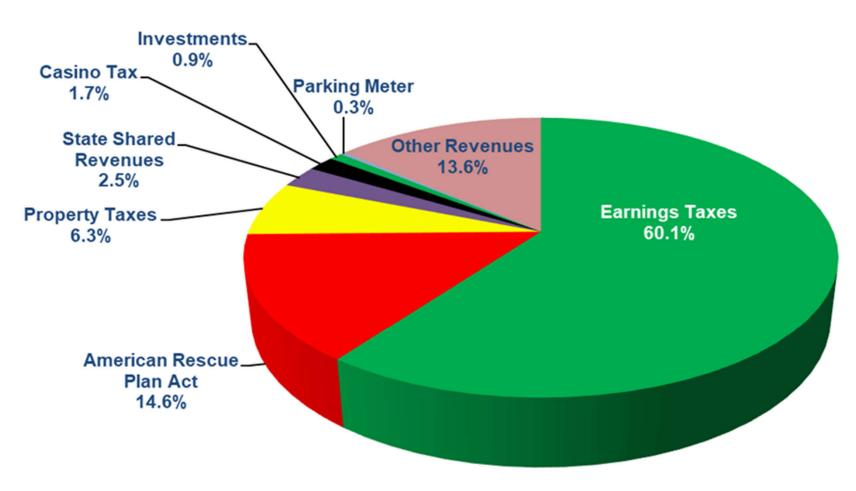
The one-time reductions were restored in FY 2022 for the Tentative Tax Budget (TTB).



Balancing the FY 2022 Budget

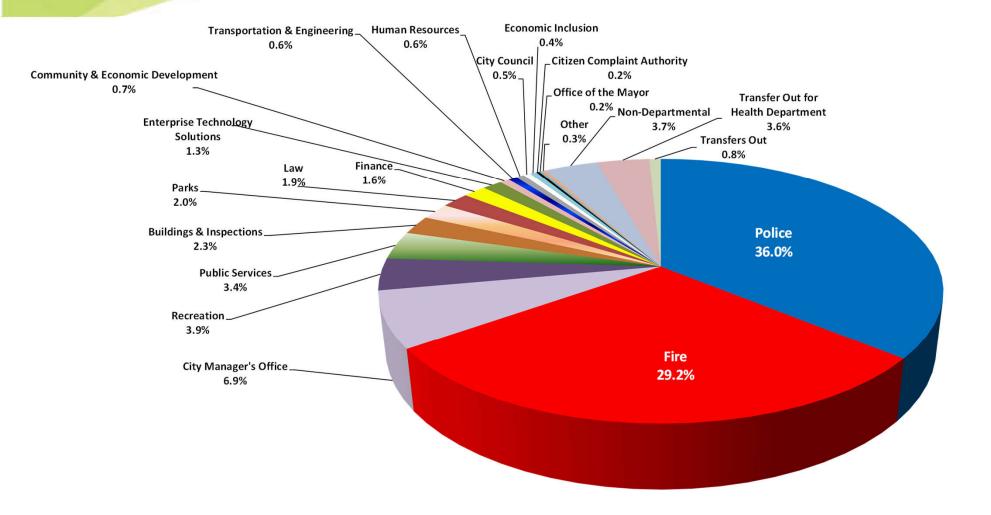
- The Tentative Tax Budget (TTB) deficit was \$25.7 million which included 5.0% COLAs for Police and Fire and 2.0% COLAs for all non-sworn positions based on approved labor agreements and the restorations of one-time reductions as referenced on the previous slide.
- The UC Economics Center revised the FY 2022 Income Tax forecast down by \$34.1 million due to the impact of non-City residents working from home after the pandemic subsides.
- Net expenditure increases of \$7.7 million since the TTB resulted in a projected deficit of \$67.5 million.
- Council passed an appropriation ordinance of \$67.5 million from the American Rescue Plan (ARP) to close the deficit.

OPERATING BUDGET FY 2022 General Fund Revenue \$461.3 million



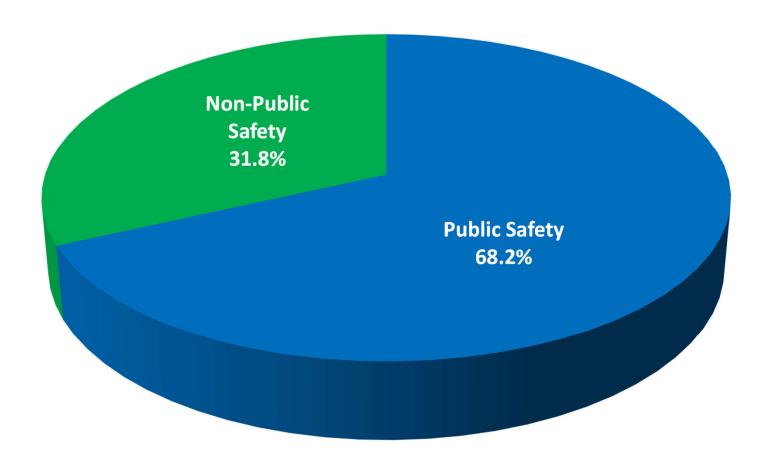


OPERATING BUDGET General Fund Expenditures – \$461.3 million





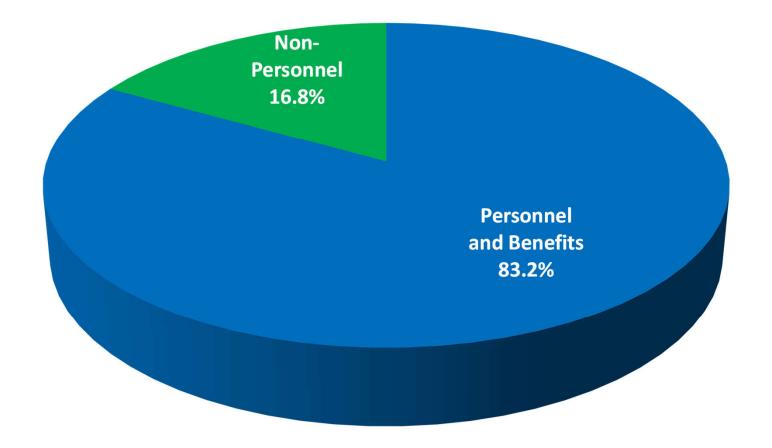
OPERATING BUDGET General Fund Expenditures





General Fund Expenditures*

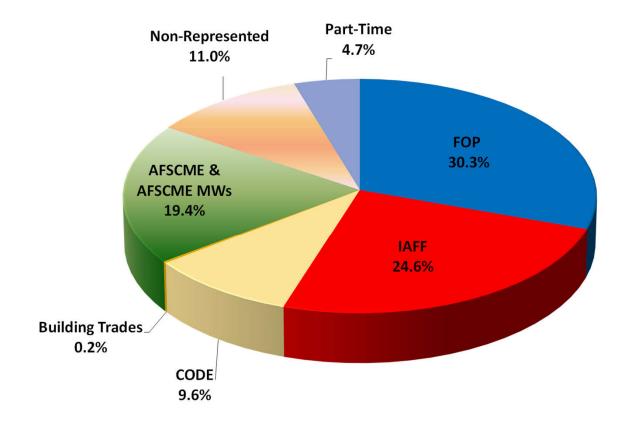
Where does the money go? Personnel and Non-Personnel

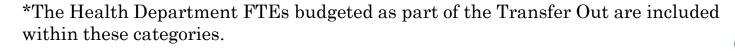




OPERATING BUDGET General Fund Expenditures

Personnel Expenses represent 83.2% of the General Fund Budget with 84.3% of employees* represented by labor contracts.







All Funds Staffing

Public Safety Sworn FTE Estimates*

Sworn FTE	July 2021	July 2022 40 Fire Recruits and 80 Police Recruits Graduate	June 2023 40 Fire Recruits and 50 Police Recruits Graduate
POLICE	983	1,019	1,024
FIRE	776	802	806



^{*}Estimates as of July 1st of each year based on expected recruit class graduations during each fiscal year less expected attrition.

General Fund Expenditure Highlights:Human Services and Procurement

- Exceeds the goal of allocating 1.4% of the General Fund allocation to human services, with total funding of \$8.0 million.
- Creation and staffing of a new Office of Human Services, which will become part of the City Manager's Office.
- Purchasing Division is moving to the City Manager's Office as the Office of Procurement.



General Fund Expenditure Highlights:Public Safety

Cincinnati Police Department:

- Recruit class of 53 COPS Hiring Grant funded recruits
- Lateral recruit class of 30 recruits in FY 2022
- Gun Crime Intelligence Center (GCIC)
- Funding for additional Crime Analysts
- Expanded capacity on the Body Worn Camera Redaction Team

Fire Department:

• Two recruit classes of 40 City funded recruits: one graduates during FY 2022 and the second graduates during FY 2023



General Fund Expenditure Highlights:Public Safety

Emergency Communications Center (ECC):

- Additional resources for training
- Establishment of a Quality Assurance (QA) team
- NICE (Neptune Intelligence Computer Engineering) System Upgrade to provide updated telephone loggers that record telephone audio and includes screen captures



OPERATING BUDGET Restricted Funds

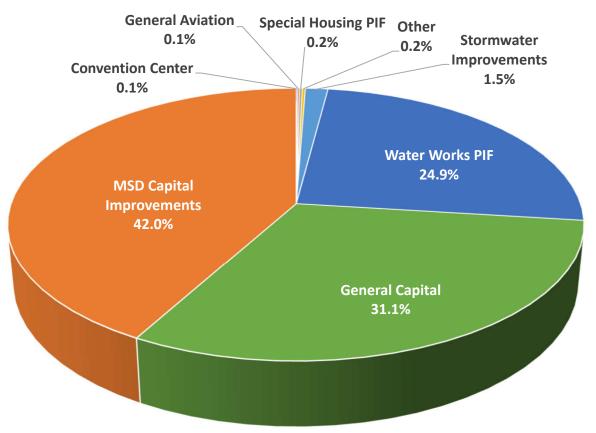
Major Changes Impacting Restricted Funds:

- Greater Cincinnati Water Works (GCWW) proposes a rate increase effective January 1, 2022, annually through 2026.
- Water Budget includes the lead line replacement program.
- GCWW will give a presentation on the proposed rate increase at the June 7th Budget and Finance Committee Meeting.
- Income Tax-Transit Fund 759 is being eliminated in FY 2022 which is a reduction of \$18.9 million due to the 0.3% income tax rollback related to transit.



CAPITAL BUDGET BY FUND ALL FUNDS TOTAL: \$269.0 million*

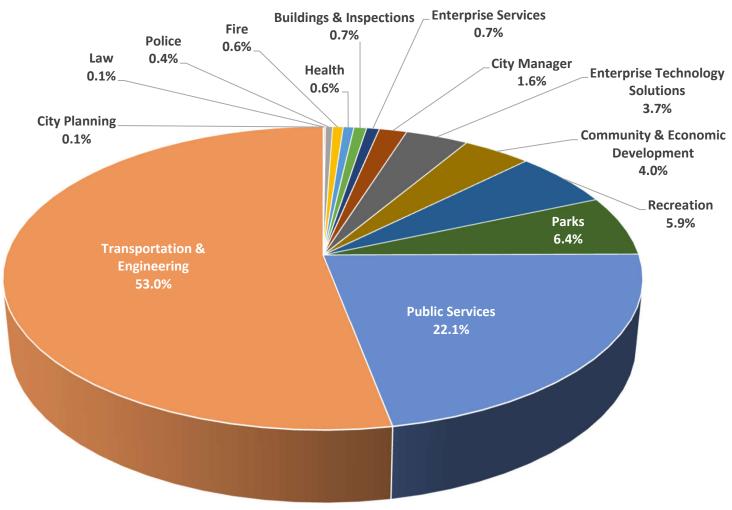
*Excluding anticipated grant resources



"Other" funds combines the FY 2022 recommended capital budget amount for the following funds: Telecommunications Services, Metropolitan Sewer District, Water Works, and Parking System Facilities. Individually, each of these funds consist of less than 0.1% of the FY 2022 recommended all funds capital budget.



GENERAL CAPITAL BUDGET BY DEPARTMENT, TOTAL: \$83.6 million





General Capital Budget Highlights

Community Budget Requests (Volume II, pages 299-388)

- This budget includes fully or partially funding thirty (30) Community Budget Requests (CBR) in the proposed Biennial Budget.
- Projects funded in this budget include pedestrian safety improvements, crosswalks, sidewalks, signage, lighting, and recreation improvements.



General Capital Budget Highlights

• The Capital Budget includes \$16.2 million for road repaying which allows for the paying of 44 lane miles and providing preventative maintenance for 47 lane miles.

• The Capital Budget also includes funding for:

• Pedestrian Safety \$750k

• Street Calming \$400k

• The Capital Budget also includes funding for projects ineligible for ARP funding:

• Smale Riverfront Park \$1.5 million

• Mt. Airy Trail Expansion \$1.1 million

• Parks Trails Expansion \$500k

• Sawyer Point Tennis Courts

Improvement (Pickleball) \$250k



