

801 Plum Street Cincinnati, Ohio 45202

CALENDAR

Cincinnati City Council

Thursday, September 10, 2020

2:00 PM

Council Chambers, Room 300

ROLL CALL

PRAYER AND PLEDGE OF ALLEGIANCE

FILING OF THE JOURNAL

MAYOR CRANLEY

Animal Task Force - 8 members: 5 F/3 M; 1 AA/7 W

1. 202001494 APPOINTMENT, submitted by Mayor John Cranley, I hereby appoint Jasmin Williams-Holston to the Animal Task Force for a term of two years. This appointment is submitted to City Council for its advice and consent pursuant to its Rules. (Female/AA)

Recommendation HOLD ONE WEEK PURSUANT TO THE RULE COUNCIL

Sponsors: Cranley

2. 202001502 APPOINTMENT, submitted by Mayor John Cranley, I hereby reappoint Lauren DeGoricia to the Animal Task Force for a term of two years. This appointment is submitted to City Council for its advice and consent pursuant to its Rules. (Female/White)

Recommendation HOLD ONE WEEK PURSUANT TO THE RULE COUNCIL

Sponsors: Cranley

3. 202001504 APPOINTMENT, submitted by Mayor John Cranley, I hereby reappoint Yvonne Gutapfel to the Animal Task Force for a term of two years. This appointment is submitted to City Council for its advice and consent pursuant to its Rules. (Female/White)

Recommendation HOLD ONE WEEK PURSUANT TO THE RULE COUNCIL

Sponsors: Cranley

4. 202001505 APPOINTMENT, submitted by Mayor John Cranley, I hereby reappoint Ann Hill

to the Animal Task Force for a term of two years. This appointment is submitted

to City Council for its advice and consent pursuant to its Rules. (Female/White)

Recommendation HOLD ONE WEEK PURSUANT TO THE RULE COUNCIL

Sponsors: Cranley 5. 202001506

APPOINTMENT, submitted by Mayor John Cranley, I hereby reappoint Karl Maritato to the Animal Task Force for a term of two years. This appointment is submitted to City Council for its advice and consent pursuant to its Rules. (Male/White)

Recommendation HOLD ONE WEEK PURSUANT TO THE RULE COUNCIL

Sponsors: Cranley

6. 202001507 APPOINTMENT, submitted by Mayor John Cranley, I hereby reappoint Ron Schultz to the Animal Task Force for a term of two years. This appointment is submitted to City Council for its advice and consent pursuant to its Rules. (Male/White)

Recommendation HOLD ONE WEEK PURSUANT TO THE RULE COUNCIL

Sponsors: Cranley

7. 202001508 APPOINTMENT, submitted by Mayor John Cranley, I hereby reappoint Jim Tomaszewski to the Animal Task Force for a term of two years. This

appointment is submitted to City Council for its advice and consent pursuant to

its Rules. (Male/White)

Recommendation HOLD ONE WEEK PURSUANT TO THE RULE COUNCIL

Sponsors: Cranley

8. 202001510 APPOINTMENT, submitted by Mayor John Cranley, I hereby reappoint Anne DeLyons to the Animal Task Force for a term of two years. This appointment is submitted to City Council for its advice and consent pursuant to its Rules.

(Female/White)

Recommendation HOLD ONE WEEK PURSUANT TO THE RULE COUNCIL

Sponsors: Cranley

9. 202001511

APPOINTMENT, submitted by Mayor John Cranley, I hereby reappoint Vickie Jackson to the Animal Task Force for a term of two years. This appointment is submitted to City Council for its advice and consent pursuant to its Rules. (Female/AA)

Recommendation HOLD ONE WEEK PURSUANT TO THE RULE COUNCIL

Sponsors: Cranley

CCA - 7 members: 4 F/ 3 M; 3 AA/ 3 W / 1 Hispanic

10. 202001512 APPOINTMENT, submitted by Mayor John Cranley, I hereby appoint Wanda Spivey to the Citizen Complaint Authority Board for a term of two years. This appointment is submitted to City Council for its advice and consent pursuant to

its Rules. (Female/AA)

Recommendation HOLD ONE WEEK PURSUANT TO THE RULE COUNCIL

Sponsors: Cranley

11. 202001514 APPOINTMENT, submitted by Mayor John Cranley, I hereby appoint Tracey Johnson to the Citizen Complaint Authority Board for a term of two years. This appointment is submitted to City Council for its advice and consent pursuant to its Rules. (Female/AA)

Recommendation HOLD ONE WEEK PURSUANT TO THE RULE COUNCIL

Sponsors: Cranley

Cincinnati Retirement System - 4 members: 1 F / 3 M; 4 W

12. 202001516 APPOINTMENT, submitted by Mayor John Cranley, I hereby appoint Erica Harrington to the Cincinnati Retirement System Board of Trustees for a term of four years. This appointment is submitted to City Council for its advice and consent pursuant to its Rules. (Female/AA)

Recommendation HOLD ONE WEEK PURSUANT TO THE RULE COUNCIL

Sponsors: Cranley

13. 202001517 APPOINTMENT, submitted by Mayor John Cranley, I hereby appoint Jasmin Williams-Holston to the Cincinnati Retirement System Board of Trustees for a term of four years. This appointment is submitted to City Council for its advice and consent pursuant to its Rules. (Female/AA)

Recommendation HOLD ONE WEEK PURSUANT TO THE RULE COUNCIL

Sponsors: Cranley

Elections Commission - 5 members: 2 F/ 3 M; 1AA / 4 W

14. 202001519 APPOINTMENT, submitted by Mayor John Cranley, I hereby appoint Constance Hill to the Cincinnati Elections Commission for a term of four years. This appointment is submitted to City Council for its advice and consent pursuant to its Rules. (Female/AA)

Recommendation HOLD ONE WEEK PURSUANT TO THE RULE COUNCIL

<u>Sponsors:</u> Cranley

Internal Audit - 5 members: 1 F / 4 M; 5 W

4PPOINTMENT, submitted by Mayor John Cranley, I hereby appoint Melissa Walton-Jones to the Internal Audit Committee for a term of two years. This appointment is submitted to City Council for its advice and consent pursuant to its Rules. (Female/AA)

Recommendation HOLD ONE WEEK PURSUANT TO THE RULE COUNCIL

Sponsors: Cranley

16. 202001522 APPOINTMENT, submitted by Mayor John Cranley, I hereby appoint Latisha Douglas-Glynn to the Internal Audit Committee for a term of two years. This appointment is submitted to City Council for its advice and consent pursuant to its Rules. (Female/AA)

Recommendation HOLD ONE WEEK PURSUANT TO THE RULE COUNCIL

Sponsors: Cranley

HSAC - 12 members: 8 F/ 4 M; 7 AA/ 5 W

17. 202001520

APPOINTMENT, submitted by Mayor John Cranley, I hereby appoint Maurice

Stewart to the Human Services Advisory Committee for a term of three years.

This appointment is submitted to City Council for its advice and consent

pursuant to its Rules. (Male/AA)

Recommendation HOLD ONE WEEK PURSUANT TO RULE OF COUNCIL

Sponsors: Cranley

18. 202001518 APPOINTMENT, submitted by Mayor John Cranley, I hereby appoint Leslie Ricl

> to the Human Services Advisory Committee for a term of three years. This appointment is submitted to City Council for its advice and consent pursuant to

its Rules. (Female/AA)

Recommendation HOLD ONE WEEK PURSUANT TO RULE OF COUNCIL

Sponsors: Cranley

19. 202001515 APPOINTMENT, submitted by Mayor John Cranley, I hereby appoint Lauren

> LaCerda Merten to the Human Services Advisory Committee for a term of three years. This appointment is submitted to City Council for its advice and consent

pursuant to its Rules. (Female/White)

Recommendation HOLD ONE WEEK PURSUANT TO RULE OF COUNCIL

Sponsors: Cranley

20. 202001513 APPOINTMENT, submitted by Mayor John Cranley, I hereby appoint

> La'Shaunda Ewing to the Human Services Advisory Committee for a term of three years. This appointment is submitted to City Council for its advice and

consent pursuant to its Rules. (Female/AA)

Recommendation HOLD ONE WEEK PURSUANT TO RULE OF COUNCIL

Sponsors: Cranley

21. 202001509 APPOINTMENT, submitted by Mayor John Cranley, I hereby appoint Mia Sears

> to the Human Services Advisory Committee for a term of three years. This appointment is submitted to City Council for its advice and consent pursuant to

its Rules. (Female/AA)

Recommendation HOLD ONE WEEK PURSUANT TO RULE OF COUNCIL

Sponsors: Cranley

22. 202001503 APPOINTMENT, submitted by Mayor John Cranley, I hereby appoint Karlyn

Wade-Richardson to the Human Services Advisory Committee for a term of three years. This appointment is submitted to City Council for its advice and

consent pursuant to its Rules. (Female/AA)

Recommendation HOLD ONE WEEK PURSUANT TO RULE OF COUNCIL

Sponsors: Cranley

23. 202001486 APPOINTMENT, submitted by Mayor John Cranley, I hereby appoint Kristin

Goins to the Human Services Advisory Committee for a term of three years. This appointment is submitted to City Council for its advice and consent

pursuant to its Rules. (Female/AA)

Recommendation HOLD ONE WEEK PURSUANT TO RULE OF COUNCIL

Sponsors: Cranley

MS. KEARNEY

24. 202001464 MOTION, submitted by Councilmember Kearney, WE MOVE for the City

Administration to deliver a report to City Council regarding the feasibility of implementing a two-way protected bike lane on Clifton Avenue, in response to the recent request (see attached) from Clifton Town Meeting, WE FURTHER MOVE for this report to be delivered within 14 days following passage of this

motion.

Recommendation NEIGHBORHOODS COMMITTEE

Sponsors: Kearney

MR. LANDSMAN

Internal Audit - 5 members: 1 F / 4 M; 5 W

25. 202001476 APPOINTMENT, submitted by Councilmember Landsman, WE MOVE that City

Council hereby appoints Valarie Boykins to the Internal Audit Committee for a two-year term ending on September 30, 2022. Ms. Boykins represents the Democratic Party appointment per the requirements of Article II, Section 15 of

the Administrative Code. (Female/AA)

Recommendation MAJOR PROJECT & SMART GOVERNMENTS COMMITTEE

Sponsors: Landsman

MR. PASTOR

26. 202001483 MOTION, submitted by Councilmember Pastor and Councilmember Seelbach, WE MOVE that the Department of Transportation and Engineering study the

feasibility of a "road diet" on Linn Street in the West End from Central Parkway to West Court Street for the purpose of increasing the pedestrian character and walkability of this corridor thereby furthering the safety of the neighborhood and the potential for future development. The Administration shall report on this

study by January 1, 2021.

Recommendation NEIGHBORHOODS COMMITTEE

Sponsors: Pastor and Seelbach

MR. SMITHERMAN

27. 202001454 ORDINANCE, submitted by Vice Mayor Smitherman, from Andrew Garth,

Interim City Solicitor, DECLARING that Oak Street at May Street shall hereby receive the honorary, secondary name of Bennington-Seiffert Memorial Way, in memory of Cincinnati Police Officer Dennis Bennington and in recognition of his

service to the City of Cincinnati.

Recommendation NEIGHBORHOODS COMMITTEE

Sponsors: Smitherman

28. 202001455 ORDINANCE, submitted by Vice Mayor Smitherman, from Andrew Garth,

Interim City Solicitor, DECLARING that Oak Street at May Street shall hereby receive the honorary, secondary name of Bennington-Seiffert Memorial Way, in memory of Cincinnati Police Officer Robert Seiffert and in recognition of his

service to the City of Cincinnati.

Recommendation NEIGHBORHOODS COMMITTEE

Sponsors: Smitherman

CITY MANAGER

29. 202001299 ORDINANCE submitted by Paula Boggs Muething, Interim City Manager, on

9/10/2020, **AUTHORIZING** the City Manager to execute a *Grant of Easement* ir favor of Duke Energy Ohio, Inc., granting a utility easement over a portion of City-owned property generally located at 1600 Gest Street in the Lower Price

Hill neighborhood of Cincinnati.

Recommendation BUDGET AND FINANCE COMMITTEE

Sponsors: City Manager

Board of Building Appeals - 2 members: 1 F/ 1 M; 2 W

30. 202001444 APPOINTMENT, dated 9/10/2020, submitted by Paula Boggs Muething, Interin

City Manager, appointing Luke Blocher to the Board of Building Appeals.

(Male/White)

Recommendation CONFIRM

<u>Sponsors:</u> City Manager

31. 202001445 REPORT, dated 9/10/2020, submitted by Paula Boggs Muething, Interim City

Manager, regarding FY 2020 Carryover to FY 2021.

Recommendation BUDGET AND FINANCE COMMITTEE

Sponsors: City Manager

32. 202001447 REPORT, dated 9/10/2020, submitted by Paula Boggs Muething, Interim City

Manager, regarding Department of Finance Reports for the Fiscal Year Ended

June 30, 2020 (unaudited).

Recommendation BUDGET AND FINANCE COMMITTEE

Sponsors: City Manager

33. 202001448

ORDINANCE (EMERGENCY) submitted by Paula Boggs Muething, Interim City Manager, on 9/10/2020, **AUTHORIZING** the payment of \$7,152.91 as a moral obligation to the Urban League of Greater Southwestern Ohio for services provided to the City as part of the Cincinnati Initiative to Reduce Violence relate to the continued and uninterrupted deployment of Community Engagement Specialists to targeted neighborhoods affected by gun violence.

Recommendation BUDGET AND FINANCE COMMITTEE

Sponsors: City Manager

34. 202001449

ORDINANCE submitted by Paula Boggs Muething, Interim City Manager, on 9/10/2020, **AUTHORIZING** the City Manager to apply for, accept, and appropriate a grant from the Cincinnati Children's Hospital Medical Center in the amount of \$12,750 for the purpose of providing funding in support of Hirsch Recreation Community Programming to increase the programming capacity of the Hirsch Recreation Center for members of the Avondale community; and further AUTHORIZING the Finance Director to deposit the donated funds in Fund 319, "Contributions for Recreation Purposes.

Recommendation BUDGET AND FINANCE COMMITTEE

Sponsors: City Manager

35. <u>202001450</u>

ORDINANCE submitted by Paula Boggs Muething, Interim City Manager, on 9/10/2020, **AUTHORIZING** the City Manager to apply for, accept, and appropriate a grant from the National Recreation and Parks Association Summer Meals Support Program in the amount of \$10,000 to provide emergency funding relief to support sustained operations of meal programs that have been severely impacted by the COVID-19 pandemic throughout the summer of 2020; and further AUTHORIZING the Finance Director to deposit the donated funds in Fund 319, "Contributions for Recreation Purposes."

Recommendation

BUDGET AND FINANCE COMMITTEE

Sponsors: City Manager

36. 202001451

ORDINANCE submitted by Paula Boggs Muething, Interim City Manager, on 9/10/2020, AUTHORIZING the City Manager to accept and appropriate monetary donations from the Cincinnati Recreation Foundation on behalf of the Cincinnati Children's Hospital Medical Center in an amount up to \$15,000 for the purpose of providing financial resources for Cincinnati Recreation Commission's summer camp activities for youth and families; SALT Ministries in the amount of \$3,200 for the purpose providing financial resources in the form of swim admission passes for Avondale community youth to swim at Hirsch Recreation Center Pools; the Rock By the Sea in the amount of \$5,000 for the purpose of providing financial resources for Avondale community youth to swim at Hirsch Recreation Center Pool; and the Avondale Development Corporation in the amount of \$4,000 for the purpose of providing financial resources for the Avondale Community youth to attend Cincinnati Recreation Commission summer camp activities; and AUTHORIZING the Finance Director to deposit the donated funds in Fund 319, "Contributions for Recreation Purposes."

Recommendation

BUDGET AND FINANCE COMMITTEE

Sponsors: City Manager

37. 202001452 ORDINANCE (EMERGENCY) submitted by Paula Boggs Muething, Interim City

Manager, on 9/10/2020, **AUTHORIZING** the City Manager to apply for, accept, and appropriate a grant of up to \$253,800 from the United States Department o

Justice, Bureau of Justice Assistance, Edward Byrne Memorial Justice

Assistance Grant (JAG) Program, FY 2020 Local Solicitation (CFDA #16.738); and further AUTHORIZING the City Manager to appropriate the grant proceeds in the total amount of up to \$253,800 for purposes of funding the Police Visibility

Overtime Program, the Sexual Assault Advocate Program contract with Women Helping Women, and Hamilton County Pre-Trial Services.

Recommendation BUDGET AND FINANCE COMMITTEE

Sponsors: City Manager

CLERK OF COUNCIL

38. <u>202001484</u> COMMUNICATION, submitted by the Clerk of Council, from various citizens

regarding Public Speaking emails for September 8 - September 10, 2020.

Recommendation FILE

Sponsors: Clerk of Council

MAJOR PROJECTS & SMART GOVERNMENT

39. 202000985 ORDINANCE (EMERGENCY) submitted by Paula Boggs Muething, Interim City

Manager, on 8/5/2020, **MODIFYING** the salary range schedule for the classification of Public Employees Assistance Program Coordinator by amending existing Section 219 of Division 0, Chapter 307 of the Cincinnati Municipal Code, in order to establish a new salary range schedule for Public

Employees Assistance Program Coordinator.

Recommendation EMERGENCY

Sponsors: Major Projects & Smart Government

MRS. SUNDERMANN

Internal Audit - 5 members: 1 F / 4 M; 5 W

40. 202001527 REAPPOINTMENT, submitted by Councilmember Sundermann, WE MOVE

that City Council hereby reappoints Vale Croxton to the Internal Audit Committee for a two-year term ending on January 25, 2022. Mr. Croxton represents the Republican Party appointment per the requirements of Article II,

Section 15 of the Administrative Code. (Male/White)

Recommendation MAJOR PROJECTS & SMART GOVERNMENT COMMITTEE

Sponsors: Sundermann

SUPPLEMENTAL ITEMS

EDUCATION, INNOVATION & GROWTH COMMITTEE

41. 202000925

ORDINANCE, (B VERSION), Submitted by Councilmember Seelbach from Paula Boggs Muething, City Solicitor, MODIFYING Title VIII, "Business Regulations," of the Cincinnati Municipal Code by enacting new Chapter 802, "Regulation of Plastic and Paper Bags," to restrict the distribution of single use bags by food service establishments and restaurants in the City of Cincinnati in order to reduce waste, litter, and pollution; improve the appearance of the urbar environment; and preserve the natural environment; and AMENDING Title XV. "Code Compliance and Hearings," Section 1501-4, "Class A1 Civil Offenses," and Section 1501-7, "Class C Civil Offenses," to incorporate the regulation of single use bags into existing civil offense compliance and hearing processes.

Recommendation PASS

Sponsors: Seelbach

ANNOUNCEMENTS

NEW BUSINESS

Adjournment



Mayor John Cranley

Office of Mayor John Cranley

801 Plum Street, Suite 150 Cincinnati, Ohio 45202 Phone (513) 352-3250 Fax (513) 352-5201 Email: John.Cranley@cincinnati-oh.gov

September 2020

APPOINTMENT

I hereby appoint Jasmin Williams-Holston to the Animal Task Force for a term of two years. This appointment is submitted to City Council for its advice and consent pursuant to its Rules.

The Owley



Mayor John Cranley

Office of Mayor John Cranley

801 Plum Street, Suite 150 Cincinnati, Ohio 45202 Phone (513) 352-3250 Fax (513) 352-5201 Email: John.Cranley@cincinnati-oh.gov

September 2020

REAPPOINTMENT

I hereby reappoint Lauren DeGoricia to the Animal Task Force for a term of two years. This reappointment is submitted to City Council for its advice and consent pursuant to its Rules.

12

The Contin



Mayor John Cranley

202001504

Office of Mayor John Cranley

801 Plum Street, Suite 150 Cincinnati, Ohio 45202 Phone (513) 352-3250

Fax (513) 352-5201

Email: John.Cranley@cincinnati-oh.gov

September 2020

REAPPOINTMENT

I hereby reappoint Yvonne Gutapfel to Animal Task Force for a term of two years. This reappointment is submitted to City Council for its advice and consent pursuant to its Rules.

Ju Culy



Mayor John Cranley

202001505

Office of Mayor John Cranley

801 Plum Street, Suite 150 Cincinnati, Ohio 45202 Phone (513) 352-3250 Fax (513) 352-5201

Email: John.Cranley@cincinnati-oh.gov

September 2020

REAPPOINTMENT

I hereby reappoint Ann Hill to the Animal Task Force for a term of two years. This reappointment is submitted to City Council for its advice and consent pursuant to its Rules.

The Content



Mayor John Cranley

202001506

Office of Mayor John Cranley

801 Plum Street, Suite 150 Cincinnati, Ohio 45202 Phone (513) 352-3250

Fax (513) 352-5201 Email: John.Cranley@cincinnati-oh.gov

September 2020

REAPPOINTMENT

I hereby reappoint Karl Maritato to the Animal Task Force for a term of two years. This reappointment is submitted to City Council for its advice and consent pursuant to its Rules.

The Control



Mayor John Cranley

202001507

Office of Mayor John Cranley

801 Plum Street, Suite 150 Cincinnati, Ohio 45202 Phone (513) 352-3250

Fax (513) 352-5201 Email: John.Cranley@cincinnati-oh.gov

September 2020

REAPPOINTMENT

I hereby reappoint Ron Schultz to the Animal Task Force for a term of two years. This reappointment is submitted to City Council for its advice and consent pursuant to its Rules.

The Conley



Mayor John Cranley

202001508

Office of Mayor John Cranley

801 Plum Street, Suite 150 Cincinnati, Ohio 45202 Phone (513) 352-3250

Fax (513) 352-5201 Email: John.Cranley@cincinnati-oh.gov

September 2020

REAPPOINTMENT

I hereby reappoint Jim Tomaszewski to the Animal Task Force for a term of two years. This reappointment is submitted to City Council for its advice and consent pursuant to its Rules.

The Conley

Anne DeLyons is a native Cincinnatian whose family instilled in her a deep commitment to the betterment of the community through service to non-profit organizations. So much so that in her prior professional life she worked as an employee and consultant for several non-profit agencies as both a fundraiser and later a database manager. These organizations include Freestore/Foodbank, Cancer Family Care, ArtsWave (formerly Fine Arts Fund) and the University of San Diego. Since 2013 she's been dedicated to community service through volunteer work. She currently serves on the Board of Advocates of the Ohio Innocence Project and has chaired several of their major events including their 10th Anniversary Gala. She's also served on several committees for the Greater Cincinnati Foundation most notably in the role of Chair of their Animal Welfare Grant Review Committee. Anne and her husband Ron have two children (ages 13 and 14) and 3 dogs.



Mayor John Cranley

202001510

Office of Mayor John Cranley

801 Plum Street, Suite 150 Cincinnati, Ohio 45202 Phone (513) 352-3250

Fax (513) 352-5201 Email: John.Cranley@cincinnati-oh.gov

September 2020

REAPPOINTMENT

I hereby reappoint Anne DeLyons to the Animal Task Force for a term of two years. This reappointment is submitted to City Council for its advice and consent pursuant to its Rules.



Mayor John Cranley

202001511

Office of Mayor John Cranley

801 Plum Street, Suite 150 Cincinnati, Ohio 45202 Phone (513) 352-3250 Fax (513) 352-5201 Email: John.Cranley@cincinnati-oh.gov

September 2020

REAPPOINTMENT

I hereby reappoint Vickie Jackson to the Animal Task Force for a term of two years. This reappointment is submitted to City Council for its advice and consent pursuant to its Rules.

The Carley

Seeking a position with a growing company in the field of, Customer Service but not limited to healthcare and/or financial Services

WORK HISTORY

2005- Present Cincom Systems Inc. Marketing Team Lead/ Telemarketing Dept.

Manage marketing projects, facilitate communication between teams; Draft correspondence; Create presentations; and produce reports; Improve efficiency of team by standardizing and organizing procedures; Gather and verify all marketing procedures dealing with Company accounts. Admin. for all Sales teams, Coordinate meeting logistics/agendas; Prioritize work and maintain a sense of urgency when responding to requests; Respond to internal and external inquiries and requests in a professional manner; Type 55 wpm while maintaining strict accuracy; Excellent organization and business writing skills; Model best practices problem solving techniques.

1999-2003 **AVERY DENNISON GRAPHICS MEDIA DIVISION**

Lead Machine Operator /Customer Service

Responsible for setup; Quality control; Maintenance of bulk roll paper products; Train new employees; Accountable for all machine upkeep; MFG Pro Software proficiency. Manage staff; create presentations; Expedite report summaries; production procedures; Assist managers and planners on quality load of machine; Shipping; Receiving; order processing Operated Fork Lift and Cherry Picker

1998-1999 **HEALTHCARE FINANCIAL STAFFING**

Medical Biller

Gastroenterology billing; Data entry; Patient registration; Appointment scheduling; File insurance claims; Ensure accounts are processed in accordance to eligibility standards. Maintain a professional relationship with the patient and Governmental agencies to ensure cooperation and compliance

1989-1998 **HEALTH ALLIANCE (Jewish Hospital)**

Laboratory Support Tech. II (CSR)

Patient registration; Billing; Phlebotomy; Specimen handling and processing; DNA testing; Import/export laboratory functions; Transmit laboratory results to nursing homes, clinics, and doctor offices; Document patient information with extreme detail to accuracy; Train new employees.

EDUCATION

University Of Cincinnati 1978-1982

Bachelor of Sciences Major: Health Services Administration GPA: 3.0/4.0

New Horizons 2006 HTML 4.01-Levels 1 2 3 Excel Levels 1 2 3

Personal Interests

- Volunteer at various Orphanages in Cincinnati Area. Registered @ Hamilton County Public Health Emergency Response Disaster Preparedness
- Advocate for Life Center Donor Organization, Media distribution, Counselor (Donor Mom) www.lifepassiton.com



Mayor John Cranley

Office of Mayor John Cranley

801 Plum Street, Suite 150 Cincinnati, Ohio 45202 Phone (513) 352-3250 Fax (513) 352-5201

Email: John.Cranley@cincinnati-oh.gov

September 2020

APPOINTMENT

I hereby appoint Wanda Spivey to the Citizen Complaint Authority Board for a term of two years. This appointment is submitted to City Council for its advice and consent pursuant to its Rules.

WANDA WALL SPIVEY

Cincinnati, OH •

Career combines university teaching with entrepreneurial experience, and executive leadership roles in Brand Management, Small Business Consulting and Not for Profit Management. Significant community outreach experience, impacting Public Administration and Public Policy including partnering with state and local governments, religious organizations and nonprofit agencies. Successful entrepreneurial experience launching start up, including product design, supply chain management and digital marketing campaigns. Travel experience in Ghana, Sao Tome and Principe, Cuba, Jamaica, Great Britain and Western Europe.

Skills include: Cross functional project and team leadership, curriculum development, undergraduate and graduate student instruction, classroom management, student recruitment, interfacing with university administration, corporate and student groups. Excellent interpersonal, mentoring and communication skills. Highly motivated and committed to excellence in student learning.

EDUCATION

Ph.D. Public Policy, Georgia Institute of Technology

Atlanta, GA

Concentration: Economic Development

MBA Marketing and Entrepreneurial Management, The Wharton School, University of Pennsylvania Philadelphia, PA

B.S. Accounting, Florida A&M University Tallahassee, FL

ACADEMIA EXPERIENCE

Teaching Assistant

Georgia Institute of Technology

Courses: Ethics for Engineers, American Government

Graduate Research Assistant

Georgia Institute of Technology: Researched the role of social networks in public/private contract awards and evaluations Conducted analysis using "big data" from the Georgia Department of Transportation

Adjunct Instructor

Metropolitan State University, Minneapolis, MN

Course: Business Communications

Graduate Student Representative

Georgia Institute of Technology, School of Public Policy,-Represented graduate students in departmental meetings. Member Search Committee for Dean. Represented School of Public Policy on Institute Graduate Council

Coursework Includes: Entrepreneurship, Marketing, Quantitative Models, Local Economic Development, Research Design Advanced Economic Development, Regional Economic Development, Econometrics, Urban Planning, Macroeconomics and Microeconomics

Grants and Fellowships: Georgia Institute of Technology-Presidential Fellowship, The Wharton School-Chemical Bank Scholar

Awards and Honors: Graduate Student Representative, Georgia Institute of Technology Graduate Committee

RESEARCH EXPERIENCE

Interests: Entrepreneurship in the African American Community, Impact of Social Networks on Economic Outcomes, Social Network Analysis, Rural Economic Development

Experience: Georgia Department of Transportation, Georgia Tech- Economic Development Institute

Conference Presentations: Jones, Kingsley, Spivey and Weible (2007). Mapping Privatization: Relating Formal and Informal Networks among Professional Service Contractors. Paper presented at the Association for Public Policy Analysis and Management, Twenty-Ninth Annual Fall Research Conference, Washington, DC. Social Networking Savvy, 2007 New Orleans Leadership Conference - New Orleans, LA.

SELECTED KEY CAREER ACCOMPLISHMENTS

Academia

Served on selection committee for the Georgia Tech Dean of School of Public Policy
Taught large (150 students) and small (30 students) classes at a Very High Research Activity university
Formulated and implemented research on the Impact of Social Networks on Public Contract Awards
Mentored undergraduate students in their own research interests
Local interviewer for University of Pennsylvania applicants
Conducted research using "big data" from the Georgia Department of Transportation

Entrepreneurship

Assisted African American, Latino, Asian and Native American entrepreneurs in obtaining capital investments and contracting opportunities

- · Assisted minority entrepreneurs in writing comprehensive business plans
- Used marketing research to create marketing strategy and tactics for new product launch
- · Created the first line of western footwear designed especially for African American women
- Created successful partnership between startup and a major footwear manufacturer
- · Launched online business, which generated sales in the top 5% of sales on Shopify platform

Corporate

Managed multimillion dollar profit and loss statements

Led cross-functional business management and development teams

- Exercised excellent analytical, problem-solving and critical thinking skills as CPA
- Addressed issues and strategies revolving around long-term changes in the corporate culture as Marketing Representative to Procter & Gamble's Committee on the Multi-Cultural Workforce
- Represented Procter & Gamble, Deloitte and Pillsbury as a member of college recruitment teams
- Managed relationships with the NCAA, PGA, LPGA and other athletic organizations for National Car Rental

WORK EXPERIENCE

Ladies in Pink, LLC. d/b/a Boule Boots, Cincinnati, OH Founder and CEO

Georgia Institute of Technology, Atlanta, GA Graduate Teaching Assistant; American Government, Ethics for Engineers

Graduate Research Assistant

Metropolitan Economic Development Association, Minneapolis, MN Director, Minnesota Minority Business Development Center (Sponsored by US Department of Commerce)

National Car Rental, Minneapolis, MN Director of Sports Marketing

Metropolitan State University, Minneapolis, MN Adjunct Instructor, Business Communications

The Pillsbury Company, Minneapolis, MN Associate Marketing Manager

Procter & Gamble Company, Cincinnati, OH Assistant Brand Manager

Deloitte, Dallas, TX Staff Accountant - CPA3

TECHNICAL SKILLS

STATA, SPSS, EXCEL, IMPLAN

COMMUNITY SERVICE

- · Community Economic Advancement Initiatives, Cincinnati, OH
- · Ohio Justice and Policy Center, Board of Directors, Cincinnati, OH
- The Links, Incorporated
- · Alpha Kappa Alpha Sorority, Incorporated
- · Allen Temple AME Church, Cincinnati, OH



Mayor John Cranley

Office of Mayor John Cranley

801 Plum Street, Suite 150 Cincinnati, Ohio 45202 Phone (513) 352-3250 Fax (513) 352-5201 Email: John.Cranley@cincinnati-oh.gov

September 2020

APPOINTMENT

I hereby appoint Tracey Johnson to the Citizen Complaint Authority Board for a term of two years. This appointment is submitted to City Council for its advice and consent pursuant to its Rules.

EXPERIENCE

University of Cincinnati

Cincinnati, OH

Investigator September 2018 to present

Investigate complaints of discrimination, harassment and retaliation of faculty, staff and students. Monitor University compliance with its Affirmative Action Plan. Provide consultation and training to University Leadership and University Community on inclusive practices.

Cadence Counsel Group, Inc.

Cincinnati, OH

Project Attorney November 2017 September 2018

Assist in performance of discovery, document review and litigation preparation on pending litigation matters.

Ledbetter Parisi LLC

Associate Attorney January 2017-October 2017

Cincinnati, OH

Employee Benefits/ERISA Counsel. Represent multiemployer benefit plans, working on compliance, design and implementation with an emphasis on HIPAA and ACA. Draft plan documents, trust documents, summary plan descriptions and amendments. Represent multiemployer benefit plans in subrogation matters.

U. S. Department of Labor Employee Benefits Security Administration *Investigator* December 2006-December 2016

Ft.Wright, KY

Conduct investigations of private sector companies' pension, health and welfare plans to determine compliance with ERISA laws and regulations in Ohio, Kentucky, Michigan and Southern Indiana. Interview plan officials and prepare reports identifying violations and negotiate compliance. Assist in the preparation of evidence for presentation in civil enforcement litigation and criminal prosecution.

Lerner, Sampson & Rothfuss, LPA Associate Attorney November 2000-February 2006 Cincinnati, OH

Exclusively represented national financial institutions and mortgage lenders with residential real estate in Chapter 7 and Chapter 13 bankruptcy cases. Drafted and litigated various motions in Federal Bankruptcy Court and participated in various negotiation settlements on contested matters.

Tracey M. Johnson Resume Page 2

City of Cincinnati Solicitor's Office Assistant City Prosecutor February 1998- November 2000 Cincinnati, OH

Prosecuted criminal misdemeanor cases in all phases including appeals. Served as lead counsel in over 100 bench and jury trials. Served on the civil defense team representing various City departments in litigation and negotiating settlements on citizen claims.

Hamilton County Public Defender

Cincinnati, OH

Trial Counsel, Juvenile Division November 1997-February 1998

Served as trial counsel in all phases of juvenile felony and misdemeanor delinquency cases including investigation, discovery, motion and trial practice.

Volunteer Experience

ProKids Attorney 2015-2016 Cincinnati, OH

EDUCATION

University of Cincinnati College of Law

1994-1997

J.D., 1997

Admitted to: Ohio Bar 1997 ♦ Northern District of Ohio 2000 ♦ Southern District of Ohio 2001

University of Cincinnati B.S. Criminal Justice, 1992, Cum Laude 1988-1992

Professional References provided upon request



Mayor John Cranley

Office of Mayor John Cranley

801 Plum Street, Suite 150 Cincinnati, Ohio 45202 Phone (513) 352-3250 Fax (513) 352-5201 Email: John.Cranley@cincinnati-oh.gov

September 2020

APPOINTMENT

I hereby appoint Erica Harrington to the Cincinnati Retirement System Board of Trustees for a term of four years. This appointment is submitted to City Council for its advice and consent pursuant to its Rules.

The Contract

Qualifications Summary

A results oriented professional with 18 years of experience in the managed care industry with a comprehensive focus on compliance, benefit administration, process improvement initiatives and relationship management. Proven ability to integrate business strategies, processes, and technology systems to improve efficiency and increase overall profitability. Successful in supporting and managing operations, products, and programs by applying global industry knowledge, detailed business and technology understanding, as well as customer focus to meet desired outcomes. A visionary leader with a successful history of developing and implementing successful high-level projects and programs. Positive attitude, desire for quality, leadership and motivational skills to serve as an example to others.

Core Competencies

- Benefit Administration
- Plan Design Experience
- Medicare Part A, B & D
- Regulatory/Compliance
- Revenue Cycle Knowledge
- Project/Program Management
- Agile Methodology
- PBM Experience
- Process Improvement

Professional Experience

Sr. Implementation Business Analyst | AssureCare - Cincinnati, OH - February 2019 - Present

- Leads program and go-live service activities by analyzing all aspects of the client relationship, which includes but
 is not limited to conducting investigations while providing best in class service to meet the varied needs of each
 stake holder. Develop, implement and standardize organizational processes, x across multiple divisions within
 the organization.
- Using agile methodology to track and monitor ongoing key performance indicators for Business operations.
- Provides regular data and industry interpretation to both senior & entry level management staff.
- Ensures the organization maintains compliance with Local/State and Federal regulations.
- Develop and manage project timelines and activities by utilizing Agile Methodology.

<u>Client Account Executive II, State of Georgia | June 2016 to November 2018 | Automatic Data Processing (ADP) | Alpharetta, GA</u>

- Effectively supervised the performance of 15 service consultants, 2 business analysts and a QA analyst that help support the State of Georgia account which consists of 430,000 members
- Oversee all day to day activities of the State of Georgia \$10 Million-dollar account portfolio.
- Review and interpret Summary Plan Descriptions, organize document filing requirements, and administer other client-related compliance and regulation policies.
- Partner with internal and external stakeholders creating a "one client team"
- Provide continual communication, including key management reports and analyses to support company's effectiveness and efficiency.
- Ensure delivery of optimal service, client satisfaction, by collaborating with both Service and Operations and received exceptional employee performance review in customer satisfaction each year.

Business Change Manager, Portfolio Execution | August 2014 to June 2016 | Anthem Inc. | Alpharetta, GA

- Responsible for managing the project portfolio of Medicare and Medicaid business
- Manages vendor relationships, including vendor selection, contract and rate negotiation, issue resolution, developing and reviewing statements of work, representation on vendor business and Executive committees, speaking engagements, etc.
- Responsible for managing the budget for State Mandated initiatives.
- Provide training on new Enterprise Provider data system as well as high level presentation regarding the functionality of internal systems.

Sr. Account Manager, September 2013 to August 2014 | Athena health, Inc. | Alpharetta, GA (Contract)

- Provided direct account management services to Athena clients in accordance with the applicable segmented service models.
- Maintained relationships with key client contacts that foster an environment to drive client performance and minimize attrition risk (e.g., Practice Manager or Practice Director).
- Partnered with the Sales and Implementation teams to negotiate terms for new and renewing clients.
- Maintained statistical data on clients to track performance and goal achievement.
- Identified the needs and recommended best practices to improve new or existing process, methodologies and practices through observation and research.
- Ensured sites were up to date with applicable federal mandates such as ICD-10, HL7 and meaningful use.
- Assisted in the system implementation for new clients ranging from testing to helping adjust system logic.

EPIC Sr. Benefit Analyst, September 2012 to September 2013 | Kaiser Permanente | Atlanta, GA(Contract)

- Translated business requirements to technical staff to ensure requirements are captured for benefit designs.
- Collaborated with contracts team to develop, format and produce benefit templates.
- Provided training for system updates and releases as well as any other job related trainings relevant to benefits and system design.
- Provided support for activities regarding the requirements for the 2014 exchange plans.

Sr. Compliance Analyst, Corporate Compliance | June 2009 - June 2010 | Saint Joseph Hospital | Atlanta, GA (Contract)

- Performed audits for regional business units using self-designed audit tools to assess compliance status, perform gap analyses, or assess readiness for internal and external audits.
- Provided training for new and existing employees on the company's ethic and compliance policies and procedures.
- Ensured full implementation of and compliance with all applicable new and revised state and federal legislation (i.e. HITECH, HIPAA, CMS,DOI)
- Performed audits for regional business units using self-designed audit tools to assess compliance status, perform gap analyses, or assess readiness for internal and external audits.
- Worked closely with business units to oversee and, in some instances perform all aspects of preparation for and resolution of internal or external compliance audits, including pre-audit data collection, site visit preparation and corrective action plans.

<u>Several positions (November 2006 – June 2009) | Anthem Blue Cross Blue Shield | Mason, Ohio Manager of Grievance & Appeals, Sr. Business Analyst and Sr. Pharmacy Services Coordinator</u>

- Provided oversight for 17 Grievance & Appeals non-exempt associates.
- Created and established departmental policies and procedures.
- Evaluated employees' performance by providing oral feedback and written performance evaluations, as well as disciplinary action when necessary.
- Prepared and communicated information to appropriate parties regarding Medicare Advantage, Medicare Part
 D and other Medicare changes and governmental mandated disclosures.
- Managed annual operating budget.

Education

Bachelors, Business Administration, May 2009 | Tiffin University | Tiffin, Ohio

Master of Business Administration w/concentration in Healthcare Administration, August 2014 | Tiffin University |

Tiffin, Ohio

Committee Chair of Community Service Projects, Sigma Gamma Rho Sorority Incorporated

Member of Sigma Gamma Rho Sorority Incorporated



Mayor John Cranley

Office of Mayor John Cranley

801 Plum Street, Suite 150 Cincinnati, Ohio 45202 Phone (513) 352-3250 Fax (513) 352-5201 Email: John.Cranley@cincinnati-oh.gov

September 2020

APPOINTMENT

I hereby appoint Jasmin Williams-Holston to the Cincinnati Retirement System Board of Trustees for a term of four years. This appointment is submitted to City Council for its advice and consent pursuant to its Rules.

Mayor John Cranley

Jasmine Williams Holston

Objective

To help bring change and equity to my community through various means such as volunteering and being an active citizen who uses my knowledge, work ethic and most importantly my voice to serve my community by serving on a board.

Experience

November 2009-Present Ohio Education Association

Labor Relations Consultant

- Plans, assists and serves as a consultant to the local Association in the collective bargaining process
- Assists in the development and dissemination of general communications and if assigned serves as a public spokesperson
- Assists local associations in developing effective internal and external public relations programs
- Collectively bargained contracts using different models for local school districts
- Successfully recruited members through various presentation methods
- Created and facilitated professional development sessions on numerous topics for members
- Established positive relationships with active members, potential members, elected leaders, school district personnel, and other community stakeholders)
- Wrote and filed grievances on behalf of members
- Represented members in grievance arbitrations
- Solid experience working with urban and rural locals
- Trained negotiations teams for collective bargaining
- Explored alternative dispute resolutions (Grievances, Mediation, Arbitration)
- Trained in member advocacy and representation
- Implemented principles of organizing (Members, Organization, Events)
- Experience in Organizational Development
- Experience in writing newsletters and press releases on behalf of local Associations

1998-2009

MEA/TEA/NEA

Memphis. TN

Governance Association Work

- Association Representative 10 years
- Elected to State RA (5 years), National RA (2 years)
- Elected to various local and state committees
- Former member of contract negotiations team

1997-2011

Memphis City Schools

Memphis, TN

Business Education Teacher

- Courses taught (Accounting, Business Principles, Keyboarding)
- Vocational Department Chair (2004-2009)
- Future Teachers of America Club Sponsor (2008-2009)
- Fundraising Chair (2005-2009)
- Successfully crafted lessons for students with various learning styles
- Wrote and awarded personal classroom and school grants

Education

2008-2010

Arkansas State University

Jonesboro, AR

- All Doctorate coursework complete
- All but dissertation completed

2000

University of TN at Martin

Martin, TN

- M.A., Secondary Education
- Basic Business and Accounting licensure

1996

University of TN at Martin

Martin, TN

- B.A., Business Administration
- Minor in Communications

Strengths

Computer savvy, detailed, committed/passionate, good listener, problem-solver, exceptional oral and written skills, multi-tasker, ethical, risk-taker, flexible and adaptable.

I am interested in working and serving on any of the Mayor appointed Boards with current openings. My request for consideration in order of preferences are:

- 1. Citizen's Complaint Authority Board
- 2. Human Services Advisory Committee
- 3. Elections Committee
- 4. Animal Task Force
- 5. Economic Inclusion Advisory Board
- 6. Internal Audit Committee
- 7. Cincinnati Retirement System Board

CONSTANCE A. HILL

PROFESSIONAL PROFILE

Skilled legal professional experienced in drafting, reviewing and negotiating various contract documents, with written and verbal communication skills to counsel effectively both independently, or in a diverse team environment.

AREAS OF EXPERTISE

- Negotiating and drafting contracts
- Contract Compliance
- Risk Management
- Support to Human Resource Department
- Communication
- Litigation management

PROFESSIONAL EXPERIENCE

D.E. FOXX & ASSOCIATES, INC

General Counsel and Director of Human Resources

- Negotiated, reviewed and drafted commercial contracts, vendor agreements, responses to RFP's and construction contracts.
- Successfully negotiated contracts with Fortune 500 companies for services provided nationally.
- Managed contract administration of contracts in various states to insure compliance.
- Coordinated cross team collaboration in risk management and contract administration.
- Managed compliance requirements for corporation and subsidiaries.
- Advised executive team on corporate transactions, employment issues and risk management.
- Provided strategies to prevent and manage employee claims.
- Managed insurance procurement.
- Managed development of policies and processes and their successful implementation to promote standardization in all locations.
- Drafted severance agreements for employee separations.
- Implemented risk strategies through installation of boards and audit plans.
- Managed outside litigation in employment law cases resulting in legal cost containment.

UAW FORD LEGAL SERVICES PLAN

Managing Attorney

- Negotiated and drafted real estate contracts and all closing documents in new home construction projects.
- Initiated litigation in real estate cases involving transactional as well as title disputes.
- Drafted, reviewed and negotiated commercial leases.
- Managed team of 10+ attorneys and support staff.

EDUCATION

University of Cincinnati College of Law

Juris Doctorate

Howard University

Bachelor of Arts- Economics

LICENSE

Supreme Court of Ohio

PROFESSIONAL ORGANIZATIONS

Association of Corporate Counsel
Black Lawyers Association of Cincinnati



Mayor John Cranley

Office of Mayor John Cranley

801 Plum Street, Suite 150 Cincinnati, Ohio 45202 Phone (513) 352-3250 Fax (513) 352-5201 Email: John.Cranley@cincinnati-oh.gov

September 2020

APPOINTMENT

I hereby appoint Constance Hill to the Cincinnati Elections Commission for a term of four years. This appointment is submitted to City Council for its advice and consent pursuant to its Rules.

The Carly



Mayor John Cranley

Office of Mayor John Cranley

801 Plum Street, Suite 150 Cincinnati, Ohio 45202 Phone (513) 352-3250

Fax (513) 352-5201 Email: John.Cranley@cincinnati-oh.gov

September 2020

APPOINTMENT

I hereby appoint Melissa Walton-Jones to the Internal Audit Committee for a term of two years. This appointment is submitted to City Council for its advice and consent pursuant to its Rules.

Or voim crainey (



Mayor John Cranley

Office of Mayor John Cranley

801 Plum Street, Suite 150 Cincinnati, Ohio 45202 Phone (513) 352-3250 Fax (513) 352-5201 Email: John.Cranley@cincinnati-oh.gov

September 2020

APPOINTMENT

I hereby appoint Latisha Douglas-Glynn to the Internal Audit Committee for a term of two years. This appointment is submitted to City Council for its advice and consent pursuant to its Rules.

LATISHA DOUGLAS-GLYNN

SUMMARY

Versatile and results-focused professional with over 15 years of combined Compliance Auditing and Human Resources experience. Strategic and self-motivated individual with proven capabilities in driving results by identifying processes to meet both internal and external customer expectations.

Risk Management	Policies/Procedures	Fraud investigations
Regulatory Compliance	Quality Assurance	Vendor Relations
Process Improvement	Performance Monitoring	Performance Improvement

EDUCATION

MBA, Human Resources Management - University of Phoenix, Cincinnati, OH Bachelor of Science, Criminal Justice - University of Cincinnati, Cincinnati, OH

HIGHLIGHTS OF QUALIFICATIONS

- Knowledgeable in identifying parameters of a complex situation (internal and external), assess deficiencies, make recommendations, and implemented solutions to meet company performance goals
- Ability to define and execute policies, guidelines, and processes that supports and compliments overall regulatory compliance strategies
- Experience in providing direct job search training, employment services, and case management to people with employment barriers through Ohio Job & Family Services
- Demonstrated experience in providing administrative direction and office operational strategies critical to organizational success
- Performance Monitoring evaluating agency performance based on metrics in order to recommend ways to improve program over short term
- Policies & Procedures created employee handbook at Under the Sea, helped created protocol for current role
- Experience in educating Providers-healthcare agencies, on the rules govern by Ohio Dept. Medicaid as well as conducted monthly trainings for Independent providers explaining the rules of the OHIO Home Care program
- Coordinated and managed the "full life cycle" of recruitment needs including job descriptions creation, candidates pre-screening, coordinating interviews, employment verifications, background checks, drug screenings, recording of certifications and license, negotiating offers, onboarding processes and staying connected to all new hires through their first month on the job
- Conducted exit interviews and employment practice risk audits to identify vulnerabilities and improve HR practices
- Strong workflow coordination experience. Responsible for coordinating QA processes, interviewing staff and conducting surveys
- Expert Project Management and process improvement experience. Developed protocols for the division I work in
- Strategic Planning & Implementation- created and implemented QA process from paper based to online
- Provided advice on issues filed in the grievance procedure, attended hearings, and drafted grievance answers
- Held disciplinary investigations and hearings and advised management on action to be taken including decisions on suspension and pending discharge
- Life License with Ohio Department of Insurance-Operate my own business in financial services.

PROFESSIONAL EXPERIENCE

Registered Representative), Primerica Financial Services - Cincinnati, OH - August 2019 to Present

- Build and maintain a client base and keep clients informed about products and services for, but not limited to life insurance, mutual funds, retirement plans and annuities
- Provide knowledgeable financial guidance to clients to ensure that their retirement is customized to their financial needs.

<u>HealthCare Compliance Investigator</u>), Public Consulting Group - Cincinnati, OH •January 2020 to Present

- Review potential immediate jeopardy/substandard quality of case situations in nursing and rehabilitation facilities and home healthcare agencies.
- Examine, analyze and interpret medical, business, personal and public records and documents to determine facts and verify authenticity
- Investigate complaints by locating and interviewing licensees, witnesses and other health care
- Prepare timely, accurate and complete reports documenting all areas of investigative activity and maintain compliance with administrative directives and guidelines.
- Prepare and serve subpoenas and orders to ensure the appearance of licensees before the Board and to
 acquire documents and other relevant information in support of the litigation and investigation of cases.

<u>Senior Provider Compliance Reviewer/Auditor</u>), *Public Consulting Group - Cincinnati, OH*•September 2013 to January 2020

- Perform complex reviews of providers who receive federal financial resources through Home and Community-Based Services (HCBS) Medicaid waivers.
- Execute compliance reviews and investigations as determined by the work plan Monitor fiduciary contracts of State of Ohio Home and Community-Based Services and Independent Providers, Home Health Care Agencies, Home Delivered Meals Services, Home Modification Services, Adult Day Health Centers, Supplemental Adaptive Devices, other Managed Care Groups.
- Prepare and conduct exit interviews to review findings and make recommendations.
- Execute compliance reviews and investigations (fraud, waste, abuse) as determined by the work plan.
- Collect data and documentation from provider sites to support compliance findings and summarize onsite visit compliance findings for Ohio Medicaid.
- Prepare and review written reports of analyses and findings resulting from monitoring and auditing
 activities, including recommendations for corrective action, process changes and policy revision as
 appropriate.

Interim Quality Assurance Supervisor), Public Consulting Group - Cincinnati, OH • 2018 to 2019

- Monitor individual team member performance and provide coaching, including soft skills, technical training, assisting employees improve performance.
- Analyze program data and reports, identify performance trends.
- Implement and maintain the Quality Documentation System that meets requirements and corporate policy and standards.
- Responsible to maintain relations with Providers in quality related activities, including source inspection, audits and process surveys.

Quality & Compliance Reviewer, Community Action Agency - Cincinnati, OH - 2009 to 2013

- Performed compliance audits within local, state and federal regulations to identify educational opportunities and areas of potential risk for Hamilton County.
- Conducted fiscal audits for over 20 programs including budgets, compensation, and human resources to ensure compliance with current policy and procedures.
- Prepared and presented audit reports to management and recommended corrective action plans.
- Reviewed and evaluated personnel files of staff in the Head Start Program.
- Provided outcomes to departments regarding audit findings, reimbursement impact, identified compliance issues and risk mitigation.

VOLUNTEER EXPERIENCE

VP of Administration- Board Member of NAAAHR National Association of African Americans in Human Resources-OHKYIND May 2019 - Present

The National Association of African Americans in Human Resources (NAAAHR), is an inspirational and unique career development and networking powerhouse for Human Resources practitioners and those who are aligned with our goals to provide: Networking, Career Opportunities, Educational and Professional Development, Mentorship and Coaching and Tools, Tips and Resources. These opportunities will enhance the careers of our members and position them to be key contributors of the strategic direction of their organizations



Mayor John Cranley

202001520

Office of Mayor John Cranley

801 Plum Street, Suite 150 Cincinnati, Ohio 45202 Phone (513) 352-3250 Fax (513) 352-5201

Email: John.Cranley@cincinnati-oh.gov

September 2020

APPOINTMENT

I hereby appoint Maurice Stewart to the Human Services Advisory Committee for a term of three years. This appointment is submitted to City Council for its advice and consent pursuant to its Rules.

Mayor John Cranley



Mayor John Cranley

202001518

Office of Mayor John Cranley

801 Plum Street, Suite 150 Cincinnati, Ohio 45202 Phone (513) 352-3250 Fax (513) 352-5201

Email: John.Cranley@cincinnati-oh.gov

September 2020

APPOINTMENT

I hereby appoint Leslie Rich to the Human Services Advisory Committee for a term of three years. This appointment is submitted to City Council for its advice and consent pursuant to its Rules.



Mayor John Cranley

202001515

Office of Mayor John Cranley

801 Plum Street, Suite 150 Cincinnati, Ohio 45202 Phone (513) 352-3250 Fax (513) 352-5201

Email: John.Cranley@cincinnati-oh.gov

September 2020

APPOINTMENT

I hereby appoint Lauren LaCerda Merten to the Human Services Advisory Committee for a term of three years. This appointment is submitted to City Council for its advice and consent pursuant to its Rules.

Lauren LaCerda Merten

Strategic marketing, sales and business development professional with substantial experience in the professional services, nonprofit and pharmaceutical/medical device industries.

Additional expertise includes branding, strategic planning/implementation, fundraising and pursuit management.

PROFESSIONAL EXPERIENCE

SOCIAL VENTURE PARTNERS CINCINNATI

Cincinnati, OH October 2015 to Present

Executive Director

- Increased number of engaged philanthropic partners by more than 50% in less than one year including corporate partner program
- Facilitated Investment Committee application and evaluation process to Identify appropriate nonprofits for investment
- Managed Fast Pitch event and doubled number of attendees and tripled number of sponsors over two-year period
- Served as liaison to Social Venture Partners International an organization with over 40 affiliates and 3,500 partners worldwide
- Represented Social Venture Partners on Mayor Cranley's Give One for Cincy volunteerism initiative
- Expanded social media presence on all major platforms and solidified consistent messaging
- · Led Board committee efforts in attraction, retention and engagement of partners as well as Strategy, Marketing and Finance

PATINA SOLUTIONS Cincinnati, OH Managing Director 2013 to 2015

- Opened Cincinnati office and increased revenue from \$0 to \$100,000 per month in <1 year
- Closed first deal within days of starting employment creating revenue stream earlier than any other newly opened office
- Sold company's largest single project resulting in 12-18 month international engagement with total revenue of > \$1.5 Million
- Introduced company to >200 senior executives; qualified as approved vendor for several of region's largest companies in <1 year
- · Developed pilot Extended Service Program for client retirees to return on a contracted basis through Patina Solutions
- Managed large, international projects and placements in India, Poland, Saudi Arabia and Southeast Asia

PRICEWATERHOUSECOOPERS LLP Client Driver

Cincinnati, OH 2010 to 2012

- Served as account manager for 10 Ohio-based retail and consumer priority, non-audit clients including Fortune 1000 companies
- Drove account management activities for client portfolio representing over \$35 million in firm revenue
- · Charged with understanding client strategies, buying habits, executives and competitors and conveying knowledge to teams
- Managed proposal process and development including creation of value propositions and executive summaries
- Coached non-sales professionals in relationship development and in preparation for client sales meetings
- identified economic buyers and developed relationship plans for assigned accounts and drove connections with firm alumni
- · Analyzed community involvement in the OH, KY and IN markets to evaluate presence and recommend strategic board placements
- Planned successful CFO forum in conjunction with a PGA golf tournament with 25 CFOs in attendance and celebrity golf speaker
- Created and contributed to marketing materials on a variety of different firm services for a range of business purposes
- Utilized social media for client research as well as for intelligence gathering on individual economic buyers and relationships

THOMPSON HINE LLP Practice Administrator- Market Intelligence, Practice Services, Business Development Cincinnati, OH 2004-2010

- Reviewed market social media efforts and capabilities to make recommendations on firm policy and strategy
- Analyzed ten cities to evaluate target markets for strategic growth opportunities and developed competitor profiles of approximately
 30 law firms to assess market and competitive position
- Analyzed market penetration based on representation of Fortune 1000, Forbes 2000 and Top 100 Public and Private companies in Ohio to garner knowledge and identify targeting opportunities
- · Performed strategic review of firm's eight offices for knowledge enhancement and to support strategic planning initiatives
- · Evaluated firm rate structure to determine market tolerance for increases and to address individual client concern
- Examined firm's statutory agent corporation and recommended discontinuation of this service due to liability concerns outweighing historic business generation; Developed and executed plan to resign as agent for more than 1,500 representations
- Served as business manager for seven practice groups including the Corporate group of more than 70 lawyers
- Developed and Implemented strategic business plans, vision statements and associated metrics for supported practice groups
- Created comprehensive pricing model for Investment Management team to estimate fees when bidding on work
- Evaluated capacity by office and practice group to assess hiring needs and direct recruiting efforts
- · Facilitated partner retreats focused on current market positioning, opportunity identification and strategy development
- Assessed business/competitive intelligence products and made recommendations to firm management
- · Led lateral integration planning efforts for at least ten lateral partners within assigned practice groups
- · Profiled client base firm wide and by practice area to identify trends and guide both cross-selling and new client targeting
- Developed Thompson Hine Firm Profile marketing piece for use in lateral recruiting and merger discussions
- Created ROI tracking mechanisms for marketing activities to evaluate cost versus benefit

CAP GEMINI ERNST & YOUNG CONSULTING (FKA Ernst & Young Management Consulting) **Business Development Supervisor**

Cincinnati, OH 1999-2001

Accelerate Center Sales and Marketing

- Developed and executed marketing plan and branding for newly formed Sales Support division within CGEY
- Refined process for developing new and existing CGEY Business Partnerships
- Evaluated current Business Partnerships through sector/service line mapping, profitability reporting and market analysis

Customer Relationship Management Service Line Marketing

- Weekly tracking, analysis and reporting of CGEY CRM marketing campaigns to CRM leadership
- Developed content and branding for series of sales/marketing brochures for all CGEY CRM solutions and alliances
- Designed external CGEY CRM solutions global and US websites and managed development team of seven
- Assisted in development of CRM Sales Force Optimization solution and CRM Executive Dashboard

CGEY Life Sciences Knowledge Management

- Developed Knowledge Management website for Life Sciences personnel to access and utilize both internal and external resources
- Managed team of five in all phases of development, deployment and maintenance
- Created electronic Knowledge Maps providing links to useful account and solution-specific research and information

Marketing Consulting to Pre-IPO Internet Start-Up Company (Ernst & Young Management Consulting)

- Developed and refined methods and process flows for buyer implementation to expedite training of 50 purchasing departments
- Collaborated with Materials Management Directors to train hospital purchasing staffs on client's eProcurement solution

NOVARTIS PHARMACEUTICALS CORPORATION Cardiovascular Sales Specialist

Miami, FL 1997

- Identified top prescribers in class of medications and developed sales call cycle to concentrate team efforts on these physicians;
- Evaluated national pharmaceutical sales training program with Director of Training and recommended improvements for future sales curriculum; Led to significant changes in Novartis sales force training
- Increased market share of primary product by 40% and secondary product by 20% within six months

BACKBONE MEDICAL, INCORPORATED Independent Sales and Clinical Representative

Vero Beach and Miami, FL 1990-1994

- Sold orthopedic implant systems for leading implant manufacturers to orthopedic and neuro surgeons
- Attended surgical procedures as implant and system specialist to ensure best possible implantation of devices
- Increased sales in Vero Beach territory from \$0 to \$300,000 within first year; Promoted to larger, more challenging Miaml territory after two years; Doubled sales in Miami territory to more than \$1 million within two years

EDUCATION

UNIVERSITY OF CHICAGO, BOOTH SCHOOL OF BUSINESS

Chicago, IL 1999

Master of Business Administration in Marketing, Strategic Management and Finance

- Selected Marketing Career Advisor, Dean's Student Admissions Committee, 1999 Follies Producer
- Marketing Group, Management Consulting Group, Corporate Management & Strategy Group
- Ten, Fifteen and Twenty year Reunion Committee; Co-Chair for Twenty Year Reunion

THE OHIO STATE UNIVERSITY

Columbus, OH

Bachelor of Arts in Psychology

Major GPA 3.9, Cum Laude Graduate, Dean's List

OTHER

- Give One for Cincy Mayor Cranley's 2018 volunteerism initiative, Steering Committee and Marketing/Incentive Committees
- Diverse by Design Regional Initiative of Agenda 360°/Cincinnati USA Regional Chamber, CONNECT Co-Chair 2014 2017
- Walnut Hills High School Association Board Member Chaired largest student fundraiser 2013, 2014 and 2015
- Greater Cincinnati Dance Alliance College Fair Committee, 2013 2018
- Cincinnati Ballet, Board of Trustees, Sustaining Trustee (Chair Academy Committee, Member Marketing Committee), Academy Parents Council, Academy Level Representative and Dancing With Our Sters Co-Chair 2010, 2011 and 2012
- American Red Cross, Cincinnati Chapter Biker's Ball Marketing Committee
- Junior League of Cincinnati, Program Development Committee Chair
- Former member of Legal Marketing Association and Society of Competitive Intelligence Professionals
- Mer10, LLC consulting projects (2000 Present) including:
 - General marketing, strategy and event support for US wealth management firm
 - Marketing and strategy development and support for blockchain technology start-up company
 - General marketing support for investment fund in the cryptocurrency market
 - Online reputation management assessment and strategy development/execution for collegiate honor society
 - Social media current assessment and expansion evaluation for online retailer
 - Market feasibility study of hyperbaric oxygen therapy business expansion for physician practice
 - Social media strategy development and execution for local coffee shop
 - Strategic marketing plan development for New Orleans event band
 - Detailed business development plan for franchised hair salon entering new market
 - Strategy evaluation and development for office and medical interior design and furniture wholesaler
 - Resume development and review for more than 50 job seekers

Lauren LaCerda Merten

Strategic marketing, sales and business development professional with substantial experience in the professional services, nonprofit and pharmaceutical/medical device industries.

Additional expertise includes branding, strategic planning/implementation, fundraising and pursuit management.

PROFESSIONAL EXPERIENCE

SOCIAL VENTURE PARTNERS CINCINNATI

Cincinnati, OH October 2015 to Present

Executive Director

- Increased number of engaged philanthropic partners by more than 50% in less than one year including corporate partner program
- Facilitated Investment Committee application and evaluation process to identify appropriate nonprofits for investment
- Managed Fast Pitch event and doubled number of attendees and tripled number of sponsors over two-year period
- Served as liaison to Social Venture Partners International an organization with over 40 affiliates and 3,500 partners worldwide
- Represented Social Venture Partners on Mayor Cranley's Give One for Cincy volunteerism initiative
- Expanded social media presence on all major platforms and solidified consistent messaging
- Led Board committee efforts in attraction, retention and engagement of partners as well as Strategy, Marketing and Finance

PATINA SOLUTIONS

Managing Director

2013 to 2015

- Opened Cincinnati office and increased revenue from \$0 to \$100,000 per month in <1 year
- Closed first deal within days of starting employment creating revenue stream earlier than any other newly opened office
- Sold company's largest single project resulting in 12-18 month international engagement with total revenue of > \$1.5 Million
- Introduced company to >200 senior executives; qualified as approved vendor for several of region's largest companies in <1 year
- Developed pilot Extended Service Program for client retirees to return on a contracted basis through Patina Solutions
- Managed large, international projects and placements in India, Poland, Saudi Arabia and Southeast Asia

PRICEWATERHOUSECOOPERS LLP Client Driver

Cincinnati, OH 2010 to 2012

- Served as account manager for 10 Ohio-based retail and consumer priority, non-audit clients including Fortune 1000 companies
- Drove account management activities for client portfolio representing over \$35 million in firm revenue
- Charged with understanding client strategies, buying habits, executives and competitors and conveying knowledge to teams
- Managed proposal process and development including creation of value propositions and executive summaries
- Coached non-sales professionals in relationship development and in preparation for client sales meetings
- Identified economic buyers and developed relationship plans for assigned accounts and drove connections with firm alumni
- Analyzed community involvement in the OH, KY and IN markets to evaluate presence and recommend strategic board placements
- Planned successful CFO forum in conjunction with a PGA golf tournament with 25 CFOs in attendance and celebrity golf speaker
- Created and contributed to marketing materials on a variety of different firm services for a range of business purposes
- Utilized social media for client research as well as for intelligence gathering on individual economic buyers and relationships

THOMPSON HINE LLP

Cincinnati, OH 2004-2010

Practice Administrator - Market Intelligence, Practice Services, Business Development

- Reviewed market social media efforts and capabilities to make recommendations on firm policy and strategy
- Analyzed ten cities to evaluate target markets for strategic growth opportunities and developed competitor profiles of approximately
 30 law firms to assess market and competitive position
- Analyzed market penetration based on representation of Fortune 1000, Forbes 2000 and Top 100 Public and Private companies in Ohio to garner knowledge and identify targeting opportunities
- Performed strategic review of firm's eight offices for knowledge enhancement and to support strategic planning initiatives
- Evaluated firm rate structure to determine market tolerance for increases and to address individual client concern
- Examined firm's statutory agent corporation and recommended discontinuation of this service due to liability concerns outweighing historic business generation; Developed and executed plan to resign as agent for more than 1,500 representations
- Served as business manager for seven practice groups including the Corporate group of more than 70 lawyers
- Developed and Implemented strategic business plans, vision statements and associated metrics for supported practice groups
- Created comprehensive pricing model for investment Management team to estimate fees when bidding on work
- Evaluated capacity by office and practice group to assess hiring needs and direct recruiting efforts
- · Facilitated partner retreats focused on current market positioning, opportunity Identification and strategy development
- Assessed business/competitive intelligence products and made recommendations to firm management
- Led lateral integration planning efforts for at least ten lateral partners within assigned practice groups
- Profiled client base firm wide and by practice area to identify trends and guide both cross-selling and new client targeting
- Developed Thompson Hine Firm Profile marketing piece for use in lateral recruiting and merger discussions
- Created ROI tracking mechanisms for marketing activities to evaluate cost versus benefit

CAP GEMINI ERNST & YOUNG CONSULTING (FKA Ernst & Young Management Consulting) Business Development Supervisor

Cincinnati, OH 1999-2001

Accelerate Center Sales and Marketing

- Developed and executed marketing plan and branding for newly-formed Sales Support division within CGEY
- · Refined process for developing new and existing CGEY Business Partnerships
- Evaluated current Business Partnerships through sector/service line mapping, profitability reporting and market analysis Customer Relationship Management Service Line Marketing
- Weekly tracking, analysis and reporting of CGEY CRM marketing campaigns to CRM leadership
- Developed content and branding for series of sales/marketing brochures for all CGEY CRM solutions and alliances
- Designed external CGEY CRM solutions global and US websites and managed development team of seven
- Assisted in development of CRM Sales Force Optimization solution and CRM Executive Dashboard

CGEY Life Sciences Knowledge Management

- Developed Knowledge Management website for Life Sciences personnel to access and utilize both internal and external resources
- Managed team of five in all phases of development, deployment and maintenance
- Created electronic Knowledge Maps providing links to useful account and solution-specific research and information

Marketing Consulting to Pre-IPO Internet Start-Up Company (Ernst & Young Management Consulting)

- Developed and refined methods and process flows for buyer implementation to expedite training of 50 purchasing departments
- Collaborated with Materials Management Directors to train hospital purchasing staffs on client's eProcurement solution

NOVARTIS PHARMACEUTICALS CORPORATION Cardiovascular Sales Specialist

Miami, FL 1997

- Identified top prescribers in class of medications and developed sales call cycle to concentrate team efforts on these physicians;
- Evaluated national pharmaceutical sales training program with Director of Training and recommended improvements for future sales curriculum; Led to significant changes in Novartis sales force training
- Increased market share of primary product by 40% and secondary product by 20% within six months

BACKBONE MEDICAL, INCORPORATED Independent Sales and Clinical Representative

Vero Beach and Miami, FL

1990-1994

- Sold orthopedic implant systems for leading implant manufacturers to orthopedic and neuro surgeons
- Attended surgical procedures as implant and system specialist to ensure best possible implantation of devices
- Increased sales in Vero Beach territory from \$0 to \$300,000 within first year; Promoted to larger, more challenging Miami territory after two years; Doubled sales in Miami territory to more than \$1 million within two years

EDUCATION

UNIVERSITY OF CHICAGO, BOOTH SCHOOL OF BUSINESS

Chicago, IL

1999

Master of Business Administration in Marketing, Strategic Management and Finance

- Selected Marketing Career Advisor, Dean's Student Admissions Committee, 1999 Follies Producer
- Marketing Group, Management Consulting Group, Corporate Management & Strategy Group
- Ten, Fifteen and Twenty year Reunion Committee; Co-Chair for Twenty Year Reunion

THE OHIO STATE UNIVERSITY

Columbus, OH

Bachelor of Arts in Psychology

Major GPA 3.9, Cum Laude Graduate, Dean's List

OTHER

- Give One for Cincy Mayor Cranley's 2018 volunteerism initiative, Steering Committee and Marketing/Incentive Committees
- Diverse by Design Regional Initiative of Agenda 360°/Cincinnati USA Regional Chamber, CONNECT Co-Chair 2014 2017
- Walnut Hills High School Association Board Member Chaired largest student fundraiser 2013, 2014 and 2015
- Greater Cincinnati Dance Alliance College Fair Committee, 2013 2018
- Cincinnati Ballet, Board of Trustees, Sustaining Trustee (Chair Academy Committee, Member Marketing Committee), Academy Parents Council, Academy Level Representative and Dancing With Our Stars Co-Chair 2010, 2011 and 2012
- American Red Cross, Cincinnati Chapter Biker's Ball Marketing Committee
- Junior League of Cincinnati, Program Development Committee Chair
- Former member of Legal Marketing Association and Society of Competitive Intelligence Professionals
- Mer10, LLC consulting projects (2000 Present) including:
 - o General marketing, strategy and event support for US wealth management firm
 - o Marketing and strategy development and support for blockchain technology start-up company
 - o General marketing support for investment fund in the cryptocurrency market
 - o Online reputation management assessment and strategy development/execution for collegiate honor society
 - o Social media current assessment and expansion evaluation for online retailer
 - o Market feasibility study of hyperbaric oxygen therapy business expansion for physician practice
 - o Social media strategy development and execution for local coffee shop
 - o Strategic marketing plan development for New Orleans event band
 - o Detailed business development plan for franchised hair salon entering new market
 - o Strategy evaluation and development for office and medical interior design and furniture wholesaler
 - Resume development and review for more than 50 job seekers



Mayor John Cranley

202001513

Office of Mayor John Cranley

801 Plum Street, Suite 150 Cincinnati, Ohio 45202 Phone (513) 352-3250 Fax (513) 352-5201 Email: John.Cranley@cincinnati-oh.gov

September 2020

APPOINTMENT

I hereby appoint La'Shaunda Ewing to the Human Services Advisory Committee for a term of three years. This appointment is submitted to City Council for its advice and consent pursuant to its Rules.

Mayor John Cranley

La'Shaunda N. Ewing

Summarv

Over 21 years of experience in Information Technology, Software Training and Project Management. Along with four (4) years of qualified teaching experience in higher and secondary education. Well versed in both Project Management and Business Intelligence (BI) reporting. Have led teams in large-scale global software deployments, which included both implementation and support phases.

I love an Ah Ha moment.... The moment when areas of unfamiliarity become familiar. Self-Discovery - The ability to train someone to grasp a new idea or concept or even new products gives me such a thrill. I have had the opportunity in every phase of my professional career to teach in some capacity such as a Corporate Trainer and Course Developer, Adjunct Instructor, Secondary educator, Software Deployment Manager and conference speaker. We train, we teach so that students, co-workers. and consumers can make their way forward in understanding and confidence.

My work allows me to be able to combine my experience in training with my love of computer programing and report development by establishing and maintain working relationships with my customers to ensure effective workflow and continuous improvement through requirements gathering, design, development, documentation, and delivery.

Technical & Business Skills

Applications/Software

Power BI

ServiceNow Cognos ReportNet

Cognos PowerPlay (Certified)

Cognos Framework Manager Microsoft Word

Printshop

Microsoft PowerPoint

Business Objects

Google Suite

Cognos Impromptu Web

Reports

Cognos Visualizer (Certified)

Cognos Report Studio Microsoft Excel

WordPerfect

Microsoft Outlook

Oracle Business Intelligence

Cognos Impromptu (Certified)

Cognos Access Manager Cognos Query Studio

Microsoft Access

dBase Lotus Notes

Operating Systems, Networking Technologies & Internet

UNIX iPlanet Microsoft and Office 365

Apache

Database, Data Warehouse & OLAP Technologies

Oracle

Microsoft SQL Server

Experience



K. Sr. Business Solutions Analyst

ADM

Nov 2016 - Present

Responsible for understanding business objectives to evaluate requirements, conduct functional design and gap analysis across data warehouse, reports, dashboards, and metrics. Works with BI Developers to analyze requirements and assess feasibility. Develop and conduct training for end users on developed reports and assist in providing change management to the organization. Mentoring junior-level Business Solutions Analysts and supervise activities of consultants.

Sr. Software Engineer, IT

Vantiv

Aug 2014 - Oct 2016

Responsible for defining and implementing business intelligence solutions for lines of business that align with Vantiv business objectives. Responsibilities include designing, developing, testing, documenting queries and reports along with creation and delivery of internal custom trainings in support of reporting tools. Establish and maintain working relationships with peers and internal customers to ensure effective workflow and continuous improvement. Produce, revise, review and maintain all necessary training materials, including but not limited to: Instructor Guides, Training Manuals, Reference Guides, and Functional Handouts. When required, prepare training plans for future Customer Services initiatives. Conduct training sessions. which can be one on one, hands on, or lecture style training sessions.

Math Instructor/Team Leader

Withrow University High School

Jul 2011 - Jul 2014

Actively instructed students to develop critical-thinking abilities by gaining an understanding of mathematic concepts in Algebra and Geometry, created lesson plans, assigned and corrected homework, managed students in the classroom, communicated with parents and helped students prepare for standardized testing and graduation

As Team Leader I enabled my peers to improve and ultimately increase their students' learning through collaboration and supportive examinations.

Math Instructor

Seton Catholic High School

Jul 2010 - Jun 2011

Actively instructed students to develop critical-thinking abilities by gaining an understanding of mathematic concepts in Algebra and Geometry, created lesson plans, assigned and corrected homework, managed students in the classroom, communicated with parents and helped students prepare for standardized testing and graduation exams.



Career Center Director/Adjunct, Cincinnati Campus

American National University

May 2009 - Jun 2010

The Career Center at National College has as its goals to prepare the graduate to find and keep meaningful, satisfying employment. Graduates are given the resources to become competent in resume writing, cover letter creation, interview preparation, uncovering job leads, and dressing for success. Through these competencies, National's Career Center strives to assist the graduate to become self-sufficient in the employment readiness market



Principal Consultant

Cognos/IBM

Jul 2000 - Apr 2009

Showed both confidence and competence with Cognos' Impromptu, PowerPlay, Visualizer, ReportNet, Report Studio, Query Studio and CMM software. Implemented successful Digital Cockpits at several clients. Work on Visualizer has been featured in "Best Practice" documents, as well as templates for other developers for future digital cockpits. DFAS digital cockpit competed against several other cockpits from areas of businesses and received recognition as the best in practice.

Completed several successful initiatives with ReportNet life cycle (Framework Manager Model deployment, Report and Query Studio reporting). As a senior BI technology consultant and mentor, had been extremely successful at implementing reporting solutions against complex data environments. Highly effective at identifying and integrating related technologies into the Cognos environment (e.g., report and object distribution via the web, i.e.). Her project

management skills and related industry experience has led her to provide successful implementations at various customers regardless of role she performs.



Application Development

NCR Corporation

Feb 1995 - Jul 2000 \

I had several titles while at NCR. Application Development Consultant, Software Deployment Consultant and Software Deployment Manager, Teradata Consultant.

I worked on the proof of concept for ETI Extract projects by installation, configuration and updates.

I led a team of 8 associates responsible for providing application deployment and support of the time, expenses, services and material tracking application (TimeKeeper). I responsible for providing application deployment activities to support the objectives of corporate and country Professional services business units. Deployed Timekeeper application support in all countries of the Americas region (Caribbean/Latin America, US and Canada). Also Tier II support for Europe, Pacific and Japan. Facilitated and presented international training sessions. One of many accomplishments was a successful deployment of a software package to 66 countries in 8 weeks during tenure at NCR. During this project, managed direct reports located within 3 global regions (US, France and Australia). For each package supported, received several awards for on-time delivery and support.

Additional Work Experience

- · Provided data/report requirements analysis to determine best reporting practices and appropriate tool selection and architecture recommendations
- Definition and creation of Framework Manager models used to facilitate ReportNet development Definition and creation of PowerPlay models used to facilitate OLAP data analysis
- Definition and creation of Visualizer models used to facilitate OLAP/Data Mining/Dashboard analysis
- Design and implementation of Impromptu catalogs in complex reporting environments
- Global Deployment of software
- **International Travel**
- Developed and delivered standard and customized training offerings
- Training, Report Development, Public speaking, Project Management and Customer Relations

Education



Mount St. Joseph University

MA, Education

2009 - 2010

18-month intensive master's Program in AYA. Pursuing 2 licensures in Computer Science and Mathematics. Graduated December 2010

The George Washington University

Master Certificate, Project Management 1996 - 2000

ESI International via George Washington University



Wilberforce University

BS, Computer Science, Minor Math

1990 - 1994

Internships/Co-Ops with the Army Corps of Engineers Pittsburgh, Cincinnati Gas and & Electric Company, and PNC Bank. Received Cincinnati Foundation Scholarship, 1990 - 1993; 1st Baptist Church of Kennedy Heights Scholarship, 1990; Walnut Hills High School Book Scholarship for Improvement, 1990

Walnut Hills High School

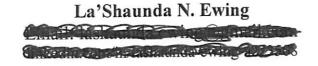
Diploma, Mathematics and chorale 1985 - 1990

Certifications & Awards

- Alternative Licensures (Ohio) Computer Science
- 2019-2020 Outstanding Alumnae Chapter of the Year Central Region of Sigma Gamma Rho Sorority, inc. (President of Epsilon Lambda Sigma Chapter)
- ADM IT Highlight December 2019
- 2019 Phenomenal Woman Award recipient from NKY New Beginning Ministries
- Vantiv Team Delivery Award
- BI Consultant Certification for Cognos
- 2007 Cognos MVP for the Performance Management Team
- Recipient of a 2008 Thank you Award Cognos, an IBM company
- 2~1997 NCR BSD Excellence Award Winner (individual and team awards)
- Numerous NCR Performance Awards
- Wilberforce University Outstanding Woman award

Organizations/Community Service

- Sigma Gamma Rho Sorority, Incorporated (1992 Present)
 - o Organization positions: President, Vice President, Chaplin, Philo Advisor, Community Service Chair, Central Region Music Directress, International Scholarship Committee Member
- First Baptist Church of Kennedy Heights (2014 Present)
 - o Organization positions: Trustee Board member, Sunday School Teacher
- Vantiv African American Network (Aug 2015 Nov 2017)
 - o Organization position: Charter Member, Steering Committee Member/Chair of Membership Subcommittee
- Vantiv Women's Business Network (VWBN)
- Kappa Delta Pi Honor Society member
- National Council of Teachers of Mathematics, Ohio Council of Teachers of Mathematics
- Black Data Processors Association (1995 Present)
- Midwest Black Family Reunion (2014 Present) Heritage Breakfast Chair
- Center of Excellence Tutor (2008 2015)
- Wilberforce University Computer Science/Engineering Advisory Board (1997 2001)
- National Society of Black Engineers (1990 1995)
- The Alliance of Black Telcommunicators of NCR (1995 2000)
- Creator of Tutor/Mentor Program at Dunbar High School, Dayton, OH (1998 2000)



867 Compton Road Cincinnati, OH 45231

513-225-8444 (Cell) 513-522-7494 (Home)

Summary

Over 21 years of experience in Information Technology, Software Training and Project Management. Along with four (4) years of qualified teaching experience in higher and secondary education. Well versed in both Project Management and Business Intelligence (BI) reporting. Have led teams in large-scale global software deployments, which included both implementation and support phases.

I love an Ah Ha moment.... The moment when areas of unfamiliarity become familiar. Self-Discovery - The ability to train someone to grasp a new idea or concept or even new products gives me such a thrill. I have had the opportunity in every phase of my professional career to teach in some capacity such as a Corporate Trainer and Course Developer, Adjunct Instructor, Secondary educator, Software Deployment Manager and conference speaker. We train, we teach so that students, co-workers, and consumers can make their way forward in understanding and confidence.

My work allows me to be able to combine my experience in training with my love of computer programing and report development by establishing and maintain working relationships with my customers to ensure effective workflow and continuous improvement through requirements gathering, design, development, documentation, and delivery.

Technical & Business Skills

Applications/Software

Power BI ServiceNow

Cognos ReportNet

Cognos PowerPlay (Certified) Cognos Framework Manager

Microsoft Word Printshop

Microsoft PowerPoint

Business Objects Google Suite

Cognos Impromptu Web

Reports

Cognos Visualizer (Certified)

Cognos Report Studio Microsoft Excel WordPerfect

Microsoft Outlook

Oracle Business Intelligence

Cognos Impromptu (Certified)

Cognos Access Manager Cognos Query Studio

Microsoft Access

dBase Lotus Notes

Operating Systems, Networking Technologies & Internet

UNIX *i*Planet Microsoft and Office 365

Apache

Database, Data Warehouse & OLAP Technologies

Oracle

Microsoft SQL Server

Experience



Am Sr. Business Solutions Analyst

ADM

Nov 2016 - Present

Responsible for understanding business objectives to evaluate requirements, conduct functional design and gap analysis across data warehouse, reports, dashboards, and metrics. Works with BI Developers to analyze requirements and assess feasibility. Develop and conduct training for end users on developed reports and assist in providing change management to the organization. Mentoring junior-level Business Solutions Analysts and supervise activities of consultants.

Sr. Software Engineer, IT

Vantiv

Aug 2014 - Oct 2016

Responsible for defining and implementing business intelligence solutions for lines of business that align with Vantiv business objectives. Responsibilities include designing, developing, testing, documenting queries and reports along with creation and delivery of internal custom trainings in support of reporting tools. Establish and maintain working relationships with peers and internal customers to ensure effective workflow and continuous improvement. Produce, revise, review and maintain all necessary training materials, including but not limited to: Instructor Guides. Training Manuals, Reference Guides, and Functional Handouts. When required, prepare training plans for future Customer Services initiatives. Conduct training sessions. which can be one on one, hands on, or lecture style training sessions.



Math Instructor/Team Leader

Withrow University High School

Jul 2011 - Jul 2014

Actively instructed students to develop critical-thinking abilities by gaining an understanding of mathematic concepts in Algebra and Geometry, created lesson plans, assigned and corrected homework, managed students in the classroom, communicated with parents and helped students prepare for standardized testing and graduation exams.

As Team Leader I enabled my peers to improve and ultimately increase their students' learning through collaboration and supportive examinations.

Math Instructor

Seton Catholic High School

Jul 2010 - Jun 2011

Actively instructed students to develop critical-thinking abilities by gaining an understanding of mathematic concepts in Algebra and Geometry, created lesson plans, assigned and corrected homework, managed students in the classroom, communicated with parents and helped students prepare for standardized testing and graduation exams.



Career Center Director/Adjunct, Cincinnati Campus

American National University

May 2009 - Jun 2010

The Career Center at National College has as its goals to prepare the graduate to find and keep meaningful, satisfying employment. Graduates are given the resources to become competent in resume writing, cover letter creation, interview preparation, uncovering job leads, and dressing for success. Through these competencies, National's Career Center strives to assist the graduate to become self-sufficient in the employment readiness market



Principal Consultant

Cognos/IBM

Jul 2000 - Apr 2009

Showed both confidence and competence with Cognos' Impromptu, PowerPlay, Visualizer, ReportNet, Report Studio, Query Studio and CMM software. Implemented successful Digital Cockpits at several clients. Work on Visualizer has been featured in "Best Practice" documents, as well as templates for other developers for future digital cockpits. DFAS digital cockpit competed against several other cockpits from areas of businesses and received recognition as the best in practice.

Completed several successful initiatives with ReportNet life cycle (Framework Manager Model deployment, Report and Query Studio reporting). As a senior BI technology consultant and mentor, had been extremely successful at implementing reporting solutions against complex data environments. Highly effective at identifying and integrating related technologies into the Cognos environment (e.g., report and object distribution via the web, i.e.). Her project

management skills and related industry experience has led her to provide successful implementations at various customers regardless of role she performs.



Application Development

NCR Corporation

Feb 1995 - Jul 2000 \

I had several titles while at NCR. Application Development Consultant, Software Deployment Consultant and Software Deployment Manager, Teradata Consultant.

I worked on the proof of concept for ETI Extract projects by installation, configuration and updates.

I led a team of 8 associates responsible for providing application deployment and support of the time, expenses, services and material tracking application (TimeKeeper). I responsible for providing application deployment activities to support the objectives of corporate and country Professional services business units. Deployed Timekeeper application support in all countries of the Americas region (Caribbean/Latin America, US and Canada). Also Tier II support for Europe, Pacific and Japan. Facilitated and presented international training sessions. One of many accomplishments was a successful deployment of a software package to 66 countries in 8 weeks during tenure at NCR. During this project. managed direct reports located within 3 global regions (US, France and Australia). For each package supported, received several awards for on-time delivery and support.

Additional Work Experience

- Provided data/report requirements analysis to determine best reporting practices and appropriate tool selection and architecture recommendations
- Definition and creation of Framework Manager models used to facilitate ReportNet development Definition and creation of PowerPlay models used to facilitate OLAP data analysis
- Definition and creation of Visualizer models used to facilitate OLAP/Data Mining/Dashboard analysis
- · Design and implementation of Impromptu catalogs in complex reporting environments
- · Global Deployment of software
- · International Travel
- · Developed and delivered standard and customized training offerings
- Training, Report Development, Public speaking, Project Management and Customer Relations

Education



Mount St. Joseph University

MA, Education

2009 - 2010

18-month intensive master's Program in AYA. Pursuing 2 licensures in Computer Science and Mathematics. Graduated December 2010

GW The George Washington University

Master Certificate, Project Management 1996 - 2000 ESI International via George Washington University



Wilberforce University

BS, Computer Science, Minor Math

Internships/Co-Ops with the Army Corps of Engineers Pittsburgh, Cincinnati Gas and & Electric Company, and PNC Bank. Received Cincinnati Foundation Scholarship, 1990 - 1993; 1st Baptist Church of Kennedy Heights Scholarship, 1990; Walnut Hills High School Book Scholarship for Improvement, 1990



Walnut Hills High School

Diploma, Mathematics and chorale 1985 - 1990

Certifications & Awards

- Alternative Licensures (Ohio) Computer Science
- 2019-2020 Outstanding Alumnae Chapter of the Year Central Region of Sigma Gamma Rho Sorority, inc. (President of Epsilon Lambda Sigma Chapter)
- ADM IT Highlight December 2019
- 2019 Phenomenal Woman Award recipient from NKY New Beginning Ministries
- Vantiv Team Delivery Award
- BI Consultant Certification for Cognos
- 2007 Cognos MVP for the Performance Management Team
- Recipient of a 2008 Thank you Award Cognos, an IBM company
- 2 ~ 1997 NCR BSD Excellence Award Winner (individual and team awards)
- Numerous NCR Performance Awards
- Wilberforce University Outstanding Woman award

Organizations/Community Service

- Sigma Gamma Rho Sorority, Incorporated (1992 Present)
 - Organization positions: President, Vice President, Chaplin, Philo Advisor, Community Service Chair, Central Region Music Directress, International Scholarship Committee Member
- First Baptist Church of Kennedy Heights (2014 Present)
 - Organization positions: Trustee Board member, Sunday School Teacher
- Vantiv African American Network (Aug 2015 Nov 2017)
 - o Organization position: Charter Member, Steering Committee Member/Chair of Membership Subcommittee
- Vantiv Women's Business Network (VWBN)
- Kappa Delta Pi Honor Society member
- National Council of Teachers of Mathematics, Ohio Council of Teachers of Mathematics
- Black Data Processors Association (1995 Present)
- Midwest Black Family Reunion (2014 Present) Heritage Breakfast Chair
- Center of Excellence Tutor (2008 2015)
- Wilberforce University Computer Science/Engineering Advisory Board (1997 2001)
- National Society of Black Engineers (1990 1995)
- The Alliance of Black Telcommunicators of NCR (1995 2000)
- Creator of Tutor/Mentor Program at Dunbar High School, Dayton, OH (1998 2000)



Mayor John Cranley

202001509

Office of Mayor John Cranley

801 Plum Street, Suite 150 Cincinnati, Ohio 45202 Phone (513) 352-3250 Fax (513) 352-5201 Email: John.Cranley@cincinnati-oh.gov

September 2020

APPOINTMENT

I hereby appoint Mia Sears to the Human Services Advisory Committee for a term of three years. This appointment is submitted to City Council for its advice and consent pursuant to its Rules.

Mayor John Cranley

Mia N. Sears, aPHR



Qualifications Summary

An accomplished leader with 19 years of professional work experience in the development of positive relationships through effective communication and solid negotiation skills. Customer focused with notable attention to detail.

Relevant Experience

Recruitment and Retention

- Serve as a member of the Human Resources Talent Acquisition team as a Corporate Recruiter for the largest headquarters-based department of a Fortune 500 company.
- Conduct sourcing, screening and interviews for several professional positions.
- Engage collegiate students as a company representative at local college fairs.
- Engage community members in an effort to source diverse talent.
- Utilize various technology platforms in screening, sourcing and interviewing applicants including Taleo, LinkedIn, Glassdoor, Zip Recruiter, Handshake, Peoplesoft, Skype, Teams, and Cisco Webex.
- Review personality assessments (SHL, Outmatch, DISC etc.) for job match of core competencies.
- Assisted in the development of a Process & Procedures manual to create uniformity in processes and facilitate in the training of new talent acquisition team members.
- Organized open house events to attract potential new Toastmasters members.
- Facilitated new member application process, scheduled interviews and conducted orientation for new members of community service organization.
- Developed new member packets and assigned mentors.
- Spearhead and manage initiatives to engage and retain chapter members.

Leadership, Coaching and Training

- Selected by management to serve as a Job Coach. Mentor and coach underwriter trainees to provide on the job training regarding coverage forms, work flow efficiency, negotiation skills, and pricing strategies.
- Elected leadership roles include Chapter President, 1VP, 2VP, New Member Chair and Treasurer.
- Served as primary contact and spokesperson for chapter of over 150 sorority members.
- Create agendas, presentations, and facilitate interviews for potential members.
- Served as primary sorority advisor to collegiate students at Miami University of Ohio. Educated students on policies and procedures to remain compliant.
- Served as the chapter's Risk Management Officer; conducted Risk Management training for all volunteers and completed background checks.
- Served as the chapter's Social Action and Programming Chair implementing the sorority's five public service initiatives by creating social and civic events that address the challenges of our communities.

Analytical Thinking

- Successfully manage up to a \$10M+ territory, receiving four (4) promotions.
- Research and analyze information to make informed business decisions.
- Perform decision making on behalf of the company in regards to premiums, deductibles, lines of coverages offered, cancellations and non-renewals.
- Demonstrate proper risk selection and pricing by utilizing various tools and underwriting resources including predictive modeling, classification tables, ISO information, MVRs, PAAS, Best's Underwriting Guide (BUG) and insured websites.

Mia N. Sears, aPHR

948 Venetian Terrace, Cincinnati, Oh 45224 Phone: 513-254-8173 • E-Mail: mia.nicole1@outlook.com



Qualifications Summary

An accomplished leader with 19 years of professional work experience in the development of positive relationships through effective communication and solid negotiation skills. Customer focused with notable attention to detail.

Relevant Experience

Recruitment and Retention

- Serve as a member of the Human Resources Talent Acquisition team as a Corporate Recruiter for the largest headquarters-based department of a Fortune 500 company.
- Conduct sourcing, screening and interviews for several professional positions.
- Engage collegiate students as a company representative at local college fairs.
- Engage community members in an effort to source diverse talent.
- Utilize various technology platforms in screening, sourcing and interviewing applicants including Taleo, LinkedIn, Glassdoor, Zip Recruiter, Handshake, Peoplesoft, Skype, Teams, and Cisco Webex.
- Review personality assessments (SHL, Outmatch, DISC etc.) for job match of core competencies.
- Assisted in the development of a Process & Procedures manual to create uniformity in processes and facilitate in the training of new talent acquisition team members.
- Organized open house events to attract potential new Toastmasters members.
- Facilitated new member application process, scheduled interviews and conducted orientation for new members of community service organization.
- Developed new member packets and assigned mentors.
- Spearhead and manage initiatives to engage and retain chapter members.

Leadership, Coaching and Training

- Selected by management to serve as a Job Coach. Mentor and coach underwriter trainees to provide on the job training regarding coverage forms, work flow efficiency, negotiation skills, and pricing strategies.
- Elected leadership roles include Chapter President, 1VP, 2VP, New Member Chair and Treasurer.
- Served as primary contact and spokesperson for chapter of over 150 sorority members.
- Create agendas, presentations, and facilitate interviews for potential members.
- Served as primary sorority advisor to collegiate students at Miami University of Ohio. Educated students on policies and procedures to remain compliant.
- Served as the chapter's Risk Management Officer; conducted Risk Management training for all volunteers and completed background checks.
- Served as the chapter's Social Action and Programming Chair implementing the sorority's five public service initiatives by creating social and civic events that address the challenges of our communities.

Analytical Thinking

- Successfully manage up to a \$10M+ territory, receiving four (4) promotions.
- Research and analyze information to make informed business decisions.
- Perform decision making on behalf of the company in regards to premiums, deductibles, lines of coverages offered, cancellations and non-renewals.
- Demonstrate proper risk selection and pricing by utilizing various tools and underwriting resources including predictive modeling, classification tables, ISO information, MVRs, PAAS, Best's Underwriting Guide (BUG) and insured websites.



- * Review inspection reports and provide loss control recommendations.
- Analyze production and portfolio metrics reports, alter approach based on results.
- Served as a product specialist and knowledge expert in several areas. Increased efficiency by developing a FAQ.

Project Management

- Help lead a team of over 250 committee members and volunteers to execute a successful Midwest Regional Conference with a \$150K budget and over 2,200 attendees.
- Conceptualized and managed social events, art features, concerts, speed dating, poetry and mixers for young professionals in the Greater Cincinnati area attracting hundreds of business professionals monthly.
- Served as primary point of contact for local and national recording artists including coordination of travel and accommodation arrangements.
- ❖ Lead designer for all marketing materials (flyers, email blasts, websites) that promoted local events, in addition to aligning all artist and client requirements for event promotion via social media.
- Researched and obtained event sponsorship and recruited volunteers to work.
- ❖ Independent contractor: On-site Event Manager, Fountain Square.
- Coordinate four to eight hour training sessions and facilitate orientations for 150+ sorority members regarding organized events.

Budget and Finance

- Prepare and review budgets in regards to fundraising activities.
- Managed event budgets and explored cost-savings opportunities.
- Sign legally binding contracts.

Work Experience

Corporate Recruiter
The Cincinnati Insurance Companies
Underwriter III with expanded HR Functions
The Cincinnati Insurance Companies

June 2019-present

September 2001-June 2019

Other Relevant Experience

President, 1VP, 2VP and several other elected executive board positions Delta Sigma Theta Sorority Inc, Cincinnati Queen City Alumnae Chapter April 2002-present

Vice-President-Membership and chapter member


December 2015-present

Toastmasters; Awards: Competent Communicator, Competent Leader, Advanced Leader Bronze

Education

Master of Business Administration (MBA), Xavier University
Bachelor of Science in Business Administration (BSBA), Florida A&M University

Mia N. Sears, aPHR





Qualifications Summary

An accomplished leader with 19 years of professional work experience in the development of positive relationships through effective communication and solid negotiation skills. Customer focused with notable attention to detail.

Relevant Experience

Recruitment and Retention

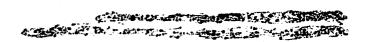
- Serve as a member of the Human Resources Talent Acquisition team as a Corporate Recruiter for the largest headquarters-based department of a Fortune 500 company.
- Conduct sourcing, screening and interviews for several professional positions.
- Engage collegiate students as a company representative at local college fairs.
- Engage community members in an effort to source diverse talent.
- Utilize various technology platforms in screening, sourcing and interviewing applicants including Taleo, LinkedIn, Glassdoor, Zip Recruiter, Handshake, Peoplesoft, Skype, Teams, and Cisco Webex.
- Review personality assessments (SHL, Outmatch, DISC etc.) for job match of core competencies.
- Assisted in the development of a Process & Procedures manual to create uniformity in processes and facilitate in the training of new talent acquisition team members.
- Organized open house events to attract potential new Toastmasters members.
- Facilitated new member application process, scheduled interviews and conducted orientation for new members of community service organization.
- Developed new member packets and assigned mentors.
- Spearhead and manage initiatives to engage and retain chapter members.

Leadership, Coaching and Training

- Selected by management to serve as a Job Coach. Mentor and coach underwriter trainees to provide on the job training regarding coverage forms, work flow efficiency, negotiation skills, and pricing strategies.
- Elected leadership roles include Chapter President, 1VP, 2VP, New Member Chair and Treasurer.
- Served as primary contact and spokesperson for chapter of over 150 sorority members.
- Create agendas, presentations, and facilitate interviews for potential members.
- Served as primary sorority advisor to collegiate students at Miami University of Ohio. Educated students on policies and procedures to remain compliant.
- Served as the chapter's Risk Management Officer; conducted Risk Management training for all volunteers and completed background checks.
- Served as the chapter's Social Action and Programming Chair implementing the sorority's five public service initiatives by creating social and civic events that address the challenges of our communities.

Analytical Thinking

- Successfully manage up to a \$10M+ territory, receiving four (4) promotions.
- Research and analyze information to make informed business decisions.
- Perform decision making on behalf of the company in regards to premiums, deductibles, lines of coverages offered, cancellations and non-renewals.
- Demonstrate proper risk selection and pricing by utilizing various tools and underwriting resources including predictive modeling, classification tables, ISO information, MVRs, PAAS, Best's Underwriting Guide (BUG) and insured websites.





- Review inspection reports and provide loss control recommendations.
- Analyze production and portfolio metrics reports, alter approach based on results.
- Served as a product specialist and knowledge expert in several areas. Increased efficiency by developing a FAQ.

Project Management

- Help lead a team of over 250 committee members and volunteers to execute a successful Midwest Regional Conference with a \$150K budget and over 2,200 attendees.
- Conceptualized and managed social events, art features, concerts, speed dating, poetry and mixers for young professionals in the Greater Cincinnati area attracting hundreds of business professionals monthly.
- Served as primary point of contact for local and national recording artists including coordination of travel and accommodation arrangements.
- Lead designer for all marketing materials (flyers, email blasts, websites) that promoted local events, in addition to aligning all artist and client requirements for event promotion via social media.
- Researched and obtained event sponsorship and recruited volunteers to work.
- Independent contractor: On-site Event Manager, Fountain Square.
- Coordinate four to eight hour training sessions and facilitate orientations for 150+ sorority members regarding organized events.

Budget and Finance

- Prepare and review budgets in regards to fundraising activities.
- Managed event budgets and explored cost-savings opportunities.
- Sign legally binding contracts.

Work Experience

Corporate Recruiter

The Cincinnati Insurance Companies

Underwriter III with expanded HR Functions
The Cincinnati Insurance Companies

June 2019-present

September 2001-June 2019

Other Relevant Experience

President, 1VP, 2VP and several other elected executive board positions

Delta Sigma Theta Sorority Inc, Cincinnati Queen City Alumnae Chapter

Vice-President-Membership and chapter member

April 2002-present

December 2015-present

Toastmasters; Awards: Competent Communicator, Competent Leader, Advanced Leader Bronze

Education

Master of Business Administration (MBA), Xavier University
Bachelor of Science in Business Administration (BSBA), Florida A&M University

Karlyn K. Wade-Richardson

Cincinnati, OH 45237

Strategic Community Relations and Engagement Leader

Proactive, innovative and inclusive Community Relations and Engagement Director with 20+ years of project management, business management and strategic planning experience. Effective relationship builder with the ability to align, prioritize and maximize the impact of an organization's community relations and engagement strategy. Persuasive communicator who can turn data into a story and has the capability to execute multiple projects within budget and on-time. Passionate collaborator emboldened to ensure positive customer/employee relations and increase organizational awareness through procedure optimization, data collection and evaluation. Ability to work across all levels and teams in a fast-paced, creative environment.

Key Achievements:

- <u>Compassionate Leader</u>: Relationships built within the community by way of community conversations, support groups and community canvasses. These events were the catalyst for 520 low-income pregnant women to receive the medical care needed to have a healthy full-term birth.
- Innovative Relationship Builder: Strategic designer of the community relations/charitable giving strategy for a global retail company. Increased corporate partnerships by 266.67% and employee participation by 100%.
- **Experienced Strategic Partner**: Increased sales by 21% through identifying, developing, and maintaining external relationships. Educated partners through marketing, community engagement and outreach.

AREAS OF EXPERTISE

Community Relations and Engagement | Program Management | Project Management | Relationship Building Strategic Planning | Employee Management | Budgeting | Data Analysis | Stakeholder Management Government Relations | Marketing | Sales | Internal & External Communications | Public Speaking

COMMUNITY RELATIONS AND ENGAGEMENT EXPERIENCE

RIDERSHIP DEVELOPMENT MANAGER | SORTA/Metro | Cincinnati, OH

11/2017 - Present

Increase southwest Ohio's public transportation system's ridership. Partner with internal and external partners to improve customer relations and the public transportation experience. Responsibilities include: Ridership Development, Community Engagement, Project Management, Internal and External Relations, Contract Management, Sales, Marketing and Government Relations.

Ridership Development

dership Development

- Identify, develop, and maintain relationships with government entities, community members and businesses, which have increased Metro bus pass sales by 21%.
- Preserve relationships with multiple corporate organizations to maintain contracts, retaining 98%. Build relationships with new organizations, increasing partnerships by 3%.
- Create and manage the "How Can Metro Move You?" campaign, educating the southwest Ohio community about the
 environmental and cost benefits of riding Metro, through the formation of presentations, brochures, banners, and
 marketing materials.

COMMUNITY RELATIONS MANAGER | Luxottica | Mason, OH

8/2015 - 5/2017

Strategic planning role charged with creating the community relations and charitable giving strategy for a global retail company. Managed internal and external stakeholder relationships to increase community relations, brand awareness and employee engagement. Responsibilities included: Project/Program Management, Community Relations, Charitable Giving, Budgeting, Communications, Employee Engagement, Strategic Planning, Event Management, Marketing, Retail and Stakeholder Engagement. Community Relations

- Developed and implemented the community relations and charitable giving strategy, supporting aligned diverse and
 inclusive mission based non-profit organizations. Collaborated with global leadership to align strategies, resources,
 messaging, and marketing to company vision. Increased the number of community partners from three to 11 organizations,
 planning 15+ events to connect employees with local non-profit organizations.
- Oversaw charitable giving budget of \$300k, providing project management to ensure events and programs were executed
 on time and on budget. Supported five Employee Resource Groups on 7-10 internal programs; program content ranged
 from sustainability to diversity and inclusion.
- Managed national award-winning student mentoring program in collaboration with a local non-profit organization and high school, pairing 45 high school students with 45 employees, where 99% of the students who participated in the program graduated. Planned monthly mentoring sessions, incorporating topics to help the students plan and prepare for their future.



Communications

- Created and executed a communications plan for community engagement activities. Wrote executive messaging for community events. Increased employee participation by 100% through internal communications.
- Drafted external communications for social media, highlighting employees and community engagement activities.

SPECIALIST, COMMUNITY ENGAGEMENT | Every Child Succeeds at CCHMC | Cincinnati, OH

10/2013 - 6/2015

Managed community engagement efforts for a grant-funded initiative, StartStrong, a collaborative between three health care providers in Cincinnati, OH. Engaged over 45 community leaders and organizations in the shared goal of helping 520 pregnant women receive the comprehensive care needed to have a healthy full-term birth. Responsibilities included: Community and Stakeholder Engagement, Project Management, Marketing, Event Management, Employee Management and Public Health.

Community Engagement

- Built new and maintained existing partnerships with more than 45 community leaders and organizations in the two
 identified urban communities, ranging from faith-based to business entities.
- Constructed, administered, and evaluated marketing and communications plans to engage, educate, and empower community members on the importance of prenatal care through community events including:
 Bi-weekly Family Groups, providing families a safe place to meet, eat and learn; Quarterly "Think Like a Parent" community feasts, with an average attendance of 37 participants; "StartStrong Sunday" in collaboration with 14 churches; and grassroots community canvasses reaching more than 1,000 residents.

Event Management

- Supervised the logistics of events from planning to execution to final review; coordinated with cross-functional teams to ensure participation.
- Coordinated with local media to highlight events. Spokesperson for initiative.

SENIOR PROJECT DIRECTOR (promoted from Project Director) | Ipsos UU | Cincinnati, OH

8/2011 - 10/2013

Organized and executed multiple, complex global qualitative market research projects simultaneously from initiation to delivery. Cultivated relationships by identifying needs, probing for understanding and/or translating requirements into action plans and being solution driven. Responsibilities included: Global Project Management, Proposal Creation, Vendor Management, Contract Management, Survey Creation, Budget Management and Data Collection.

Project Management

- Simultaneously built detailed project plans for 25+ qualitative market research projects, including specifications for project scope, quality, schedule, budget, human resources, facility location, materials, suppliers, moderators, and clients.
- Created project proposals and RFP's to engage clients while responsible for managing costs and overall budgets ranging up to \$150k.
- Designed recruiting questionnaire based on study specifications and client input.
- Executed daily internal and external communications regarding project status, project risks and project schedule.

PROGRAM MANAGER | Learning Through Art, Incorporated | Cincinnati, OH

12/2008 - 7/2011

Organized and facilitated the training and scheduling of a four-time Emmy® nominated literacy program. Planned logistics for an annual event at the top zoo in the country from scheduling performers and volunteers to maintaining the budget. Responsibilities included: Community Relations, Event Management, Volunteer Management, Budgeting, and Contract Negotiation.

Program Management

- Planned, managed, and operated the Books Alive! For Kids® performing arts literacy program for 17 local and national schools and 42 Cincinnati-Hamilton County Community Action Agency Head Start sites.
- Researched books and supportive educational components for Books Alive! For Kids®, as well as explored and scheduled performing artists, reaching over 9,000 pre-K-3rd grade students throughout 13 states. Trained over 15 teachers, principals, and educational administrators on materials.

Event Management

- Prepared and operated event logistics for an annual festival at the top zoo in the country, with attendance ranging from 10,000-34,000 visitors.
- Negotiated performer and vendor contracts, crafted event schedule, coordinated and managed over 100 volunteers, fostered and nurtured relationships with sponsors and served as main contact with event space.

EDUCATION & CIVIC ENGAGEMENT

Master of Science in Education, Health, Human Performance & Recreation – Baylor University, Waco, TX Bachelor of Science, Leisure/Sports Management – Elon University, Elon, NC Minor: Business Administration Study Abroad: London, England

AFFILIATIONS, RECOGNITION & VOLUNTEERISM

Chatfield College, Mentor; Cincinnati USA Regional Chamber C-Change Leadership Program, Class V; Dress for Success Cincinnati Fashion Show Steering Committee; Peace Corps, St. Vincent & the Grenadines; The Links, Incorporated, Central Area Chair, Vendors and Exhibits, Cincinnati (OH) Chapter, Archivist; YWCA Rising Star; Zeta Phi Beta, Sorority, Incorporated



Mayor John Cranley

202001503

Office of Mayor John Cranley

801 Plum Street, Suite 150 Cincinnati, Ohio 45202 Phone (513) 352-3250 Fax (513) 352-5201 Email: John.Cranley@cincinnati-oh.gov

September 2020

APPOINTMENT

I hereby appoint Karlyn Wade-Richardson to the Human Services Advisory Committee for a term of three years. This appointment is submitted to City Council for its advice and consent pursuant to its Rules.

Mayor John Cranley

Kristin J. Goins

Resides in Cincinnati, OH

Committed and versatile **Human Resources Professional** with more than 9 years of HR experience with specific expertise in Talent Acquisition and Recruitment. Ability to collaborate with company leadership to align HR talent strategies to corporate objectives. Capacity to balance departmental business needs while responding to talent quandaries. Skilled in recruiting, selecting and retaining diverse and inclusive top talent, subject matter experts and high-potential candidates. Areas of expertise and proficiencies include:

Recruitment | Candidate Screening & Selection | Employee Engagement | College & University Relations | Diversity, Inclusion & Belonging | Onboarding | Candidate Assessments & Testing | Organizational Development | Compensation & Benefits

PROFESSIONAL EXPERIENCE

AL. NEYER – Cincinnati, OH

Talent Acquisition Manager

March 2019 - April 2020

- Developed and administered programs, procedures and guidelines to align the workforce with the strategic talent goals of the company
- Built and managed full-cycle talent acquisition processes for all exempt and non-exempt positions across all markets, using both traditional and innovative resources to identify, attract and secure high-potential, top talent
- Directed recruitment efforts of ~30 new hires and co-ops; maintained retention rate of ~90% EEs (# of total EEs = ~110)
- Restructured and led organization's university/college partnerships and co-op program; facilitated and organized all
 partnering university events for our regional markets in Cincinnati, Nashville, TN, Pittsburgh, PA, and Raleigh, NC
- Extracted and analyzed recruiting data, created reports highlighting organizational and industry talent trends and presented strategic hiring plan to executive leadership team
- Maintained and leveraged applicant tracking system (Newton) and led implementation on system improvements
- Served as main internal support and subject matter expert for workforce assessments and competency-based interview
 questions used during pre-hire process; identified and interpreted work behavioral styles and patterns (based on
 assessment results) to assist in training, development and career pathing post-hire
- Managed the third-party employee recruiter process, expenditures and partnership(s); reduced external staffing agency support costs by 20% through internal sourcing efforts and referral program
- Partnered with Benefits Manager to ensure company's compliance on all employment laws and regulations for each operating region; provided coaching to new managers on federal, state and local employment laws
- Supported CFO in the deployment and delivery of new hire onboarding and orientation, employment engagement efforts, career pathing plans, retention planning, and compensation initiatives

THE CINCINNATI INSURANCE COMPANIES - Fairfield, OH

Senior Corporate Recruiter

November 2015 - March 2019

- Consulted with business units to develop innovative strategies for staff vacancies resulting in ~75-100 hires filled annually
- Mentored and assisted Associate and Corporate Recruiters on Talent Acquisition team
- Led corporate-wide inclusion recruitment efforts with universities, community partners and high-school affiliates
- Redesigned organization's "Interview & Selection" course and provided training to all new managers
- Managed several recruitment budgeting projects such as expense reporting, compensation exceptions summaries, recruitment marketing recommendations, and new hire talent data
- Analyzed, benchmarked and provided effective strategies to achieve higher retention rates (85-90%+ annually), reduce attrition and increase workforce engagement
- Served as subject matter expert on company-wide recruiting operations, equity compensation and benefits

Corporate Recruiter

September 2014 – November 2015

- Managed full-cycle recruitment process for various business units/partners and external vendors with potential candidates
- Created recruiting plan that outlined best sourcing strategies to attract top talent and/or high potential candidate pipelines for current and future opportunities
- · Sourced, screened and identified active and passive talent using various types of recruiting platforms
- Performed reference checks, processed employment screenings and presented offers to selected candidates
- Demonstrated working knowledge of the departmental roles and salaries for assigned postings and provided salary recommendations to the Compensation Manager
- Documented and tracked all workflow activity in applicant tracking software system(s)

CROSS COUNTRY HEALTHCARE - West Chester, OH

Team Lead of Jr. Client Development

June 2013 - September 2014

- Led and coached Jr. Client Development Team through their designated responsibilities
- Processed performance evaluations for hired healthcare staff at the end of contracts
- Produced marketing sheets to aid recruitment teams in attracting and matching healthcare staff to vacancies within various partnering healthcare facilities

and the supported of the support of

and the company of th

 $(S_{i+1},\ldots,S_{i+1},S_{i+1},\ldots,S_{i+1},\ldots,S_{i+1},\ldots,S_{i+1})$ (x,y) = (x+y) + (x+y) + (x+y)

and the state of t

And the second of the second o randonale como contra consello i materiale de la como esta de transferencia de la como de la como en esta de c

en de la companya de la co

ili kalendri kanta de la jeroka je Province p Province pr

AND THE REPORT OF THE PARTY OF

n jeung menganan pengangan pengangan pengangan pengangan pengangan pengangan pengangan pengangan pengangan pen Pengangan

and the first of the second of the second

ou duche de printe de la companya d La companya de la companya del companya de la companya del companya de la companya del la companya del la companya del la companya de la companya del la compan on a service of the s

Andrew Company of the Company of the

 $(-1, -1, -1, -1, \frac{H}{2}) + \frac{H}{2} + \frac{H}{2$

and the second

Recruiter May 2011 – June 2013

 Spearheaded recruiting strategies for company's first local staffing division; accountable for maintaining annual recruiting budget of \$25,000 for new local division

- Sourced, recruited and interviewed qualified candidates, resulting in the hiring of 200+ local healthcare professionals
- Secured new working contracts with healthcare facilities generating new division's revenue activity by ~25% quarterly
- Managed 50-75 job openings weekly from various partnered healthcare facilities, filling vacancies on average by ~70%
- Constructed pipeline reports to track division's revenue progress; presented information to executive leadership team
- Processed new-hire documentation for selected healthcare professionals; led new hires through onboarding
- Coordinated college recruiting initiatives and events with local colleges/universities

Jr. Client Development Manager

September 2010 - May 2011

- Directly supported Senior Client Development Managers to develop current and new profitable accounts ~20-25% quarterly
- Partnered with Recruiting teams to communicate and market new healthcare opportunities to healthcare professionals
- Processed job orders into company's internal posting system from third-party job listing sites and submitted healthcare professional profiles to appropriate matched job orders

PROCTER & GAMBLE - Cincinnati, OH

Human Resources Summer Intern

Summer 2007 - Summer 2009

- Developed advertising plan to enhance onboarding program for new-hires and future employees
- Organized and conducted focus group interviews to validate data extracted from Corporate Survey taken by employees
- Analyzed talent supply data and composed report showing education attainment among targeted demographic groups for future recruitment; presented comprehensive report to HR leadership team
- Crafted detailed course descriptions of all Diversity trainings available internally; created and delivered marketing proposal for top, "best-in-class" diversity training(s) to HR Leadership Team

EDUCATION, PROFESSIONAL INVOLVEMENT, TRAINING

MIAMI UNIVERSITY | Oxford, OH | Bachelor of Arts in Political Science & Business Legal Studies, May 2010

Affiliations/Activities:

- Society for Human Resource Management (SHRM), Member (not certified)
- Greater Cincinnati Human Resources Association (GCHRA), Member
- Greater Cincinnati HR Roundtable, Member
- LinkedIn Talent Connect 2015 2018, Recruiter Participant

Training(s): Culture Index Management Workshop Training, Interviewing & Selection, LinkedIn Recruiter Training, SHRM - HR Collaborative "Navigating the Course: Leading the Way", Recruiting a Diverse Workforce, Interpersonal Communications, Influence & Persuasion, Coaching Skills for Managers & Supervisors, Applying Healthy Emotional Intelligence in the Workplace, Beyond Confrontation to Managing Conflict

SYSTEM/SOFTWARE SKILLS

- Assessment Testing: Culture Index, Wonderlic Personal Characteristics Test, SHL Testing, DISC, Divine
- Applicant Tracking Systems: Newton, Taleo
- Additional Systems: Microsoft Office Suite, PeopleSoft, Paycor, Spectrum, AssureHire, LinkedIn Recruiter, Adobe Acrobat, Bluebeam Revu

COMMUNITY INVOLVEMENT

- Girls Health Period, Board Member | August 2019 Present
- Greater Cincinnati YMCA Black & Latino Achievers Program, Mentor & Volunteer | August 2018 Present
- Cincinnati Queen City Alumnae Chapter of Delta Sigma Theta Sorority Inc., Member | March 2019 Present
- MORTAR, Volunteer | February 2016 Present
- Winton Woods High School Professional to Student, Mentor | September 2015 Present
- Quinn Chapel AME Stewardess Board, Member | August 2004 Present
- CleanUp Cincy, Volunteer | April 2017 2019
- Cincinnati's Preschool Promise, Volunteer | May 2016 2019



Mayor John Cranley

202001486

Office of Mayor John Cranley

801 Plum Street, Suite 150 Cincinnati, Ohio 45202 Phone (513) 352-3250 Fax (513) 352-5201 Email: John.Cranley@cincinnati-oh.gov

September 2020

APPOINTMENT

I hereby appoint Kristin Goins to the Human Services Advisory Committee for a term of three years. This appointment is submitted to City Council for its advice and consent pursuant to its Rules.

viayor John Cramey



801 Plum Street, Suite 346-A Cincinnati, Ohio 45202

Phone (513) 352-5205
Email Jan-Michele.Kearney@
cincinnati-oh.gov
Web www.cincinnati-oh.gov

202001464

Jan-Michele Lemon Kearney
Councilmember

MOTION

WE MOVE for the City Administration to deliver a report to City Council regarding the feasibility of implementing a two-way protected bike lane on Clifton Avenue, in response to the recent request (see attached) from Clifton Town Meeting. WE FURTHER MOVE for this report to be delivered within 14 days following passage of this motion.

Jan-Michele Lemon Cearney

Councilmember

Kearney

Jan-Michele

Resolution In Support of Temporary Bike Lanes on Clifton Avenue

Approved in August 12, 2020 Board Meeting

Whereas the Clifton Town Meeting Board of Trustees has voted twice (July 2014 & January 2016) to support bicycling infrastructure such as bike lanes; and

Whereas, the benefits of biking have been well known particularly during a shelter-in-place COVID-19 time: mental & physical health through exercise, easier physically distanced commuting to work and/or shopping, and proven economic benefits for small business; and

Whereas, temporary protected bike lanes have been popping up literally overnight in cities around the world as a quick, efficient and cost-effective way to enable biking during the COVID period; and

Whereas, given the COVID-19 restrictions, small businesses along Ludlow Avenue have been adversely impacted from reduced foot traffic that could benefit from cyclists; and

Whereas, there is a proposal for a temporary two-way protected bike lane from Calhoun Avenue to Ludlow Avenue on Clifton Avenue on the east side of Clifton Avenue. This would incorporate moving the current parking lane over one (no elimination of parking and no impact on residential parking). This would be similar to the attached photo from a two-way bike lane in Columbus;

Whereas the Clifton Town Meeting Transportation & Public Safety Committee is in support of this proposal; therefore be it

Resolved, that the Clifton Town Meeting Board of Trustees supports the pursuit of these temporary bike lanes and finalizing implementation details with DOTE and other stakeholders impacted by the proposal (CUFNA, UC/The Heights, Cincinnati Parks, Hebrew Union College and TriHealth) and work with DOTE on installing bike racks donated to the city at Diggs Plaza and other locations in Clifton.

Resolved, that the Clifton Town Meeting Board of Trustees authorizes the CTM Transportation & Public Safety Committee to partner with these stakeholders to finalize a plan for implementation & measurement, and share that plan back with Clifton Town Meeting with an objective of having it in place by September 15, 2020.





BOARD OF PARK

COMMISSIONERS

Brad Lindner President

James Goetz Vice President

Susan F. Castellini

Kevin Flynn

Kara S. Kish

Director

Linda Lee Thomas

September 3, 2020

Clifton Town Meeting PO Box 20042 Cincinnati, OH 45220

CUF Neighborhood Association 2364 West McMicken Avenue Cincinnati, OH 45214

Dear CTM President Brunner and CUFNA President Kussmaul,

Cincinnati Parks is excited to support the Clifton Town Meeting resolution to pursue the installation of temporary bike lanes along the east side of Clifton Avenue from Calhoun Avenue to Ludlow Avenue.

There are known environmental, economic, health, and wellness benefits to increased access to bike lanes. Cincinnati Parks is happy to support this project for its positive impact on the community and its proximity and improved accessibility to Burnet Woods.

Sincerely,

Kara S. Kish Director

Craig Sherman
Division Manager

Steven L. Schuckman

Division Manager

Rocky Merz Division Manager

Jenny Mobley Division Manager

Lawrence Parker Division Manager

950 Eden Park Drive Cincinnati, Ohio 45202 Phone (513) 352-2604 Fax (513) 352-4096 www.cincinnatiparks.com #cincyparks

NEIGHBORHOOD ASSOCIATION representing Clifton Heights | University Heights | Fairview

September 3, 2020

Re: Temporary Bike Lane on Clifton Ave.

To Whom It May Concern:

On Tuesday, September 1, 2020, the CUF Neighborhood Association Board of Trustees voted to support the proposal for a temporary/pilot 2-way bike lane on the far east lane of Clifton Avenue between MLK and Ludlow.

The CUF Neighborhood Association supports efforts to improve bicycle infrastructure and safety, especially as we work toward solutions to address an insufficient supply for the demand of on-street residential parking in CUF.

Sincerely,

Chip Kussmaul, President

hij Kussman

Clifton Heights-University Heights-Fairview Neighborhood Association

Temporary Protected Bike Lanes Connecting Clifton Heights to Clifton Gaslight on Clifton Avenue

5 Minute Clifton: Making a 5 minute jaunt to Burnet Woods or between business districts Inviting & Easier

Cities around the world are converting car lanes to temporary bike lanes, causing a surge in biking amid the pandemic. In 1 day, Boston converted 1.7 miles of lanes to a temporary bike lanes, Bogota, Columbia converted 13 miles of lanes to bike lanes overnight while other cities such as Oakland, Paris & Chicago have followed suit.

The result:

- An increase in economic activity: one study indicates that people who bike spend 41% more than people in cars.*
- Improved vibrancy and health: the mental and physical health benefits of increased biking – especially during a pandemic where people have been sheltered in place – are well documented.
- Reductions in pollution: cities have seen a 20-30%
 reduction in pollution with shelter in place and fewer cars
 on the road temporary bike lanes have been a solution
 enabling those levels to continue to remain low.



The opportunity – in Clifton: Temporary protected bike lane on Clifton Avenue

Convert the east side of Clifton Avenue from Calhoun Avenue to Ludlow Avenue to a temporary protected bike lane while also installing bike racks on Clifton Avenue & Ludlow adjacent to the fountain on Clifton.

Benefits:

- Increase in economic activity in Clifton Gaslight business district as well as in Clifton Heights business district along Calhoun and McMillan Avenue without eliminating on-street parking or impacting private residences in the same way that studies have proven the economic upside in other cities*.
- Improved air quality: From March 23 to June 30 during Shelter in Place, major pollutants in the Cincinnati air
 dropped by 20% vs the same period in the previous three years as car traffic declined from 20-42%. In July,
 however, as traffic increased, air quality measures have stared to deteriorate. Enabling more biking vs travel by car
 reduces those air pollutants the impact of which is immediate.
- 3. <u>Enabling physically distanced travel while improving health</u>: particularly in a time when physical and mental health are taxed by the pandemic, encouraging biking has clear benefits even for non bike owners with Red Bike.

Implementation Plan:

- 1. Enroll other stakeholders in the proposal: CUF council, UC, Parks Dept, TriHealth & Hebrew Union.
- 2. <u>Convert curbside lane to a temporary bike lane with a physical barrier while moving the parking lane to second lane</u> on the east side of the street by Burnet Woods/the UC Campus.
- 3. <u>Install temporary markers</u> (similar to ones in above photo) & paint (which local volunteers can supply/paint if need be) to ensure clear communication to cars & bikers.
- 4. <u>Install signs similar to the above along route</u> while promoting it in social media among UC students and Clifton/Clifton Heights residents to make residents aware of the change.
- 5. Work with DOTE on plan to measure the impact.
- 6. <u>Leverage 1,000 bike racks donated to the City of Cincinnati to install them</u> on Clifton Avenue near fountain across from Skyline at Diggs Plaza to enable easy parking of a bike and the walking along Ludlow; explore installing some also at CVS, by Clifton Plaza and Clifton Market.

Temporary bike lanes are just that – temporary. Without significant cost, this has been done literally in a day as cities around the world have shown. The benefits are clear – there's no risk to installing them now.

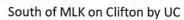


Appendix

25 foot space on Clifton by Burnet Woods & Diggs Plaza to install bike racks



Inspiration from other cities:



















801 Plum Street, Suite 346B Cincinnati, Ohio 45202

Phone: (513) 352-5232

Email: greg.landsman@cincinnati-oh.gov

Web: www.cincinnati-oh.gov

Greg Landsman
Councilmember

APPOINTMENT

WE MOVE that City Council hereby appoints Valarie Boykins to the Internal Audit Committee for a two-year term ending on September 30, 2022. Ms. Boykins represents the Democratic Party appointment per the requirements of Article II, Section 15 of the Administrative Code.

Valarie S. Boykins, PHR



linkedin.com/in/Valarie-s-boykins-56ab28137

Summary

Highly respected human resources professional successful in creating and sustaining collaborative and cohesive working relationships for staff and management. I am an analytical decision maker with outstanding interpersonal skills. Recognized for ability to develop employees and increase their productivity.

Core Competencies

Qualified by education and experience with several years of results-oriented experience. Background includes expertise in the following areas:

Recruitment and Retention
Awareness & Skill Building
Relationship Management
Training and Development
Strategic & Analytical
Thinking Skills

Employee/Labor Relations
Management Consulting
Policy Interpretation
Collaboration & Leadership
Creation & Implementation
of Employee Surveys

Affirmative Action Planning Employment Law Conflict Resolution Employee Engagement Performance Planning Management of Diversity

Professional Experience

Freestore Foodbank Cincinnati, Ohio

2017-present

Vice President of Human Resources & Organizational Development

Position Scope

- Guide and manage the overall provision of Human Resources services, policies and programs for the
 organization.
- Development of an overall HR business plan with measurable objectives and a budget.
- Overall talent management strategy and implementation including workforce planning, recruiting, interviewing, hiring, training and development; performance planning, management development and improvement; and succession planning.
- Fiduciary responsibilities for the administration of company's benefits and 403B, 457; retirement plans.
- Organizational development, change management initiatives, and company-wide culture and environment for employees.

TriHealth (various positions listed below) Cincinnati, Ohio

2005-2017

Director of Employment/Talent Acquisition

2011-2017

Corporate Offices

Accomplishments

- Create and implement people strategies that align to short & long-term business initiatives and objectives
- Define and build talent development strategies aligned with succession development plans across functions

- > Creation and implementation of electronic on-boarding process for new hires reducing in person non-productive orientation time
- Design and implementation of Talent management strategy and automation and Success Factors version II system upgrade for Recruitment Portal upgrade
- > Align business goals with strategic initiatives and develop benchmarks across all business functions to consistently meet diversity goals
- > Social Media Recruitment 60% increase in followers and exceed national average of CTR of 0.8 with TriHealth achieving 2.38

Position Scope

- Manage system-wide employment services for diverse business operations
- Directly responsible for Director level and above positions recruiting for organization
- Management oversight for employment team staff at two locations
- Budget preparation for largest budget in HR division
- Responsibility for contract staff placement and agency contracts for all non-nursing positions
- Provide support and consultation to TriHealth executives, directors, managers and supervisors on employment practices and policies

Director of Diversity Bethesda Oak Corporate Offices

2008-2011

- Create, lead and implement a multi-dimensional diversity strategy which enhances TriHealth strategic mission
- Facilitates implementation of appropriate diversity change management initiatives associated with organizational transition activities
- Manages day-to-day operations and problem solving of diversity issues and organizational issues.
 Develops assessments and recommends interventions.
- Investigate and resolve internal complaints and EEO and other related external charges or complaints
- Enhancement of human capital needs by education, coaching and leading diversity and inclusion into all aspects of organization.
- Accountable for all aspects of diversity initiative which includes recruitment, training, supplier diversity, consultant services and employee relations.

Employee Relations Consultant Good Samaritan Hospital

2005-2008

- Conduct relationship consultations regarding employee relations issues and devise appropriate plan of action
- Consult with managers to assist them with assessing and resolving complex relationship issues, including modifying inappropriate behavior.
- Develops and implements employee relations programs and processes to promote positive employee relations including employee advocacy
- Interact daily with management and employees to ensure open lines of communication are maintained to address/resolve any issues, needs, and/or concerns as they arise.

Health Alliance (various positions listed below) Cincinnati, Ohio

1985-2005

Manager of Workforce Diversity

2003-2005

- Conduct and facilitates Diversity Training for all members of The University Hospital
- Strategic planning for Diversity Education and skill building
- Identify, design and conduct training needs for staff and managers
- Perform training for new hires on diversity and organizational values, and behavioral expectations.
- Develops and implements employee relations programs and processes to promote positive employee relations including employee advocacy.
- Community liaison for hospital sponsored activities
- Conducts management education and facilitation of company policies and procedures.

Manage employee survey and identify organization improvement opportunities

Valarie S. Boykins, PHR

Human Resources Manager/Consultant

1996-2003

- Coordinate the employee relations and labor relations efforts to associates and managers.
- Monitor and implement contractual agreement for 3 labor unions (AFSCME, IUOE, ONA) at The University Hospital. Serve as Employee and Labor Relations representative for contract negotiations.
- · Conduct investigations and review disciplinary decisions with managers.
- Manage the daily activities of the recruitment and retention team at The University Hospital
- Conduct exit interviews, maintain statistical data, monitor trends, analyze turnover data, and make recommendations for increased retention and reduction in turnover/vacancy rates.
- Communicates effectively with all levels of management and conducts training for new exempt-level team members.
- Establishes and maintains a recruiting process for both internal and external recruitment.
- Responsible for researching internal and external compensation ranges as related to outside market data.
- Develops and maintains comprehensive recruitment strategies and processes for assigned service line.
- Maintain current job descriptions on all positions.

Facilitator, Total Quality and Diversity Management

1995-1997

- Provide hospital-wide training for Achieving High Performance through Living Our Values.
 Assist employees in adopting University Hospital's Core Values into daily work activities.
- Coordinate major initiatives to employees to heighten and broaden awareness surrounding hospital's mission.

Client Relations Coordinator

1991-1996

- Interact with outside clients concerning their complaints, service, and billing regarding laboratory testing.
- Arrange consultations and set-up new client accounts.
- Review and organize statistical data and feedback on service provided.
- Develop and analyze surveys to define trends in laboratory testing and requests for research and development.

Supervisor, Test Referral Center

1988-1991

- Supervise laboratory support staff for three shifts, seven days a week operation.
- Oversee daily operations including processing medical data in lab system computer and billing procedures.
- Manage resolution of problems, exceptions, etc.
- Maintain departmental budget and prepare annual fiscal budget.
- Conduct formal training/discipline, develop and implement policies and procedures.

Medical Laboratory Technician

1985-1988

- Run stat and routine hematology, urinalysis and glucose procedures.
- Maintain Quality Control on instruments and specimens.
- Perform outpatient and inpatient phlebotomy.

Education

- Bachelors of Sciences Organizational Leadership College of Mount Saint Joseph
- Professional Human Resources Certification (PHR) June 2000
- Columbus State University, Associate Degree in Applied Sciences in Medical Laboratory Technology
- University of Cincinnati

Computer Programs/Systems

Microsoft Office Applications
Meditech-Human Resources/Payroll (HRIS)

Kronos-Time and Attendance Payroll System
Success Factors- Applicant Tracking System (ATS)

Lawson-Human Resources/Budget/Payroll (HRIS) Power Plan Budgeting & Forecasting

Certification & Professional Memberships

SHRM certified Professional in Human Resources (PHR), since 2000

Member: Society for Human Resource Management, since 1996; American Society for Healthcare Human Resource Administration (ASHHRA), since 2001; National Association Healthcare Service Executives

Additional Information

Cincinnati Reds Diversity Committee

Board Member UMADAOP of Cincinnati, Inc. (Urban Minority Alcoholism & Drug Abuse Outreach Program & Recovery Services)

Board Member Southwest Ohio Region Workforce Investment Board

Uptown Consortium Workforce Committee

Class XVII Graduate Urban League African American Leadership Development Program

TriHealth Corporate ArtsWave Campaign Chair

Premier National Supplier Diversity Committee Co-chair

Certified Diversity Trainer Pope and Associates

Member of Health Alliance Senior Leadership Diversity Task Force

Chair of Minority Nursing Scholarship for University of Cincinnati and Miami University

Recipient, YMCA Black Achievers' Award

Cincinnati Herald Newspaper-Woman of Distinction Recipient

Martin Luther King, Jr. Scholarship Recipient, UC Medical Center

References Available Upon Request



City Hall, Room 346A 801 Plum Street Cincinnati, Ohio 45202

Phone (513) 352-5243

jeff.pastor@cincinnati-oh.gov

Jeff Pastor

Cincinnati City Councilmember

MOTION

August 3, 2020

WE MOVE that the Department of Transportation and Engineering study the feasibility of a "road diet" on Linn Street in the West End from Central Parkway to West Court Street for the purpose of increasing the pedestrian character and walkability of this corridor thereby furthering the safety of the neighborhood and the potential for future development. The Administration shall report on this study by January 1, 2021.

Dh m		Sell
Jeff Pastor	·	Chris Seelbach



Date: September 3, 2020

To:

Vice Mayor Christopher Smitherman

From:

Andrew W. Garth, Interim City Solicitor

Subject:

Ordinance - Honorary Street Name Officer Dennis Bennington

Transmitted herewith is an ordinance captioned as follows:

DECLARING that Oak Street at May Street shall hereby receive the honorary, secondary name of Bennington-Seiffert Memorial Way, in memory of Cincinnati Police Officer Dennis Bennington and in recognition of his service to the City of Cincinnati.

AWG/CFG/(lnk) Attachment 318970

CFG AWL

An Ordinance No.

- 2020

DECLARING that Oak Street at May Street shall hereby receive the honorary, secondary name of Bennington-Seiffert Memorial Way, in memory of Cincinnati Police Officer Dennis Bennington and in recognition of his service to the City of Cincinnati.

WHEREAS, Officer Dennis Bennington was born on June 18, 1951 to parents Ruth and Robert Bennington; and

WHEREAS, while attending the University of Cincinnati in 1969, Officer Bennington joined the Cincinnati Police Department as a Police Cadet, and was promoted to Police Recruit in 1972; and

WHEREAS, in 1973, Officer Bennington earned an associate degree from the University of Cincinnati, graduating 14th in his class; and

WHEREAS, Officer Bennington then was promoted to Patrolman, issued Badge 82, and assigned to District 6; and

WHEREAS, in 1978, Officer Bennington was assigned to a Robbery Task Force, a position usually reserved for the most exceptional officers, to focus on the annual increase in robbery offenses occurring between Thanksgiving and Christmas; and

WHEREAS, during Officer Bennington's 9½ years on the police force, he worked at Districts 4, 6, and 7 as well as Central Station (City Jail at City Hall), receiving six letters of appreciation and commendation and three official commendations from the Police Chief or Bureau Commander; and

WHEREAS, Police Chief Lawrence Whalen described Officer Bennington as "an excellent, all-around police officer who needs no supervision"; and

WHEREAS, Officer Bennington was dedicated to his family, marrying his high school sweetheart Linda Godfrey in 1969, and becoming the father of two children, Tina and Tim; and

WHEREAS, in 1977 Officer Bennington was featured in the Cincinnati Enquirer as an avid duck hunter and with his wife and children as a "family of campers"; he also enjoyed softball, fishing, and grilling out with his family, parents, and sister Marilyn; and

WHEREAS, Officer Bennington was kind and giving to all he met – police command staff, fellow officers, civilian staff, and the community, doing everything he could to help anyone in need and thus significantly impacting many lives, then and thereafter; and

WHEREAS, Officer Bennington lost his life in the line of duty on March 6, 1979; now, therefore,

BE IT ORDAINED by the Council of the City of Cincinnati, State of Ohio:

Section 1. That Oak Street at May Street shall hereby receive the honorary, secondary name of Bennington-Seiffert Memorial Way by legislative action of the Mayor and City Council in memory of Cincinnati Police Officer Dennis Bennington and in recognition of his service to the City of Cincinnati.

Section 2. That the appropriate City officials are hereby authorized to do all things necessary and proper to implement the provisions of Section 1 herein, including the generation and installation of appropriate secondary street signage, which shall designate Oak Street at May Street as Bennington-Seiffert Memorial Way in accordance with the Department of Transportation and Engineering's procedures relating to street designation and related signage.

Section 3. That a copy of this ordinance be sent to the family of Cincinnati Police Officer Dennis Bennington via the office of Councilmember Christopher Smitherman.

Section 4. That this ordinance shall take effect and be in force from and after the earliest period allowed by law.

Passed:	, 2020		
		John Cranley, Mayor	
Attest:Clerk			



Date: September 3, 2020

To:

Vice Mayor Christopher Smitherman

From:

Andrew W. Garth, Interim City Solicitor

Subject:

Ordinance - Honorary Street Name Officer Robert Seiffert

Transmitted herewith is an ordinance captioned as follows:

DECLARING that Oak Street at May Street shall hereby receive the honorary, secondary name of Bennington-Seiffert Memorial Way, in memory of Cincinnati Police Officer Robert Seiffert and in recognition of his service to the City of Cincinnati.

AWG/CFG/(lnk) Attachment 318980

CFG AWL

- 2020

An Ordinance No.

DECLARING that Oak Street at May Street shall hereby receive the honorary, secondary name of Bennington-Seiffert Memorial Way, in memory of Cincinnati Police Officer Robert Seiffert and in recognition of his service to the City of Cincinnati.

WHEREAS, Officer Robert Seiffert was born on March 5, 1948 to parents Margaret M. and Edwin J. Seiffert; and

WHEREAS, while attending Glassboro State College in 1967, Officer Seiffert joined the United States Army; and

WHEREAS, Officer Seiffert was shot down twice as a helicopter pilot in the Vietnam War, once being wounded, for which service he was awarded a Purple Heart and a Silver Star; and

WHEREAS, on February 28, 1971, Officer Seiffert joined the Cincinnati Police Department as a Police Recruit, and was promoted to Patrolman on June 27, 1971, issued Badge 735, and assigned to District 4; and

WHEREAS, in 1978 Officer Seiffert was assigned to the Robbery Task Force, a position usually reserved for the most exceptional officers, to focus on the annual increase in robbery offenses occurring between Thanksgiving and Christmas; and

WHEREAS, as of March 1979, Officer Seiffert had served eleven years on the police force and received five letters of appreciation and/or commendation; and

WHEREAS, Police Chief Lawrence Whalen described Officer Seiffert as "an outstanding officer in all respects, extremely knowledgeable, and looked upon by younger, less experienced officers for guidance"; and

WHEREAS, Officer Seiffert was a skilled athlete, earning a silver medal in racquetball in the Ohio Police Olympics; and

WHEREAS, Officer Seiffert coached the sixth- and seventh-grade St. Aloysius Gonzaga soccer team, and further served his church as a religious education leader and baptismal program participant; and

WHEREAS, Officer Seiffert loved his wife, Janet Margaret Schutte, whom he married in 1971, and his children, Laura, Heather, and Robby, born in their eight years of marriage; and

WHEREAS, Officer Seiffert spent much time with the neighborhood's children, who would always congregate in and near his yard; and

WHEREAS, his neighbors characterized Officer Seiffert as a good and loving father, with a strong religious faith, thereby significantly impacting many lives, then and thereafter; and

WHEREAS, Officer Seiffert lost his life in the line of duty on March 6, 1979; now, therefore,

BE IT ORDAINED by the Council of the City of Cincinnati, State of Ohio:

Section 1. That Oak Street at May Street shall hereby receive the honorary, secondary name of Bennington-Seiffert Memorial Way by legislative action of the Mayor and City Council in memory of Cincinnati Police Officer Robert Seiffert and in recognition of his service to the City of Cincinnati.

Section 2. That the appropriate City officials are hereby authorized to do all things necessary and proper to implement the provisions of Section 1 herein, including the generation and installation of appropriate secondary street signage, which shall designate Oak Street at May Street as Bennington-Seiffert Memorial Way in accordance with the Department of Transportation and Engineering's procedures relating to street designation and related signage.

Section 3. That a copy of this ordinance be sent to the family of Cincinnati Police Officer Robert Seiffert via the office of Councilmember Christopher Smitherman.

Section 4. That this ordinance shall take effect and be in force from and after the earliest period allowed by law.

Passed:	, 2020		
		John Cranley, Mayor	
Attest:Cle	·k		



September 10, 2020

TO: Mayor and Members of City Council

FROM: Paula Boggs Muething, Interim City Manager

SUBJECT: ORDINANCE to authorize a Grant of Easement in favor of Duke

Energy on City owned property

Transmitted herewith is an Ordinance captioned as follows:

AUTHORIZING the City Manager to execute a *Grant of Easement* in favor of Duke Energy Ohio, Inc., granting a utility easement over a portion of Cityowned property generally located at 1600 Gest Street in the Lower Price Hill neighborhood of Cincinnati.

Background

The City, as operator of the Metropolitan Sewer District of Greater Cincinnati (MSD), is building, as part of the capital projects required under the MSD Consent Decree, S.S. No. 6809, Project ID 10144887, Mill Creek WWTP High Rate Treatment Facility Diversion Structure on the site of the Mill Creek Wastewater Treatment Plant (MCWWTP) Gest Street campus. In order to build the Diversion Structure, dewatering wells are needed to keep groundwater out of the construction area. Dewatering has been performed through the use of gasoline-powered generators. MSD and its design-build contractor have determined that electric-powered dewatering generators would provide significant costs savings to the project, however, the existing level of electric power at the site is insufficient to allow electric powered dewatering wells running as needed by construction.

To meet project needs as economically as possible, it requires two new power poles, and a power line and transformer at the entrance to the MCWWTP campus. Duke Energy requires a 32' wide easement from the Gest Street right of way line for the new overhead electrical line and a 15' wide easement for the new poles and transformer. See attached Exhibit.

The City's Real Estate Services has determined, by appraisal, the fair market value of the easement is \$5,000.00, but the City is agreeable to grant the easement for \$1.00. It solely serves the City's Department of Sewers in its operation of MSD.

Attachment: Ordinance and Exhibit

Cc: Diana Christy, Director, Metropolitan Sewer District of Greater Cincinnati

City of Cincinnati An Ordinance No.

CHM AND

- 2020

AUTHORIZING the City Manager to execute a *Grant of Easement* in favor of Duke Energy Ohio, Inc., granting a utility easement over a portion of City-owned property generally located at 1600 Gest Street in the Lower Price Hill neighborhood of Cincinnati.

WHEREAS, the City of Cincinnati owns certain real property located at 1600 Gest Street in Cincinnati, containing the Mill Creek Wastewater Treatment Plant (the "Property"); and

WHEREAS, Duke Energy Ohio, Inc. ("Grantee") has requested an easement over the Property, as more particularly depicted in the *Grant of Easement* as attachment "A" hereto, for the installation of overhead electrical facilities and associated appurtenances and structures to serve a dewatering chamber on the Property; and

WHEREAS, the City Manager, in consultation with the Metropolitan Sewer District of Greater Cincinnati ("MSD"), has determined that the grant of the easement to Grantee is not adverse to the City's retained interest in the Property; and

WHEREAS, pursuant to Section 331-5, Cincinnati Municipal Code, Council may authorize the encumbrance of City-owned property without competitive bidding in those cases in which it determines that it is in the best interest of the City; and

WHEREAS, the fair market value of the easement, as determined by appraisal by the City's Real Estate Services Division, is \$5,000, however, the City is agreeable to granting the easement to Grantee for less than fair market value; namely, \$1.00 because granting the easement is for the benefit of the City, which will provide the City with equivalent economic and noneconomic benefits to the fair market value of the easement; and

WHEREAS, the City Planning Commission, having the authority to approve the change in the use of City-owned property, approved the grant of the easement at its meeting on August 7, 2020; now, therefore,

BE IT ORDAINED by the Council of the City of Cincinnati, State of Ohio:

Section 1. That the City Manager is hereby authorized to execute a *Grant of Easement* in favor of Duke Energy Ohio, Inc. ("Grantee"), pursuant to which the City will grant to Grantee a utility easement over a portion of City-owned property located at 1600 Gest Street in Cincinnati

(the "Property"), in substantially the form attached hereto as Attachment A, for the installation, operation, maintenance, and repair of overhead electrical facilities and associated appurtenances and structures.

Section 2. That the grant of the easements to Grantee is not adverse to the City's retained interests in the Property.

Section 3. That it is in the best interest of the City to grant the easements without competitive bidding because granting the easement is in the best interest of the City because the easement is necessary to enable Grantee to install and furnish electricity to a dewatering chamber to facilitate waste water treatment services, and, as a practical matter, no one else would have any need for such easement rights.

Section 4. That the fair market value of the easements, as determined by appraisal by the City's Real Estate Services Division, is \$5,000, however, the City is agreeable to granting the easement to Grantee for less than fair market value; namely, \$1.00, to facilitate the installation and use of the overhead electrical facilities and associated appurtenances and structures to facilitate the continued operation of waste water treatment services in promotion of the public health, safety, and general welfare, which will provide the City with an equivalent economic and noneconomic benefit to the fair market value of the easement.

Section 5. That the proceeds from the grant of the easements shall be deposited into Property Management Fund 209 to pay the fees for services provided by the City's Real Estate Services Division in connection with the grant of the easement, and that the City's Finance Director is hereby authorized to deposit amounts in excess thereof, if any, into Miscellaneous Permanent Improvement Fund 757.

Section 6. That the proper City officials are hereby authorized to take all necessary and proper actions to carry out the terms of this ordinance, including execution of all necessary real estate documents.

Section 7. That this ordinance shall take effect and be in force from and after the earliest period allowed by law.

Passed:	, 2020	
		John Cranley, Mayor
Attest:C	elerk	

ATTACHMENT A

GRANT OF EASEMENT

Pt. Parcel No. 148-0010-0001-90

In consideration of the sum of One Dollar (\$1.00) and other good and valuable consideration, the receipt of which is hereby acknowledged, the CITY OF CINCINNATI, an Ohio municipal corporation, having an address of 801 Plum Street, Cincinnati, OH 45202 ("Grantor"), hereby grants unto DUKE ENERGY OHIO, INC., an Ohio corporation, having an address of 139 East Fourth Street, Cincinnati, OH 45202 ("Grantee"), a perpetual, non-exclusive easement to construct, reconstruct, operate, maintain, repair, replace, add to, modify and remove electric lines and all necessary and convenient supporting structures such as underground ducts, conduits, wires, cables, manholes, pullboxes, grounding systems, counterpoises, surface equipment (including but not limited to transformers and switchgears), and all other appurtenances, fixtures and equipment (hereinafter referred to as the "Facilities"), for the transmission and distribution of electrical energy, and for technological purposes (including but not limited to telecommunications), for underground, across a portion of the following described real estate (the land and any and all improvements now or hereafter located thereon being referred to herein as the "Property"):

Situated in Section 30, Town 4, Fractional Range 1, City of Cincinnati, Storrs Township, Hamilton County, State of Ohio; being part of 9.19 acres of land, as conveyed to the CITY OF CINCINNATI from The Cincinnati Union Terminal Company by Warranty Deed dated December 15, 1941 and recorded in Deed Book 1945, Page 130, in the Office of the Recorder of Hamilton County, Ohio (hereinafter referred to as "Grantor's Property"), and further described in Exhibit "B", attached hereto and hereby made a part hereof.

Said underground electric easement being a strip of land fifteen feet (15') in uniform width, lying seven and one-half feet (7.5') wide on both sides of a centerline, which centerline shall be established by the center of the Facilities as constructed and as generally shown on Exhibit "A", attached hereto and becoming a part hereof (hereinafter referred to as the "Easement Area").

The respective rights and duties of Grantor and Grantee hereunder are as follows:

- 1. Access. Grantee shall have the right of ingress and egress over the Easement Area and Property using existing lanes, driveways and adjoining public roads where practical as determined by Grantee.
- 2. <u>Clearing of Vegetation</u>. Grantee shall have the right to cut down, clear, trim, remove, and otherwise control any trees, shrubs, overhanging branches and other vegetation (collectively, "Vegetation") within the Easement Area. Grantee shall also have the right to cut down, clear, trim, remove and otherwise control any Vegetation that is adjacent to the Easement Area but only to the extent such Vegetation may endanger the safe or reliable operation of the Facilities as reasonably determined by Grantee. Following Grantee's removal of Vegetation, Grantee shall restore the surface of the Easement Area and Property, as the case may be, to a safe and sightly condition. By way of example and not limitation, if Grantee cuts down trees, Grantee shall either completely remove the tree stumps or cut them off level to the ground, and if Grantee damages grassy areas, Grantee shall either re-sod or re-seed the damaged area.
- 3. <u>Environmental Condition</u>. To the best of Grantor's actual knowledge without having performed any independent inquiry, investigation or environmental assessment, the Easement Area does not contain any hazardous or toxic materials or other environmental contamination.
- 4. No Obstructions or Excavation. Grantor shall not, without Grantee's prior written consent, (a) place, or permit the placement of, any structures or other permanent obstructions within or adjacent to the Easement Area that may interfere with Grantee's exercise of its rights hereunder; (b) excavate or place, or permit the excavation or placement of, any dirt or other similar material within the Easement Area; or (c) install, or permit the installation of, a pond, lake or similar containment vehicle within or adjacent to the Easement Area that would result in the retention of water within the Easement Area. Grantee shall have the right to remove any and all such unauthorized obstructions and, notwithstanding the provisions of paragraph 6 (Repair of Damage) below, Grantee shall not be required to repair any damage to the surface of the Easement Area or Property resulting therefrom.
- 5. Storing of Dirt. Grantee shall have the right to temporarily pile dirt and other material and to operate equipment upon the surface of the Easement Area, and also on the land immediately adjacent to the Easement Area not to exceed fifteen (15) feet in width on either side of the Easement Area, but only during those times when Grantee is constructing, reconstructing, maintaining, repairing, replacing, adding to, modifying, or removing the Facilities.

- 6. Repair of Damage. Grantee, at its expense, shall promptly repair any and all physical damage to the surface area of the Easement Area and any and all damage to the Property resulting from Grantee's exercise of its rights hereunder, including without limitation damage caused by Grantee's employees, agents, contractors and subcontractors. In making such repairs, Grantee shall restore the affected area to a safe and sightly condition and otherwise to a condition that is reasonably close to the condition that the affected area was in immediately prior to the damage. If Grantee does not, in the opinion of Grantor, satisfactorily repair any such damage, Grantor may, within ninety (90) days of discovering such damage, file a claim for such damage with Grantee (a) at 139 East Fourth Street, Cincinnati, OH 45202, Atm: Right of Way Services EM02, or (b) by contacting an authorized Right of Way Services representative of Grantee. Grantee shall not be expected to respond to claims filed thereafter.
- 7. <u>Grantor's Reserved Rights</u>. Grantor shall have the right to use the Easement Area in any manner that is not inconsistent with the rights granted herein to Grantee. Grantor's and Grantee's use of the Easement Area shall comply with all applicable laws and codes.
- 8. <u>Authority to Grant Easement</u>. Grantor represents that it has the necessary authority and title to the Property to grant this easement to Grantee.
- 9. <u>Easement to Run with the Land</u>. The provisions hereof shall be deemed to "run with the land" and shall inure to the benefit of and be binding upon the parties hereto and their respective successors and assigns. Upon any transfer of the fee simple interest in the Property, the transferor of such interest shall be relieved of all liability and obligations hereunder thereafter accruing, and the transferee shall be deemed to have assumed all such liability and obligations.

The rights herein granted to Grantee are subject to any and all existing easements, restrictions and other matters of record affecting the Property.

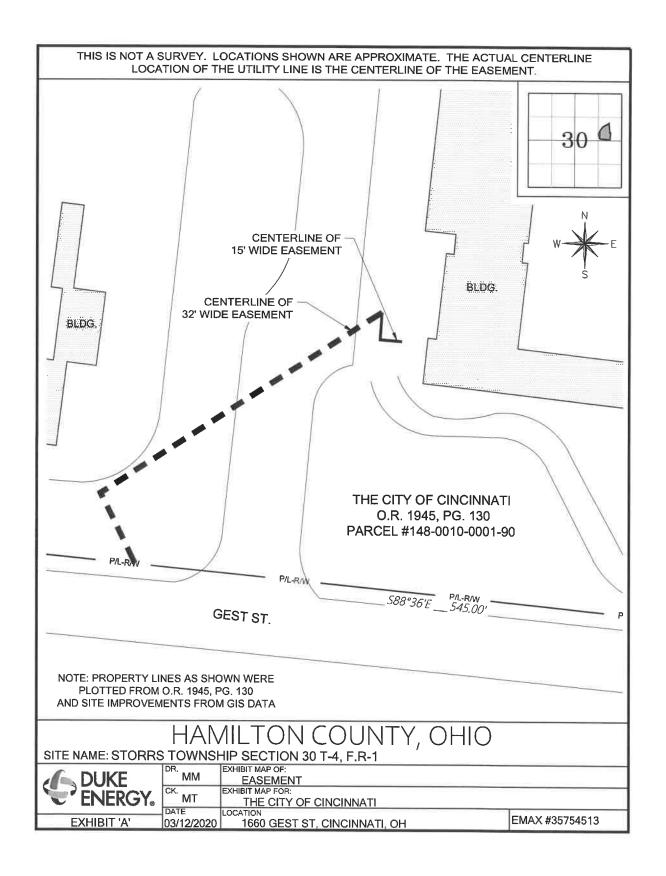
Executed for the CITY of CINCIL	NNATI by the City Manager on this day of,
2020, as duly authorized by Ordinance	-2020 passed on, 2020.
	CITY OF CINCINNATI
	CITT OF CHICKNIVATI
	By: City Manager
	City Manager
STATE OF OHIO)	
) ss: COUNTY OF HAMILTON)	
countrol Hamilton)	
The foregoing instrument was ack	cnowledged before me this day of, 2020,
by	City Manager of the City of Cincinnati, an Ohio municipal
corporation, on behalf of the corporation.	City Manager of the City of Cincinnati, an Ohio municipal
	N . D 11
	Notary Public My commission expires:
	wiy commission expires.
Approved as to Form:	
Assistant City Solicitor	

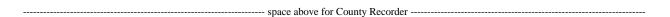
ACKNOWLEDGED AND ACCEPTED BY: DUKE ENERGY OHIO, INC. Date: _____ STATE OF OHIO) ss: COUNTY OF HAMILTON The foregoing instrument was acknowledged before me this _____ day of ______, 2020, , of Duke Energy Ohio, Inc., an Ohio corporation, on behalf of the by_ corporation. Notary Public My commission expires: This Instrument Prepared by Janice L. Walker, Attorney-at-Law, 139 E. Fourth St., Cincinnati, OH 45202. For Grantee's Internal Use: Emax No: 35754513 Prepared by: DP Prepared date: March 9, 2020 Reviewed by: Pad No. HMO-30955

EXHIBIT "B"

A parcel of land in Storrs Township, Section 30, Town 4, F.R. 1, located on the north side of Gest Street, lying west of Mill Creek, Cincinnati, Hamilton County, Ohio, bounded and described as follows:

Beginning at a point in the north line of Gest Street, which point is 150 feet east of the West line of Block "H" of the Stephen Wilder Subdivision, recorded in Plat Book 1, Page 282, Hamilton County Records, said point being also 375 feet east of the east line of Evans Street; thence South 88°36' East in the north line of Gest Street a distance of 545 feet to a point, which point is 195 feet east of the west line of Block "D" of the said Stephen Wilder Subdivision, said point also being 4.6 feet east of the center line of the existing Mill Creek, intercepting sewer, thence North 1°24' East at right angles to Gest Street, in a line parallel to the west line of said Block "D" a distance of 400 feet to a point; thence North 88° 36' West in a line parallel with Gest Street a distance of 47.05 feet to a point, which point is 5-1/2 feet east of the center line of the existing Mill Creek Interceptor; thence North 9°44' West in a line parallel to and 5-1/2 feet east of the center line of said Mill Creek Interceptor, a distance of 541.35 feet to an easterly line of property known as Block "L" of said Stephen Wilder Subdivision, conveyed to the City of Cincinnati in deed from Harry B. Banning, November 4, 1932, and recorded in Book 1633, Page 448; thence in said easterly line South 47°45' West, a distance of 69 feet to a point; thence South 56°15' West, a distance of 337.92 feet to a point; thence South 31°45' West, a distance of 217.8 feet to a point, thence still in the easterly line of land owned by the City of Cincinnati and described in said deed from H.B. Banning, which is part of Block "H" of the said Stephen Wilder Subdivision, South 2°30' West, 128.7 feet to a point, which point is 25 feet south of a line 400 feet north of the north line of Gest Street, as described in a parcel conveyed to the Cincinnati Union Terminal Company from the Central Trust Company by deed dated May 23, 1935, recorded in Book 1683, Page 591; thence South 63°45' East a distance of 46.73 feet to a point in a line which is 150 feet east of the west line of Block "H" of the said Stephen Wilder Subdivision; thence South 1°24' West in a line parallel to the west line of said Block "H" a distance of 305.44 feet to the place of beginning. Containing 9.19 acres.





GRANT OF EASEMENT

Pt. Parcel No. 148-0010-0001-90

In consideration of the sum of One Dollar (\$1.00) and other good and valuable consideration, the receipt of which is hereby acknowledged, the CITY OF CINCINNATI, an Ohio municipal corporation, having an address of 801 Plum Street, Cincinnati, OH 45202 ("Grantor"), hereby grants unto DUKE ENERGY OHIO, INC., an Ohio corporation, having an address of 139 East Fourth Street, Cincinnati, OH 45202 ("Grantee"), a perpetual, non-exclusive easement to construct, reconstruct, operate, maintain, repair, replace, add to, modify and remove electric lines and all necessary and convenient supporting structures such as underground ducts, conduits, wires, cables, manholes, pullboxes, grounding systems, counterpoises, surface equipment (including but not limited to transformers and switchgears), and all other appurtenances, fixtures and equipment (hereinafter referred to as the "Facilities"), for the transmission and distribution of electrical energy, and for technological purposes (including but not limited to telecommunications), for underground, across a portion of the following described real estate (the land and any and all improvements now or hereafter located thereon being referred to herein as the "Property"):

Situated in Section 30, Town 4, Fractional Range 1, City of Cincinnati, Storrs Township, Hamilton County, State of Ohio; being part of 9.19 acres of land, as conveyed to the **CITY OF CINCINNATI** from The Cincinnati Union Terminal Company by Warranty Deed dated December 15, 1941 and recorded in **Deed Book 1945**, **Page 130**, in the Office of the Recorder of Hamilton County, Ohio (hereinafter referred to as "Grantor's Property"), and further described in Exhibit "B", attached hereto and hereby made a part hereof.

Said underground electric easement being a strip of land fifteen feet (15') in uniform width, lying seven and one-half feet (7.5') wide on both sides of a centerline, which centerline shall be established by the center of the Facilities as constructed and as generally shown on Exhibit "A", attached hereto and becoming a part hereof (hereinafter referred to as the "Easement Area").

The respective rights and duties of Grantor and Grantee hereunder are as follows:

- 1. <u>Access</u>. Grantee shall have the right of ingress and egress over the Easement Area and Property using existing lanes, driveways and adjoining public roads where practical as determined by Grantee.
- 2. <u>Clearing of Vegetation</u>. Grantee shall have the right to cut down, clear, trim, remove, and otherwise control any trees, shrubs, overhanging branches and other vegetation (collectively, "**Vegetation**") within the Easement Area. Grantee shall also have the right to cut down, clear, trim, remove and otherwise control any Vegetation that is adjacent to the Easement Area but only to the extent such Vegetation may endanger the safe or reliable operation of the Facilities as reasonably determined by Grantee. Following Grantee's removal of Vegetation, Grantee shall restore the surface of the Easement Area and Property, as the case may be, to a safe and sightly condition. By way of example and not limitation, if Grantee cuts down trees, Grantee shall either completely remove the tree stumps or cut them off level to the ground, and if Grantee damages grassy areas, Grantee shall either re-sod or re-seed the damaged area.
- 3. <u>Environmental Condition</u>. To the best of Grantor's actual knowledge without having performed any independent inquiry, investigation or environmental assessment, the Easement Area does not contain any hazardous or toxic materials or other environmental contamination.
- 4. <u>No Obstructions or Excavation</u>. Grantor shall not, without Grantee's prior written consent, (a) place, or permit the placement of, any structures or other permanent obstructions within or adjacent to the Easement Area that may interfere with Grantee's exercise of its rights hereunder; (b) excavate or place, or permit the excavation or placement of, any dirt or other similar material within the Easement Area; or (c) install, or permit the installation of, a pond, lake or similar containment vehicle within or adjacent to the Easement Area that would result in the retention of water within the Easement Area. Grantee shall have the right to remove any and all such unauthorized obstructions and, notwithstanding the provisions of paragraph 6 (Repair of Damage) below, Grantee shall not be required to repair any damage to the surface of the Easement Area or Property resulting therefrom.
- 5. <u>Storing of Dirt.</u> Grantee shall have the right to temporarily pile dirt and other material and to operate equipment upon the surface of the Easement Area, and also on the land immediately adjacent to the Easement Area not to exceed fifteen (15) feet in width on either side of the Easement Area, but only during those times when Grantee is constructing, reconstructing, maintaining, repairing, replacing, adding to, modifying, or removing the Facilities.

- 6. Repair of Damage. Grantee, at its expense, shall promptly repair any and all physical damage to the surface area of the Easement Area and any and all damage to the Property resulting from Grantee's exercise of its rights hereunder, including without limitation damage caused by Grantee's employees, agents, contractors and subcontractors. In making such repairs, Grantee shall restore the affected area to a safe and sightly condition and otherwise to a condition that is reasonably close to the condition that the affected area was in immediately prior to the damage. If Grantee does not, in the opinion of Grantor, satisfactorily repair any such damage, Grantor may, within ninety (90) days of discovering such damage, file a claim for such damage with Grantee (a) at 139 East Fourth Street, Cincinnati, OH 45202, Attn: Right of Way Services EM02, or (b) by contacting an authorized Right of Way Services representative of Grantee. Grantee shall not be expected to respond to claims filed thereafter.
- 7. <u>Grantor's Reserved Rights</u>. Grantor shall have the right to use the Easement Area in any manner that is not inconsistent with the rights granted herein to Grantee. Grantor's and Grantee's use of the Easement Area shall comply with all applicable laws and codes.
- 8. <u>Authority to Grant Easement</u>. Grantor represents that it has the necessary authority and title to the Property to grant this easement to Grantee.
- 9. <u>Easement to Run with the Land</u>. The provisions hereof shall be deemed to "run with the land" and shall inure to the benefit of and be binding upon the parties hereto and their respective successors and assigns. Upon any transfer of the fee simple interest in the Property, the transferor of such interest shall be relieved of all liability and obligations hereunder thereafter accruing, and the transferee shall be deemed to have assumed all such liability and obligations.

The rights herein granted to Grantee are subject to any and all existing easements, restrictions and other matters of record affecting the Property.

Executed for the CITY of CINCIN	NATI by the City Manager on this day of
2020, as duly authorized by Ordinance	, 2020 passed on, 2020.
	CITY OF CINCINNATI
	D.
	By:City Manager
	City Manager
STATE OF OHIO)	
) ss:	
COUNTY OF HAMILTON)	
The foregoing instrument was ackn	nowledged before me this day of, 2020
by	, City Manager of the City of Cincinnati, an Ohio municipa
corporation, on behalf of the corporation.	
	Notary Public
	My commission expires:
	· -
Approved as to Form:	
Assistant City Solicitor	

ACKNOWLEDGED AND ACCEPTED BY:

DUKE ENERGY OHIO, INC.				
Ву:				
Its:				
Date:				
STATE OF OHIO)			
COUNTY OF HAMILTON) ss:)			
by		owledged before me this _ Duke Energy Ohio, Inc., a		
corporation.				
		Notary Public		
			pires:	

This Instrument Prepared by Janice L. Walker, Attorney-at-Law, 139 E. Fourth St., Cincinnati, OH 45202.

For Grantee's Internal Use: Emax No: 35754513

Prepared by: DP Prepared date: March 9, 2020

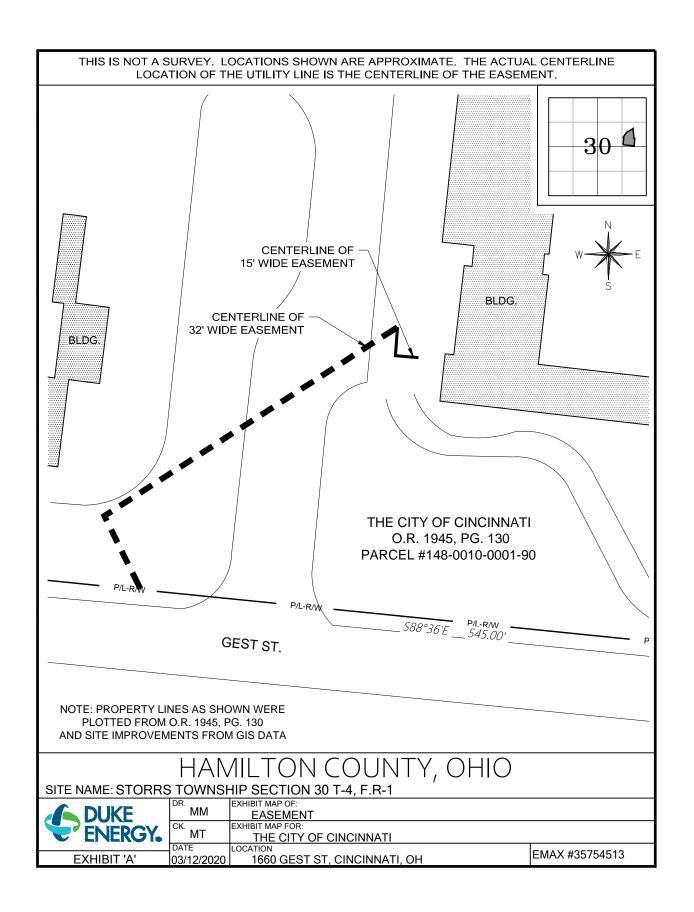
Reviewed by:

Pad No. HMO-30955

EXHIBIT "B"

A parcel of land in Storrs Township, Section 30, Town 4, F.R. 1, located on the north side of Gest Street, lying west of Mill Creek, Cincinnati, Hamilton County, Ohio, bounded and described as follows:

Beginning at a point in the north line of Gest Street, which point is 150 feet east of the West line of Block "H" of the Stephen Wilder Subdivision, recorded in Plat Book 1, Page 282, Hamilton County Records, said point being also 375 feet east of the east line of Evans Street; thence South 88°36' East in the north line of Gest Street a distance of 545 feet to a point, which point is 195 feet east of the west line of Block "D" of the said Stephen Wilder Subdivision, said point also being 4.6 feet east of the center line of the existing Mill Creek, intercepting sewer, thence North 1°24' East at right angles to Gest Street, in a line parallel to the west line of said Block "D" a distance of 400 feet to a point; thence North 88° 36' West in a line parallel with Gest Street a distance of 47.05 feet to a point, which point is 5-1/2 feet east of the center line of the existing Mill Creek Interceptor; thence North 9°44' West in a line parallel to and 5-1/2 feet east of the center line of said Mill Creek Interceptor, a distance of 541.35 feet to an easterly line of property known as Block "L" of said Stephen Wilder Subdivision, conveyed to the City of Cincinnati in deed from Harry B. Banning, November 4, 1932, and recorded in Book 1633, Page 448; thence in said easterly line South 47°45' West, a distance of 69 feet to a point; thence South 56°15' West, a distance of 337.92 feet to a point; thence South 31°45' West, a distance of 217.8 feet to a point, thence still in the easterly line of land owned by the City of Cincinnati and described in said deed from H.B. Banning, which is part of Block "H" of the said Stephen Wilder Subdivision, South 2°30' West, 128.7 feet to a point, which point is 25 feet south of a line 400 feet north of the north line of Gest Street, as described in a parcel conveyed to the Cincinnati Union Terminal Company from the Central Trust Company by deed dated May 23, 1935, recorded in Book 1683, Page 591; thence South 63°45' East a distance of 46.73 feet to a point in a line which is 150 feet east of the west line of Block "H" of the said Stephen Wilder Subdivision; thence South 1°24' West in a line parallel to the west line of said Block "H" a distance of 305.44 feet to the place of beginning. Containing 9.19 acres.





September 10, 2020

To: Mayor and Members of Council

From: Paula Boggs Muething, Interim City Manager

Subject: Board of Building Appeals - Appointment

The Interim City Manager hereby appoints Luke Blocher to serve as a member of the Board of Building Appeals. Mr. Blocher is an attorney licensed in the State of Ohio and will serve as the board's "Attorney Member." Mr. Blocher shall serve a five-year term, commencing upon City Council's confirmation of the appointment.

Mr. Blocher resides in Cincinnati, and his resume is attached for reference.

Paula Boggs Muething Interim City Manager

LUKE BLOCHER

Cincinnati, Ohio • 45220

EDUCATION

Columbia University School of Law, New York, NY, Juris Doctor received May 2005

Honors: Public Service Fellow, Summer 2003

Activities: Columbia Journal of Transnational Law, Notes Editor

Amherst College, Amherst, MA, Bachelor of Arts received May 2000

Majors: History and Political Science

Honors: magna cum laude with High Distinction in History

New England Small College Athletic Conference All-Academic Team 1997, 1998, 1999

Activities: Varsity Football, 1996-1999 (Team Captain, 1999); Student Senate

EXPERIENCE

Taft, Stettinius & Hollister LLP, Cincinnati, OH

January 2020 – Present

Senior Counsel

• Real Estate and Public Finance practice groups.

City of Cincinnati, Cincinnati, OH

April 2014 – January 2020

Deputy City Solicitor

• Senior leader responsible for Law Department sections supporting economic development, community development, real estate, transportation, land use and planning, and administrative boards and hearings.

National Underground Railroad Freedom Center, Cincinnati, OH Director of National Strategic Initiatives Sept. 2012 – April 2014 Sept. 2012 – April 2014

- Directed development of national initiatives and partnerships that generated \$2.5 million of programmatic support, with special focus on combating human trafficking and national fundraising;
- Directed acquisition and re-design of web property EndSlaveryNow.com and re-incorporation of its 501c3 corporation as a subsidiary of the Freedom Center.

General Counsel, Director of Strategic Initiatives

Nov. 2011 – Sept. 2012

- Directed development of national impact initiatives and national strategic partnerships; e.g., created and led multi-party national coalition in production of State Department and Google-funded documentary shown worldwide September 2012.
- Directed all legal affairs, including the merger of the Freedom Center and Cincinnati Museum Center; responsible for development of significant revenue enhancements across organization.

Gen. Counsel, Dir. of Operations & Contemporary Slavery Initiatives June 2011 - Nov. 2011

• Directed all operational staff, including facilities, AV/IT, guest services, retail and café staff.

Ohio Attorney General Richard Cordray, Columbus, OH

Jan. 2009 – Jan. 2011

Executive Assistant Attorney General, Section Chief

- Senior Staff member working in a team environment to manage Ohio government agency with 1600
 employees and over 400 attorneys; helped develop and manage strategic plan, legislative initiatives,
 media relations, and hiring.
- Developed innovative partnership with Ohio University System to encourage investment in, and commercialization of, university research; led negotiation of nationally unprecedented Master Research Agreement between all Ohio public universities and Procter & Gamble; founded Research & Commercialization Task Force among Ohio university representatives to focus on similar universityindustry collaboration.

- Led team that created and implemented Ohio's first Economic Development Accountability Program, which analyzed over 3,600 state economic development awards to assess specific award compliance and the effectiveness of Ohio's monitoring and enforcement mechanisms.
- Co-Chaired Attorney General's Advanced Energy Task Force, consisting of roughly 20 attorneys; led team that executed unprecedented Submerged Land Lease Option with public/private partnership developing wind turbines in Lake Erie.
- Managed Planning & Analysis section of 3 attorneys and 5 policy analysts focused on developing new and cross-sectional initiatives, reforming high-priority office operations, and analyzing emerging legal issues.

Richard Cordray for Attorney General, Columbus, OH

July 2008 - Dec. 2008

Campaign Manager: managed staff of ten; developed and administered roughly \$3 Million budget; developed media and polling plans with outside consultants; candidate won by 19 percentage points.

Kirkland & Ellis LLP, Washington, DC

Litigation Associate Summer Associate Sept. 2005 - June 2008

May 2004 – Aug. 2004

- Defended the domestic auto industry at trial in action involving federal preemption of state emissions regulation; responsible for witness preparation at trial, development of deposition testimony, and management of written discovery; multi-month federal bench trial involved four plaintiffs and multiple intervener-defendants.
- Represented energy concern in confirmation trial and emergence from Chapter 11; independently managed settlement of claims against debtor.
- Primary responsibility for drafting major dispositive motions and managing discovery in bankruptcy, regulatory and health care litigation.

Taft, Stettinius & Hollister LLP, Cincinnati, OH

May 2003 – July 2003

Summer Associate: provided analysis in areas of employment law, labor law and civil procedure.

Hawkins, Delafield & Wood. New York, NY

Mar. 2001 – May 2002

Paralegal: provided analysis of energy regulations and economic development legislation.

COMMUNITY SERVICE

Vice-President, Local School Decision-Making Committee for Clifton Area Neighborhood School

Board Member, Urban Land Institute Real Estate Accelerator Lab

Advisory Board Member, Greater Cincinnati Local Initiatives Support Corporation (LISC)

Member, Battelle STEM Innovation Lab Advisory Board, 2011 – 2013

Member, End Slavery Cincinnati Advisory Board, 2011 – 2013



September 10, 2020

TO: Mayor and Members of City Council

FROM: Paula Boggs Muething, Interim City Manager

SUBJECT: FY 2020 Carryover to FY 2021 Report

The following report provides an overview of the City of Cincinnati's General Fund FY 2020 yearend balance and application of the Stabilization Funds Policy adopted by the City Council. This report also includes FY 2021 Budget Update considerations for discussion.

General Fund 2020 Fiscal Year-End Balance and One-Time Uses

The FY 2021 Approved Budget Update includes \$10.2 million in emergency short-term note proceeds as authorized by Section 133-12 of the Ohio Revised Code to balance the budget. The City Council passed an ordinance that directs the Administration to use any additional available dollars in place of the emergency short-term note proceeds as part of the FY 2021 Budget Update. The City recently received \$7.7 million in additional Coronavirus Aid, Relief, and Economic Security (CARES) Act dollars. This amount will be applied to cover budgeted expenses in place of the emergency short-term note secured in May. The remaining balance of \$2.5 million budgeted in the FY 2021 Budget Update will be repaid from the Economic Downturn Reserve if additional COVID related support dollars are not received.

As shown in the table below, the City's General Fund ended FY 2020 with a carryover amount of \$20.3 million including \$6.2 million net FY 2019 carryover. The table includes a breakdown of how the carryover was applied to reserves and one-time uses.

Application of FY 2020 Carryover Balance

Cash Basis Carryover Balance FY 2020			\$ 20,310,440
Uses of Carryover Balance			
Application of Stabilization Funds Policy:			
Less General Fund Carryover Balance (1.5% of operating revenue)			\$ 6,363,217
Less Transfers to Reserve Accounts:			
General Fund Contingency Account (2.00% of operating revenue)		\$ 5,676,785	
Economic Downturn Reserve (pledged for short-term note)	\$2,500,000		
Economic Downturn Reserve (additional waterfall amount)	\$ 311,948		
Economic Downturn Reserve Total (1.43% of operating revenue)		\$ 2,811,948	
Working Capital Reserve (8.36% of operating revenue)		\$ 2,729,245	
Total Reserve Transfer from Stabilization Funds Police	cy		\$ 11,217,978
Carryover Balance Less Total Applied to Stabilization Funds Police	ey		\$ 2,729,245
Less One-Time Uses:			
Police Violence Reduction Initiatives			\$ 1,000,000
Tuition Reimbursement			\$ 430,000
Merits and COLAs			\$ 675,000
Short Term Rental Contract			\$ 40,000
Housing Court Startup			\$ 100,000
COVID-19 Costs Health			\$ 339,245
COVID-19 Costs Recreation			\$ 95,000
CitiCable Video Playback System			\$ 50,000
Balance Available			\$

Uses of Carryover Balances

Application of Stabilization Funds Policy

The Government Finance Officers Association (GFOA) recommends that local governments establish a formal policy on the level of unrestricted fund balance that should be maintained in the General Fund. The City's Stabilization Funds Policy, approved by the City Council in 2015 and revised in 2019, references the GFOA's recommended two months of operating revenues, or 16.7%.

Per the Revised Stabilization Funds Policy and also setting aside dollars to cover the ORC Section 133-12 loan, the following transfers will be requested via ordinance: \$2.7 million transfer to the Working Capital Reserve, \$5.7 million to the General Fund Contingency Account and \$2.8 million to the Economic Downturn Reserve Account. Based on the policy, \$6.4 million will remain in the General Fund balance. Please note below that in FY 2019 the Emergency Reserve Account was rolled into the General Fund Contingency Account and a new Economic Downturn Reserve Account was created in accordance with the revised policy.

FY 2019 Balances after Close-out Adjustments

Annual Revenue	\$413,963,769		
Working Capital Reserve	\$32,068,572	7.75%	
General Fund Contingency Account	\$8,279,275	2.00%	
Economic Downturn Reserve	\$3,240,048	0.78%	
General Fund Carryover Balance (After Uses)_	\$6,209,457	1.50%	
Total Combined Reserves	\$49,797,352	12.03%	
Projected Balances FY 2020 After Proposed Transfers	1		
Annual Revenue		\$424,214,447	
Working Capital Reserve		\$35,447,902	8.36%
General Fund Contingency Account	* ***********************************	\$8,484,289	2.00%
Economic Downturn Reserve (pledged for short-term note) Economic Downturn Reserve (additional balance)	\$2,500,000 \$3,551,949		
Total Economic Downturn Reserve	φυ,υυ1,υ4υ	\$6,051,949	1.43%
General Fund Carryover Balance (After Uses)		\$6,363,217	1.50%
Total Combined Reserves (\$2.5 million pledged for short-term note)		\$56,347,357	13.28%

Overall combined reserves have increased from 12.03% in FY 2019 to 13.28% in FY 2020, an increase of 1.25%. The City of Cincinnati is committed to managing the City's operations in a prudent, responsible way through the adherence to management disciplines to ensure fiscal stability. One of those methods is the Stabilization Funds Policy. The City must plan for and be prepared to mitigate fluctuations in demand for services as well as changes in revenues influenced by the economy and budgetary decisions made by the State of Ohio and the federal government. The City must be prepared for unforeseen events that could result in additional expenditure requirements or loss of revenues by maintaining prudent levels of fund balance and reserves as set forth in the policy adopted in 2015 and revised in 2019. The GFOA's recommendation of 16.7% reserves is the appropriate level we are striving toward.

The rating agencies have emphasized the importance of maintaining appropriate reserves to ensure financial stability and to retain the current bond ratings. The Administration has committed to the rating agencies' plan to build the reserve balances each year until reaching the goal of 16.7% as recommended by the GFOA.

Carryover Uses

As part of the updated Stabilization Funds Policy, \$2,729,245 is available for one-time uses for FY 2021. Below are the Administration's recommendations on how to use these dollars with the highest priority to reduce the current spike in the crime in the City.

Violence Reduction Initiatives (\$1,000,000):

The Administration recommends funding for three programs to address the spike in crime:

- Police Visibility Overtime (PVO) (\$700,000) One of the most effective solutions to address short term spikes in crime is to have officer presence in the areas where crime has spiked.
 PVO would be strategically deployed to address the increase in crime to maintain a proactive presence to deter crime.
- Add One FTE District Attorney Position (\$100,000) The City Solicitor's Office currently allocates one full-time City prosecuting attorney to be a Special Assistant to the US Attorney's Office (SAUSA) focused on local law enforcement efforts to address gun violence. Funding an additional prosecuting attorney with the City Solicitor's Office would allow the City to double its efforts with two additional prosecuting attorneys working with the SAUSA and the U.S. Attorney's Office to combat and prosecute gun violence. Involvement by the City's attorneys in the federal effort strengthens and maintains the critical, working relationships between local and federal agencies.
- Safety Coordinators/Organizers Program (\$200,000) Reporting to the Division Manager of Criminal Justice Initiatives within the Office of the City Manager, Safety Coordinators/Organizers would be contractors that will lead collaborative efforts to improve safety and quality of life in priority neighborhoods, acting as a liaison between residents, community-based organizations, business owners, developers and police/prosecutors. The overarching goal is to integrate the resources of people and institutions which influence crime and perceptions within neighborhoods to uncover more strategic and effective remedies for safety problems and community engagement to ensure long-term and sustainable results.

Below is an explanation of additional high priority uses of the remaining FY 2020 Fund Balance:

- Tuition Reimbursement (\$430,000) The Fraternal Order of Police (FOP) was successful in an arbitration related to the elimination of tuition reimbursement for FY 2020. As a result, an additional need of \$330,000 is necessary to pay the FY 2020 tuition reimbursement costs and the projected need for FY 2021. This request also includes the remaining \$100,000 to be appropriated to a General Fund non-departmental account for all General Fund staff to be able to participate in the tuition reimbursement program.
- Reinstating Non-Represented Employees' Merit Pay and COLAs (\$675,000) The Approved FY 2021 Budget Update included a freeze of merit pay and cost-of-living-adjustments (COLAs) for all non-represented staff. This was the last item eliminated in the budget to balance and creates pay inequities within the City. Reinstating merit pay for Fiscal Year 2021 and a 2.0% COLA effective October 4, 2020 will create equity among the union and non-represented ranks.
- Short-Term Rental Contractual Services (\$40,000) The City implemented a Short-Term Rental Excise Tax and there is a need for an outside service to verify that all short-term rental owners are complying with the new laws. This service would provide the City with a list of all owners and confirm compliance.
- Housing Court Startup (\$100,000) The City continues to stand up the Housing Court function and funds were allocated in FY 2020 that were unspent. These additional funds would be used to continue the process with the goal of standing up the City function by the end of FY 2021.
- COVID-19 Expenditures, Health (\$339,000) Funds would be allocated to the Cincinnati Health Department to address any additional COVID-19 expenditures that are not funded with grant dollars and would include additional costs for contact tracing and testing.

- COVID-19 Expenditures, Recreation (\$95,000) The Cincinnati Recreation Commission (CRC) is offering access to the internet for students as part of full day camp services during the pandemic. The current internet service is not capable of handling the additional load so these funds would be used for investment in WIFI access at all recreation centers to allow students to attend school virtually.
- CitiCable Video Playback System, City Manager's Office (\$50,000) CitiCable is currently unable to program or broadcast its Public and Educations (P&E) Channels (Public, Education and Religion channels) due to equipment failure. The City of Cincinnati will need to procure a new Video Playback System.

2021 Pending Matters

There are several budget concerns for FY 2021 and beyond that are noteworthy. These include the following:

- COVID-19 Budget Impact Due to the downturn in income tax and other sources of revenues related to the COVID-19 pandemic, the Approved FY 2021 Budget Update was balanced but not structurally balanced due to the reliance on \$43.9 million in one-time funds, including a loan related to ORC Section 133.12 in the amount of \$10.2 million, Coronavirus Aid, Relief, and Economic Security (CARES) Act funding from the State of Ohio and Hamilton County in the amount of \$32.0 million, and one-time transfers of \$1.7 million. While the closeout process has identified funds to pay off the loan, there is still uncertainty as to additional dollars available for COVID-19 related unbudgeted expenditures. The Administration will monitor the situation closely but will likely need additional State and Federal dollars to assist with these unbudgeted expenditures during FY 2021.
- FY 2022 Projected Deficit The Approved FY 2021 Budget Update document includes a General Fund long-term financial forecast and shows a preliminary deficit of \$7.2 million for FY 2022. This assumes a 2% increase for personnel and a 10% increase for healthcare. If contract negotiations result in higher increases, the projected deficit will increase.
- Stabilization Funds The Stabilization Funds Policy, which was adopted by the City Council in June 2015 and amended in June 2019, directs specific amounts of funds to reserves based on estimated revenues. Specifically, the policy directive addresses four components: Working Capital Reserve, General Fund Contingency Account, Economic Downturn Reserve Account and the General Fund Carryover Balance. Overall, the Combined Reserves were increased from 12.03% to 13.28%.
- Ratings Agencies Moody's Investors Services' current assigned rating is Aa2 for the City's outstanding general obligation unlimited tax (GOULT) debt, and the rating is Aa3 on the City's outstanding non-tax revenue debt. The outlook is stable. Standard & Poor's Ratings Services' current assigned rating is AA for the City's long-term unlimited-tax general obligation (GO) bonds and an AA long-term rating on the City's non-tax revenue bonds. The outlook is stable.
- Income Tax It should be stressed that the City remains over reliant on income tax revenue. The FY 2021 Income Tax estimate includes a 10% increase for FY 2022. If income tax does not rebound as estimated, the deficit will increase for FY 2022.

Recommendation

The Administration requests this report be approved and filed and will request the accompanying Ordinance for approval.

c: Christopher A. Bigham, Assistant City Manager Karen Alder, Finance Director



September 10, 2020

TO: Mayor and Members of City Council

FROM: Paula Boggs Muething, Interim City Manager

SUBJECT: Department of Finance Reports for the Fiscal Year Ended June 30, 2020 (unaudited)

The following report provides an overview of the City of Cincinnati's financial condition for the fiscal year (FY) ending June 30, 2020. Final revenue and expenditures are compared against the estimates for the fiscal year. Revenues and expenditure trends are reviewed, followed by an explanation of the General Fund's year-end carryover balance.

General Fund 2020 Fiscal Year-End Balance

As shown in the summary table below, the City's General Fund ended FY 2020 with an actual carryover amount of \$20.3 million including \$6.2 million net FY 2019 carryover. This represents an increase in the FY 2020 carryover balance of \$14.1 million. This is primarily the result of revenues exceeding the estimate by \$9.2 million, the cancellation of \$1.9 million in prior year encumbrances, and expenditure savings of \$8.0 million primarily due to saving strategies implemented as a result of the COVID-19 pandemic.

General Fund Resources, Expenditures and Carryover (in thousands)

	FY 2020 Final Budget per CFS and After	FY 2020 Unaudited After FY2019	A 61
	FY2019 Close-out Adj.	Close-out Adj.	\$ Change
Resources:			
Revenues	\$415,033	\$424,214	\$9,181
Transfers In	\$205	\$205	\$0
Transfers In from Reserves	5,472	5,472	\$0
Total Resources	420,710	429,891	9,181
Expenditures:			
Operating Expenditures	408,128	400,143	(\$7,985)
Operating Expenditures related to 2019 close-out	(3,045)	(3,045)	\$0
Operating Expenditures net of 2019 close-out adjustments	405,083	397,098	(7,985)
Transfers Out net of 2019 close-out adjustments	20,604	20,604	0
Net Expenditures and Transfers Out	425,687	417,702	(7,985)
Operating Surplus/Deficit	(4,977)	12,189	17,166
Cancelled Prior Year Encumbrances	1,539	1,912	373
Net Surplus	(3,438)	14,101	17,539
Prior Year Carryover after FY2019 close-out adjustments	6,209	6,209	0
Cash Basis Carryover Balance FY2020	\$2,771	\$20,310	17,539

What follows is a brief explanation of resources received and expenditures that occurred throughout the year to achieve the ending FY 2020 carryover balance.

Total Resources

General Fund Revenues – Actual FY 2020 revenues of \$424.2 million were above revenue estimates of \$415.0 million by \$9.2 million, or 2.2%. Overall revenues ended just above the estimates due to strong income tax collections early in the fiscal year and continued positive collections in several other areas throughout the year. Below are factors that affected revenues:

Favorable Variances:

- Property Tax revenues were above the estimate by \$715k as the result of slightly higher assessed property values utilized by the County Auditor.
- Income Tax revenues exceeded estimates by \$8.2 million.
- Investment Income results were \$2.5 million better than expected due to a change in the portfolio structure during the year and higher than expected returns.
- License and Permit fees were \$1.3 million above the estimate primarily due to several large projects that were permitted early in the fiscal year.
- Building and Inspections' charges for services ended the year \$766k over the estimate.

Unfavorable Variances:

- Admission Tax revenue ended the year \$1.2 million below the estimate as a result of cancelled events in the last quarter of the fiscal year due to the COVID-19 pandemic.
- Fines, Forfeitures and Penalties ended \$1.6 million under the estimate due to fewer parking tickets and civil citations issued as a result of the pandemic.
- Local Government revenues were \$629k below the estimate as a result of decreased revenue collection from state General Revenue tax sources.
- Parking Meter revenue was \$1.5 million less than the estimate as a result of unanticipated closures, delays of the implementation of the valet program and the COVID-19 pandemic. Also, transfers from the Restricted Fund to the General Fund did not occur contributing to the negative variance.

Total Expenditures

Actual FY 2020 operating expenditures of \$400.1 million, which are a combination of actual expenditures and encumbrances, were less than the Approved FY 2020 Budget by \$8.0 million. This total includes \$3.0 million of one-time expenditures that were approved during FY 2020 but are not recurring annual expenditures. This savings is primarily due to strategies enacted as a response to the COVID-19 pandemic including the implementation of a Temporary Emergency Leave (TEL) program, a hiring freeze for all non-essential positions, and pay reductions for all Division 5 non-represented employees. These strategies were enacted to generate savings to offset expected revenue shortfalls caused by the pandemic. Also, non-personnel spending was scrutinized. Only critical purchases were approved, and certain contracts were amended to generate savings. This positive savings variance represented 2.0% of the total budgeted expenditures. Actual operating expenditures were less than FY 2019 actual expenditures by \$5.3 million due primarily to the savings strategies implemented as a result of the pandemic.

Cancelled Encumbrances

Cancelled encumbrances are prior year planned or anticipated expenditures that did not materialize into actual expenditures in the current fiscal year. Cancelled encumbrances effectively return resources back to the fund balance of the General Fund and thereby contribute to the carryover balance. The Finance Department reviewed prior year encumbrances with departments and cancelled some prior year encumbrances to achieve additional savings for FY 2020. In FY 2020, actual cancelled prior year encumbrances were \$1.9 million.

FY 2020 Final Reserve Balances

Reserve balances at June 30, 2020 are as follows:

Actual Balances FY 2020 As of June 30, 2020

Annual Revenue	\$424,214,473	
Working Capital Reserve	\$32,718,658	7.71%
General Fund Contingency Account	\$2,807,504	0.66%
Economic Downturn Reserve	\$3,240,000	0.76%
General Fund Carryover Balance (includes		
\$6.2 million from FY 2019)	\$20,310,440	4.79%
Combined Reserves	\$59,076,602	13.93%

Details related to the application of the City's stabilization funds policy and other potential one-time uses of carryover balance are contained in the FY 2020 Carryover to FY 2021 Report.

Finance Reports

In conjunction with this year-end report, submitted herewith are the following Department of Finance reports:

- 1. Statement of Revenue and Expenditures for the month ended June 30, 2020
- 2. Graph as of June 30, 2020 presenting the General Fund's Revenue, Expenditures and Encumbrances
- 3. Three-year comparisons of the June 30, 2020 Statement of Balances for General Fund
- 4. City Treasurer's Monthly Cash Reconciliation Reports for May and June 2020 and May and June monthly audit report of the accounts of the City Treasurer
- 5. Statement of Balances for all Funds as of June 30, 2020

By approval of this report, City Council appropriates the revenues received in the various restricted funds on the attached Statement of Balances and as stated in greater detail on the records maintained by the Department of Finance, Division of Accounts & Audits. Such revenues are to be expended in accordance with the purposes for which the funds were established.

Attachments

c: Christopher A. Bigham, Assistant City Manager Karen Alder, Director of Finance

				Current Year Actual vs. Forecast				Current Year Actual vs. Prior Year Actual			
AFTER CLOSE	Budgeted	Actual This Month	A Actual YTD	B Forecast YTD	A/B Actual vs. Forecast %	A-B Actual vs. Forecast \$Fav(Unfav)	C Actual Prior YTD	A/C Actual YTD vs. Prior YTD %	A-C Actual YTD vs. Prior YTD \$Fav(Unfav)		
GENERAL FUND - #050											
Revenue											
Taxes											
General Property Tax	28,988,000.00		29,702,671.39	28,988,000.00	2.47%	714,671.39	29,008,456.27	2.39%	694,215.12		
City Income Tax	289,500,000.00	20,758,181.29	297,701,386.62	289,500,000.00	2.83%	8,201,386.62	288,825,568.43	3.07%	8,875,818.19		
Admissions Taxes	6,007,600.00	22,377.00	4,843,780.09	6,007,600.00	-19.37%	(1,163,819.91)	6,002,260.43	-19.30%	(1,158,480.34)		
Short Term Rental Excise Tax	611,000.00	203.89	353,520.35	611,000.00	-42.14%	(257,479.65)			353,520.35		
Licenses & Permits	22,077,720.00	1,216,586.28	23,388,268.83	22,077,720.00	5.94%	1,310,548.83	20,372,247.25	14.80%	3,016,021.58		
Courts & Use of Money & Property											
Fines, Forfeitures, & Penalties	6,600,000.00	271,997.32	5,007,862.23	6,600,000.00	-24.12%	(1,592,137.77)	6,825,738.37	-26.63%	(1,817,876.14)		
Investment Income	5,000,000.00	3,355,317.40	7,514,547.98	5,000,000.00	50.29%	2,514,547.98	6,289,394.18	19.48%	1,225,153.80		
General Concessions, Rents, & Commission	485,000.00	9,309.64	55,948.98	485,000.00	-88.46%	(429,051.02)	152,166.84	-63.23%	(96,217.86)		
Revenue from Other Agencies											
Local Government	13,300,000.00	994,182.46	12,670,639.69	13,300,000.00	-4.73%	(629,360.31)	12,653,781.20	0.13%	16,858.49		
Estate Tax		2,058.03	2,058.03			2,058.03	348.04	491.32%	1,709.99		
Other	733,500.00	1,900.32	740,184.48	733,500.00	0.91%	6,684.48	62,112.51	1091.68%	678,071.97		
Casino	8,000,000.00		8,300,028.27	8,000,000.00	3.75%	300,028.27	8,289,205.05	0.13%	10,823.22		
Charges for Current Services											
General Government	10,505,500.00	174,784.46	11,152,366.00	10,505,500.00	6.16%	646,866.00	10,423,702.80	6.99%	728,663.20		
Police	3,012,000.00	51,814.65	2,621,614.29	3,012,000.00	-12.96%	(390,385.71)	3,295,136.53	-20.44%	(673,522.24)		
Buildings and Inspections	4,224,320.00	495,988.78	4,989,827.30	4,224,320.00	18.12%	765,507.30	4,329,266.98	15.26%	660,560.32		
Miscellaneous Charges	880,000.00	105,192.11	693,815.84	880,000.00	-21.16%	(186,184.16)	1,122,190.46	-38.17%	(428,374.62)		
Fire	8,927,000.00	632,140.69	9,412,863.06	8,927,000.00	5.44%	485,863.06	9,110,355.95	3.32%	302,507.11		
Parking Meter	4,031,600.00	(83,500.00)	2,567,688.00	4,031,600.00	-36.31%	(1,463,912.00)	3,588,600.00	-28.45%	(1,020,912.00)		
Miscellaneous Revenue	2,149,560.00	85,035.01	2,495,375.44	2,149,560.00	16.09%	345,815.44	3,613,237.51	-30.94%	(1,117,862.07)		
TOTAL GENERAL FUND REVENUE	415,032,800.00	28,093,569.33	424,214,446.87	415,032,800.00	2.21%	9,181,646.87	413,963,768.80	2.48%	10,250,678.07		
Appropriated Surplus	1,783,485.00		0.00				0.00				
Unappropriated Surplus	3,143,207.70 (a)	(5,597,316.37)	20,310,439.62				18,092,780.96	12.26%	2,217,658.66		
Expenditures	408,128,339.00	39,310,646.61	387,203,273.24				395,179,156.88	-2.02%	(7,975,883.64)		
Encumbrances			11,961,916.32				10,232,306.78	16.90%	1,729,609.54		

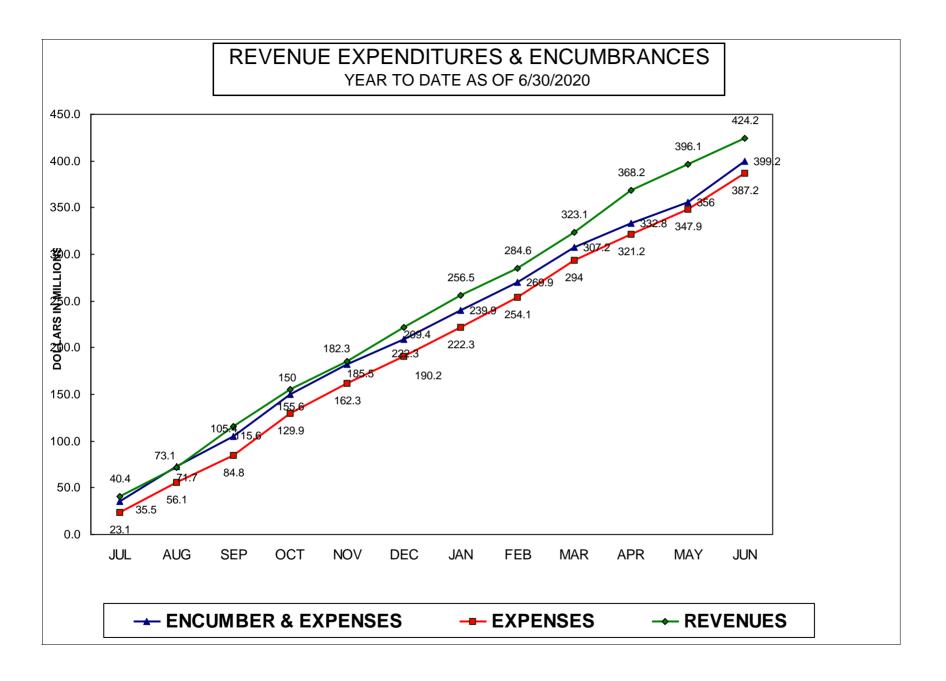
			AS OF J	UNE 30, 2020							
				Current Year Ac	tual vs. Forecast	,	Current Year Actual vs. Prior Year Actual				
AFTER CLOSE	Budgeted	Actual This Month	A Actual YTD	B Forecast YTD	A/B Actual vs. Forecast %	A-B Actual vs. Forecast \$Fav(Unfav)	C Actual Prior YTD	A/C Actual YTD vs. Prior YTD %	A-C Actual YTD vs. Prior YTD \$Fav(Unfav)		
WATER WORKS - #101											
Revenue	171,000,000.00	15,836,440.07	173,931,510.60	171,000,000.00	1.71%	2,931,510.60	163,639,901.97	6.29%	10,291,608.63		
Unappropriated Surplus	57,634,123.49 (b)	0.00	100,443,826.23				83,384,680.60	20.46%	17,059,145.63		
Expenditures	149,331,418.00	13,391,917.87	124,539,862.53				121,261,177.51	2.70%	3,278,685.02		
Encumbrances			6,581,945.33				5,536,960.16	18.87%	1,044,985.17		
PARKING FACILITIES - #102											
Revenue	7,901,500.00	667,675.23	6,926,009.86	7,901,500.00	-12.35%	(975,490.14)	11,697,643.13	-40.79%	(4,771,633.27)		
Appropriated Surplus	0.00		0.00				0.00				
Unappropriated Surplus	9,737,970.33 c)	0.00	9,884,555.39				10,241,204.54	-3.48%	(356,649.15)		
Expenditures	8,172,302.00	904,204.24	7,085,462.43				10,356,690.86	-31.59%	(3,271,228.43)		
Encumbrances			774,764.37				754,378.47	2.70%	20,385.90		
CONVENTION CENTER - #103											
Revenue	9,027,970.00	818,545.66	9,131,404.00	9,027,970.00	1.15%	103,434.00	10,370,106.90	-11.94%	(1,238,702.90)		
Appropriated Surplus	1,359,180.00		0.00				0.00				
Unappropriated Surplus	3,375,409.46 (d)	0.00	4,602,855.76				4,924,589.46	-6.53%	(321,733.70)		
Expenditures	10,387,150.00	1,306,770.20	8,667,933.51				9,121,899.72	-4.98%	(453,966.21)		
Encumbrances			581,453.52				40,000.00	1353.63%	541,453.52		
LUNKEN AIRPORT - #104											
Revenue	2,090,500.00	218,893.26	2,201,662.31	2,090,500.00	5.32%	111,162.31	2,171,674.45	1.38%	29,987.86		
Appropriated Surplus	89,740.00		0.00				0.00				
Unappropriated Surplus	2,875,044.12 (e)	(53,000.00)	2,235,778.75				1,696,049.11	31.82%	539,729.64		
Expenditures	2,314,646.00	143,375.96	1,985,018.99				1,814,050.44	9.42%	170,968.55		
Encumbrances			113,612.88				134,054.65	-15.25%	(20,441.77)		
MUNCIPAL GOLF - #105											
Revenue	5,900,000.00	1,794,668.31	5,875,394.84	5,900,000.00	-0.42%	(24,605.16)	5,488,727.90	7.04%	386,666.94		
Appropriated Surplus			0.00				0.00				
Unappropriated Surplus	837,785.95 (f)	0.00	1,455,596.86				827,592.77	75.88%	628,004.09		
Expenditures	5,560,760.00	739,384.52	5,232,784.20				5,896,858.48	-11.26%	(664,074.28)		
Encumbrances			24,799.73				58,821.09	-57.84%	(34,021.36)		
						'					

				Current Year Act	ual vs. Forecast		Current Yea	r Actual vs. Prio	or Year Actual
AFTER CLOSE	Budgeted	Actual This Month	A Actual YTD	B Forecast YTD	A/B Actual vs. Forecast %	A-B Actual vs. Forecast \$Fav(Unfav)	C Actual Prior YTD	A/C Actual YTD vs. Prior YTD	A-C Actual YTD vs. Prior YTD \$Fav(Unfav)
STORMWATER MANAGEMENT - #1	107								
Revenue	23,622,700.00	2,328,543.83	23,183,670.94	23,622,700.00	-1.86%	(439,029.06)	15,836,105.96	46.40%	7,347,564.98
Appropriated Surplus	164,410.00		0.00				0.00		
Unappropriated Surplus	4,032,085.04 (g)	0.00	4,939,809.30				5,423,294.80	-8.91%	(483,485.50)
Expenditures	23,837,460.00	2,029,168.73	21,964,251.30				17,124,322.49	28.26%	4,839,928.81
Encumbrances			1,504,046.01				1,388,157.89	8.35%	115,888.12
STREET CONSTRUCTION - #301									
Revenue	15,420,490.00	850,724.33	13,946,622.18	15,420,490.00	-9.56%	(1,473,867.82)	10,631,799.01	31.18%	3,314,823.17
Appropriated Surplus	422,750.00		0.00				0.00		
Unappropriated Surplus	2,034,520.33 (h)	0.00	2,514,954.51				2,254,762.35	11.54%	260,192.16
Expenditures	15,843,436.00	1,151,200.29	12,726,943.30				11,834,563.01	7.54%	892,380.29
Encumbrances			1,130,225.84				400,239.84	182.39%	729,986.00
INCOME TAX - INFRASTRUCTURE	#302								
Revenue	18,677,420.00	1,349,711.21	19,588,537.32	18,677,420.00	4.88%	911,117.32	19,203,030.49	2.01%	385,506.83
Appropriated Surplus	1,704,690.00		0.00				0.00		
Unappropriated Surplus	5,443,065.40 (i)	(209,500.00)	7,136,073.36				8,026,769.46	-11.10%	(890,696.10)
Expenditures	20,591,610.00	1,505,107.42	19,340,241.72				18,378,008.35	5.24%	962,233.37
Encumbrances			472,661.90				680,371.20	-30.53%	(207,709.30)
PARKING METER - #303									
Revenue	4,520,000.00	266,595.67	3,804,404.76	4,520,000.00	-15.83%	(715,595.24)			3,804,404.76
Unappropriated Surplus	0.00 (j)	0.00	(157,038.52)						(157,038.52)
Expenditures	4,493,440.00	298,460.36	3,812,971.41						3,812,971.41
Encumbrances			148,471.87						148,471.87
MOTOR VEHICLE - #306									
Revenue	3,200,000.00	169,347.96	2,637,072.07	3,200,000.00	-17.59%	(562,927.93)	2,875,878.41	-8.30%	(238,806.34)
Appropriated Surplus	521,810.00		0.00				0.00		
Unappropriated Surplus	653,740.79 (k)	0.00	693,965.67				1,189,705.52	-41.67%	(495,739.85)
Expenditures	3,721,810.00	463,421.59	3,091,171.85				3,598,811.95	-14.11%	(507,640.10)
Encumbrances			25,573.61				97,737.35	-73.83%	(72,163.74)

			7.0 0. 00	INL 30, 2020						
				Current Year Act	ual vs. Forecast		Current Year Actual vs. Prior Year Actual			
AFTER CLOSE	Budgeted	Actual This Month	A Actual YTD	B Forecast YTD	A/B Actual vs. Forecast %	A-B Actual vs. Forecast \$Fav(Unfav)	C Actual Prior YTD	A/C Actual YTD vs. Prior YTD %	A-C Actual YTD vs. Prior YTD \$Fav(Unfav)	
SAWYER POINT - #318										
Revenue	867,500.00	55,065.23	836,740.60	867,500.00	-3.55%	(30,759.40)	799,988.82	4.59%	36,751.78	
Appropriated Surplus	709,140.00		0.00				0.00			
Unappropriated Surplus	848,042.32 (1)	(773,000.00)	1,312,256.15				2,220,531.69	-40.90%	(908,275.54)	
Expenditures	1,576,640.00	143,198.87	984,611.57				776,593.85	26.79%	208,017.72	
Encumbrances			97,055.20				222,683.68	-56.42%	(125,628.48)	
RECREATION SPECIAL - #323										
Revenue	4,900,000.00	83,349.93	5,159,958.86	4,900,000.00	5.31%	259,958.86	5,339,030.13	-3.35%	(179,071.27)	
Appropriated Surplus	1,313,490.00		0.00				0.00			
Unappropriated Surplus	1,447,739.61 m)	0.00	3,263,595.53				2,700,620.10	20.85%	562,975.43	
Expenditures	6,213,490.00	726,021.93	4,525,163.44				4,601,447.28	-1.66%	(76,283.84)	
Encumbrances			132,429.50				161,940.67	-18.22%	(29,511.17)	
RIVERFRONT PARK - #329										
Revenue	1,143,000.00	34,528.10	1,054,365.01	1,143,000.00	-7.75%	(88,634.99)	841,306.96	25.32%	213,058.05	
Appropriated Surplus			0.00				0.00			
Unappropriated Surplus	3,594,476.30 (n)	0.00	3,711,846.34				3,531,055.26	5.12%	180,791.08	
Expenditures	1,013,880.00	285,703.16	865,378.78				237,228.48	264.79%	628,150.30	
Encumbrances			71,616.19				131,577.02	-45.57%	(59,960.83)	
HAZARD ABATEMENT - #347										
Revenue	915,000.00	55,381.06	647,941.66	915,000.00	-29.19%	(267,058.34)	1,106,109.75	-41.42%	(458,168.09)	
Appropriated Surplus	413,710.00		0.00				0.00			
Unappropriated Surplus	2,223,227.49 (o)	0.00	2,927,252.68				2,595,650.65	12.78%	331,602.03	
Expenditures	1,328,710.00	30,095.61	187,857.65				342,723.44	-45.19%	(154,865.79)	
Encumbrances			169,768.82				393,792.62	-56.89%	(224,023.80)	

			Current Year Actual vs. Forecast				Current Year Actual vs. Prior Year Actual			
AFTER CLOSE	Budgeted	Actual This Month	A Actual YTD	B Forecast YTD	A/B Actual vs. Forecast %	A-B Actual vs. Forecast \$Fav(Unfav)	C Actual Prior YTD	A/C Actual YTD vs. Prior YTD %	A-C Actual YTD vs. Prior YTD \$Fav(Unfav)	
BOND HILL ROSELAWN STAB #35	8									
Appropriated Surplus			0.00				0.00			
Unappropriated Surplus	501,467.53 (p)	0.00	351,467.53				400,000.00	-12.13%	(48,532.47)	
Expenditures	200,000.00		122,140.36				174,010.40	-29.81%	(51,870.04)	
Encumbrances			27,859.64				25,989.60	7.20%	1,870.04	
9-1-1 CELL PHONE FEES - #364										
Revenue	1,300,000.00		1,107,392.60	1,300,000.00	-14.82%	(192,607.40)	1,445,441.07	-23.39%	(338,048.47)	
Appropriated Surplus	47,090.00		0.00				0.00			
Unappropriated Surplus	621,439.85 (q)	0.00	434,023.91				634,918.84	-31.64%	(200,894.93)	
Expenditures	1,347,090.00	31,455.00	1,048,559.38				1,094,016.11	-4.16%	(45,456.73)	
Encumbrances			293,339.16				494,327.98	-40.66%	(200,988.82)	
SAFE AND CLEAN - #377										
Revenue	50,000.00		46,437.08	50,000.00	-7.13%	(3,562.92)	50,000.00	-7.13%	(3,562.92)	
Appropriated Surplus	500.00		0.00				0.00			
Unappropriated Surplus	69,597.10 r	0.00	66,034.18				65,034.30	1.54%	999.88	
Expenditures	50,500.00	575.56	10,575.56				16,487.31	-35.86%	(5,911.75)	
Encumbrances			39,924.44				33,512.69	19.13%	6,411.75	
HEALTH SERVICES - #395										
Revenue	23,174,000.00	1,060,758.16	20,261,040.65	23,174,000.00	-12.57%	(2,912,959.35)	20,605,502.79	-1.67%	(344,462.14)	
Appropriated Surplus	1,405,400.00		0.00				0.00			
Unappropriated Surplus	304,872.40 (s)	0.00	(600,565.95)				1,050,600.54	-157.16%	(1,651,166.49)	
Expenditures	24,579,400.00	2,216,165.16	21,823,156.93				22,386,708.49	-2.52%	(563,551.56)	
Encumbrances			748,791.93				1,033,760.10	-27.57%	(284,968.17)	

				Current Year Actual vs. Forecast			Current Year Actual vs. Prior Year Actual		
AFTER CLOSE	Budgeted	Actual This Month	A Actual YTD	B Forecast YTD	A/B Actual vs. Forecast %	A-B Actual vs. Forecast \$Fav(Unfav)	C Actual Prior YTD	A/C Actual YTD vs. Prior YTD %	A-C Actual YTD vs. Prior YTD \$Fav(Unfav)
CINCINNATI HEALTH DISTRICT - #	# 41 6								
Revenue	615,000.00	37,811.82	584,980.31	615,000.00	-4.88%	(30,019.69)			584,980.31
Appropriated Surplus	16,930,982.68		0.00				0.00		
Unappropriated Surplus	0.00 (t)	0.00	68,990.98						68,990.98
Expenditures	18,045,982.68	1,892,870.76	16,972,707.76						16,972,707.76
Encumbrances			126,756.25						126,756.25
CAGIS - #449									
Revenue	4,491,030.00	134,589.21	4,013,826.49	4,491,030.00	-10.63%	(477,203.51)	4,184,819.97	-4.09%	(170,993.48)
Appropriated Surplus	209,750.00		0.00				0.00		
Unappropriated Surplus	950,082.22 (u)	0.00	1,865,817.25				1,033,998.07	80.45%	831,819.18
Expenditures	4,700,780.00	250,587.62	3,192,024.95				3,381,603.47	-5.61%	(189,578.52)
Encumbrances			115,816.51				55,186.09	109.87%	60,630.42
STREETCAR OPERATIONS - #455									
Revenue	3,000,000.00	512,746.78	3,086,113.93	3,000,000.00	2.87%	86,113.93	2,400,444.30	28.56%	685,669.63
Appropriated Surplus	1,037,670.00		0.00				0.00		
Unappropriated Surplus	371,537.73 (v)	0.00	(16,908.13)				(77,206.67)	-78.10%	60,298.54
Expenditures	4,037,670.00	182,287.10	3,087,459.29				2,237,677.03	37.98%	849,782.26
Encumbrances			524,770.50				682,089.83	-23.06%	(157,319.33)
CLEAR - #457									
Revenue	5,188,280.00	729,345.48	3,565,210.62	5,188,280.00	-31.28%	(1,623,069.38)	3,699,734.73	-3.64%	(134,524.11)
Appropriated Surplus	165,860.00		0.00				0.00		
Unappropriated Surplus	880,862.53 w)	0.00	1,054,780.48				790,015.88	33.51%	264,764.60
Expenditures	5,354,140.00	280,327.20	3,347,599.61				3,206,427.35	4.40%	141,172.26
Encumbrances			209,553.06				358,209.82	-41.50%	(148,656.76)
INCOME TAX - TRANSIT - #759									
Revenue	56,157,260.00	4,067,931.38	57,780,094.29	56,157,260.00	2.89%	1,622,834.29	56,014,460.61	3.15%	1,765,633.68
Appropriated Surplus			0.00				0.00		
Unappropriated Surplus	8,304,856.87 (x)	0.00	10,240,124.31				8,401,758.27	21.88%	1,838,366.04
Expenditures	55,989,340.00	39,138.10	55,840,326.85				56,518,245.08	-1.20%	(677,918.23)
Encumbrances			4,500.00				8,000.00	-43.75%	(3,500.00)





Interdepartmental Correspondence Sheet

August 21, 2020

TO:

Mayor and Members of City Council

FROM:

Mark Ashworth, Finance Manager, Accounts & Audits

SUBJECT:

Audit of the City Treasurer's Report for the Month Ended May 31, 2020

In accordance with Article IX, Section 5, of the Administrative Code of the City of Cincinnati, the Finance Manager, Accounts and Audits has examined the Statement of the City Treasurer for the month ended May 31, 2020 and has found it to be correct.

We have on file certifications from banking institutions showing the amounts on deposit as of May 31, 2020.

Certified US Bank Balance Certified Fifth Third Bank Balance

Certified Fifth Third Bank Balance \$62,950,657.10
General Account Bank Balance Total

\$68,611,129.15

Adjusted for:

Outstanding Checks

Net Deposits in Transit Reconciling Items (\$13,416,947.49) \$1,601,907.99

\$503,490.07

\$5,660,472.05

(\$11,311,549.43)

City of Cincinnati Treasurer's Balance

\$57,299,579.72

Parking System Facilities

Certified Fifth Third Bank Balance

\$61,314.15

Adjusted for:

Net Deposits in Transit

(\$45,842.86) \$0.00

Outstanding Checks Interest

(\$286.80)

Reconciling Items

(\$1,889.39)

(\$48,019.05)

City of Cincinnati Treasurer's Balance

\$13,295.10

Retirement System

Certified US Bank Balance

\$19,497,266.52

Adjustment for:

Outstanding Checks

(\$212,050.10) \$1,328,052.86

Net Deposit in Transit Reconciling Items

(\$0.01)

\$1,116,002.75

City of Cincinnati Treasurer's Balance

\$20,613,269.27



June 23, 2020

To: Mayor and Members of City Council

From: Nicole D. Lee, City Treasure

Subject: There is transmitted herewith the report of the City Treasurer's Office, at May 31, 2020 submitted in accordance with Section 301-17 of the Cincinnati Municipal Code.

Cash on hand and in the bank to the credit of the following:

CASH ON HAND IN THE BANK:

General Account	\$57,299,579.72
Parking System Facilities Account	13,295.10
Retirement System Account	20,613,269.27
Total Treasury Balances	\$77,926,144.09

Investments, in the custody of the City Treasurer, to the credit of the following:

SECURITIES OF CITY OF CINCINNATI

Beginning Investments	\$1,049,024,774.03
Purchases	20,000,000.00
Maturities	(17,500,000.00)
Ending Investments	\$1,051,524,774.03

Attachment

GENERAL ACCOUNT			
Treasury Balance, April 30, 2020	\$104,084,053.10		
Receipts	83,193,420.76		
Investment Maturities	17,500,000.00		
Subtotal	\$204,777,473.86		
Disbursements	(167,477,894.14)		
Investment Purchases	20,000,000.00		
Treasury Balance	\$57,299,579.72		
Add Outstanding Checks	13,416,947.49		
Add Deposits in transit from bank	1,144,207.41		
Less Deposit in transit to bank	(2,746,115.40)		
Add/Less Reconciling items	(503,490.07)		
Bank Balance, May 31, 2020	\$68,611,129.15		
DADVING SYSTEM FACILITIES ACCOUNT			
PARKING SYSTEM FACILITIES ACCOUNT Treasury Balance, April 30, 2020	\$9,558.43		
	• •		
Receipts Subtotal	241,631.93		
Disbursements	251,190.36		
	(237,895.26)		
Treasury Balance Add Deposits in transit from bank	\$13,295.10 46,207.37		
Less Deposits in transit to bank	(364.51)		
Add/Less Reconciling items	2,176.19		
Bank Balance, May 31, 2020	\$61,314.15		
Daine Balairoo, may 01, 2020	ψο1,σ14.10		
RETIREMENT SYSTEM ACCOUNT			
Treasury Balance, April 30, 2020	\$21,550,573.00		
Receipts	16,662,623.91		
Subtotal	38,213,196.91		
Disbursements	(17,599,927.64)		
Treasury Balance	\$20,613,269.27		
Add Outstanding Checks	212,050.10		
Add Deposits in transit from bank	5,091.62		
Less Deposits in transit to bank	(1,333,144.48)		
Add/Less Reconciling items	0.01		
Bank Balance, May 31, 2020	\$19,497,266.52		
IMPREST PAYROLL ACCOUNTS			
Deposited in Bank			
1,083 Checks and 13,713 Direct Deposits issued during			
the month of May, 2020.	\$42,454,622.30		
the month of way, 2020.	Ψ12,101,022.00		
IMPREST INCOME TAX ACCOUNT			
Deposited in Bank			
1,010 checks issued during			
the month of May, 2020.	\$1,233,187.58		
	Ţ.,200,101.00		



Interdepartmental Correspondence Sheet

August 21, 2020

TO:

Mayor and Members of City Council

FROM:

Mark Ashworth, Finance Manager, Accounts & Audits

SUBJECT:

Audit of the City Treasurer's Report for the Month Ended June 30, 2020

In accordance with Article IX, Section 5, of the Administrative Code of the City of Cincinnati, the Finance Manager, Accounts and Audits has examined the Statement of the City Treasurer for the month ended June 30, 2020 and has found it to be correct.

We have on file certifications from banking institutions showing the amounts on deposit as of June 30, 2020.

Certified US Bank Balance \$406,063.67 Certified Fifth Third Bank Balance \$78,394,998.75

General Account Bank Balance Total \$78,801,062.42

Adjusted for:

Outstanding Checks (\$10,247,267.84) Net Deposits in Transit \$2,460,026.87

Reconciling Items \$503,470.88 (\$7,283,770.09)

City of Cincinnati Treasurer's Balance \$71,517,292.33

Parking System Facilities

Certified Fifth Third Bank Balance \$182,021.68

Adjusted for:

Net Deposits in Transit \$0.00 Outstanding Checks \$0.00 Interest (\$2.23)

Reconciling Items <u>\$281.00</u> \$278.77

City of Cincinnati Treasurer's Balance \$182,300.45

Retirement System

Certified US Bank Balance

\$21,232,805.76

Adjustment for:

Outstanding Checks

(\$190,129.55) \$767,879.89

Net Deposit in Transit Reconciling Items

\$0.00

\$577,750.34

City of Cincinnati Treasurer's Balance

\$21,810,556.10



August 4, 2020

To: Mayor and Members of City Council

From: Nicole D. Lee, City Treasure

Subject: There is transmitted herewith the report of the City Treasurer's Office, at June 30, 2020 submitted in accordance with Section 301-17 of the Cincinnati Municipal Code.

Cash on hand and in the bank to the credit of the following:

CASH ON HAND IN THE BANK:

General Account	\$71,517,292.33
Parking System Facilities Account	182,300.45
Retirement System Account	21,810,556.10
Total Treasury Balances	\$93,510,148.88

Investments, in the custody of the City Treasurer, to the credit of the following:

SECURITIES OF CITY OF CINCINNATI

Beginning Investments	\$1,051,524,774.03
Purchases	130,000,000.00
Maturities	(100,087,569.00)
Ending Investments	\$1,081,437,205.03

Attachment

Treasury Balance, May 31, 2020 Receipts Investment Maturities Subtotal Disbursements Investment Purchases Treasury Balance Add Outstanding Checks Add Deposits in transit from bank Less Deposit in transit to bank Add/Less Reconciling items Bank Balance, June 30, 2020	\$57,299,579.72 199,912,568.43 100,087,569.00 \$357,299,717.15 (415,782,424.82) 130,000,000.00 \$71,517,292.33 10,247,267.84 2,362,623.22 (4,822,650.09) (503,470.88) \$78,801,062.42
PARKING SYSTEM FACILITIES ACCOUNT	
Treasury Balance, May 31, 2020	\$13,295.10
Receipts	440,223.97
Subtotal	453,519.07
Disbursements Treasury Palance	(271,218.62) \$182,200,45
Treasury Balance Add Deposits in transit from bank	\$182,300.45 0.00
Less Deposits in transit to bank	0.00
Add/Less Reconciling items	(278.77)
Bank Balance, June 30, 2020	\$182,021.68
RETIREMENT SYSTEM ACCOUNT Treasury Balance, May 31, 2020 Receipts Subtotal	\$20,613,269.27 18,100,161.34 38,713,430.61
Disbursements	(16,902,874.51)
Treasury Balance	\$21,810,556.10
Add Outstanding Checks	190,129.55
Add Deposits in transit from bank	595,210.37
Less Deposits in transit to bank Add/Less Reconciling items	(1,363,090.26)
Bank Balance, June 30, 2020	\$21,232,805.76
	ΨΕ1,ΕΘΕ,ΘΘΘ.1 Θ
IMPREST PAYROLL ACCOUNTS Deposited in Bank 1,100 Checks and 14,322 Direct Deposits issued during the month of June, 2020.	\$47,891,457.48
IMPREST INCOME TAX ACCOUNT Deposited in Bank 638 checks issued during	
the month of June, 2020.	\$1,948,681.12
·	

CITY OF CINCINNATI

Statement of Balances Analysis

June 2018, 2019, 2020

Fund 050		Appropriat	ions	Expenditures Year-to-Date					
	2018	2019	2020	2018	%	2019	%	2020	%
City Council	2,058,050	2,145,290	2,025,717	2,044,906	99.4%	2,131,912	99.4%	2,024,280	99.9%
Mayor	725,516	838,422	881,445	720,104	99.3%	759,926	90.6%	758,134	86.0%
Clerk of Council	685,011	661,767	646,706	598,373	87.4%	612,649	92.6%	589,480	91.2%
ETS	5,433,103	5,806,346	6,191,170	5,352,319	98.5%	5,733,482	98.7%	6,140,826	99.2%
City Manager	19,902,065	19,834,830	24,127,934	18,058,083	90.7%	17,832,141	89.9%	18,919,289	78.4%
Law	6,993,696	7,550,317	7,495,410	6,732,328	96.3%	7,117,953	94.3%	7,152,059	95.4%
Human Resources	1,780,012	1,775,595	1,956,106	1,719,376	96.6%	1,533,973	86.4%	1,677,105	85.7%
Finance	7,029,003	6,977,302	6,976,353	6,045,173	86.0%	6,198,564	88.8%	5,713,883	81.9%
Comm. Development	8,503,252	9,368,089	7,752,257	6,845,690	80.5%	6,730,680	71.8%	6,811,875	87.9%
City Planning	735,137	639,781	521,680	675,597	91.9%	541,096	84.6%	510,920	97.9%
Citizen's Complaint Authority	647,107	660,442	624,531	566,767	87.6%	643,982	97.5%	582,307	93.2%
Recreation	15,445,458	16,120,435	15,414,894	14,833,690	96.0%	15,730,362	97.6%	14,911,888	96.7%
Parks	9,113,624	8,662,985	8,810,785	8,525,812	93.6%	8,163,706	94.2%	7,148,481	81.1%
Buildings & Inspections	9,763,531	9,914,665	9,649,007	8,747,808	89.6%	9,610,942	96.9%	9,515,626	98.6%
Police	139,082,503	148,358,323	158,415,101	137,696,294	99.0%	147,135,556	99.2%	156,726,163	98.9%
Transportation/Engineering	3,135,315	2,864,735	2,319,085	2,798,869	89.3%	2,575,229	89.9%	1,929,691	83.2%
Public Services	17,083,045	15,717,462	14,545,499	16,456,077	96.3%	15,263,741	97.1%	13,434,783	92.4%
Public Health	16,928,292	16,553,513	0	16,765,670	99.0%	16,363,697	98.9%	0	#Num!
Fire	113,140,789	119,885,292	122,255,436	112,257,214	99.2%	118,210,014	98.6%	119,738,483	97.9%
Economic Inclusion	1,096,500	971,235	850,375	988,115	90.1%	933,041	96.1%	844,631	99.3%
Departmental	379,281,009	395,306,826	391,459,491	368,428,265	97.1%	383,822,647	97.1%	375,129,905	95.8%
Non-Departmental	18,622,200	13,825,890	16,668,848	16,481,889	88.5%	11,356,509	82.1%	12,073,369	72.4%
Total	397,903,209	409,132,716	408,128,339	384,910,154	96.7%	395,179,157	96.6%	387,203,273	94.9%
Encumbrances				11,016,152		10,232,307		11,961,916	
Total commitments				395,926,306		405,411,464		399,165,190	

Friday, August 21, 2020

Comments on Expenditures:

050 RUN DATE: 08/04/2020 RUN TIME: 13.40.42

CITY OF CINCINNATI - DEPARTMENT OF FINANCE DIVISION OF ACCOUNTS AND AUDITS STATEMENT OF BALANCES - FUND SUMMARY APPROPRIATED FUNDS

PRIOR YEAR BALANCES AS OF 06 / 30 / 2020 PGM ID: CFSFA103

A	ORIGINAL UTHORIZATION	ADJUSTED AUTHORIZATION	EXPENDITURES AMOUNT	UNEXPENDED BALANCE	ENCUMBRANCE AMOUNT	UNENCUMBERED BALANCE	PRE-ENCUMBERED AMOUNT
050 General FUND	.00	10,898,263.89	8,243,458.63	2,654,805.26	895,719.83	1,759,085.43	.00
101 Water Works FUND	.00	6,426,895.74	2,326,777.17	4,100,118.57	1,618,675.68	2,481,442.89	.00
102 Parking System Fa	acilities FUN .00	D 1,035,214.96	439,692.99	595,521.97	.00	595,521.97	.00
103 Convention-Expos.	ition Center	FUND 40,000.00	.00	40,000.00	.00	40,000.00	.00
104 General Aviation	FUND .00	184,886.67	120,771.16	64,115.51	.00	64,115.51	.00
105 Municipal Golf F	.00	58,821.09	28,113.91	30,707.18	19,857.00	10,850.18	.00
107 Stormwater Manage	ement FUND .00	1,967,024.83	1,627,726.40	339,298.43	208,135.19	131,163.24	.00
151 Bond Retirement	- City FUND	111,865.07	31,600.32	80,264.75	.00	80,264.75	.00
301 Street Const Main	ntenance & Re	P FUND 463,799.67	217,832.45	245,967.22	.00	245,967.22	.00
302 Income Tax Infra	structure FUN .00	742,043.85	402,370.78	339,673.07	129,277.69	210,395.38	.00
303 Parking Meter FUI	.00	.00	.00	.00	.00	.00	.00
306 Municipal Motor V	Vehicle Lic T .00	'x FUND 97,737.35	71,465.07	26,272.28	2,657.00	23,615.28	.00
318 Sawyer Point FUN	.00	222,683.68	113,033.05	109,650.63	.00	109,650.63	.00
323 Recreation Specia	.00	161,940.67	101,331.16	60,609.51	.00	60,609.51	.00
329 Cincinnati River	front Park FU .00	144,572.69	81,151.65	63,421.04	.00	63,421.04	.00
347 Hazard Abatement	.00	475,003.29	165,848.45	309,154.84	267,868.00	41,286.84	.00
358 Bond Hill Rosela	.00	ion & Revitaliza 127,457.13	ation Operation: 25,989.60	s FUND 101,467.53	.00	101,467.53	.00
364 911 Cell Phone Fo	.00	506,137.98	464,706.97	41,431.01	7,820.00	33,611.01	.00
377 Citizen Safety F0 →	.00	51,343.04	37,422.92	13,920.12	8,857.32	5,062.80	.00

RUN DATE: 08/04/2020 RUN TIME: 13.40.42

CITY OF CINCINNATI - DEPARTMENT OF FINANCE DIVISION OF ACCOUNTS AND AUDITS STATEMENT OF BALANCES - FUND SUMMARY APPROPRIATED FUNDS

PRIOR YEAR BALANCES AS OF 06 / 30 / 2020

	ORIGINAL AUTHORIZATION	ADJUSTED AUTHORIZATION	EXPENDITURES AMOUNT	UNEXPENDED BALANCE	ENCUMBRANCE AMOUNT	UNENCUMBERED BALANCE	PRE-ENCUMBERED AMOUNT
395 Community Healt	th Center FUND	1,138,795.02	479,123.16	659,671.86	.00	659,671.86	.00
449 Cinti Area Geog	graphic Info Sy .00	rs FUND 714,772.45	108,363.63	606,408.82	480,574.67	125,834.15	.00
455 Streetcar Opera	ations FUND .00	682,139.53	597,395.13	84,744.40	.00	84,744.40	.00
457 CLEAR FUND	.00	414,979.40	138,267.46	276,711.94	.00	276,711.94	.00
701 Metropolitan Se			115,895,223.29	138,349,997.78	3,853,314.20	134,496,683.58	.00
759 Income Tax Trai	nsit FUND	11,098.60	8,000.00	3,098.60	.00	3,098.60	.00

PGM ID: CFSFA103

RUN DATE: 08/04/2020 RUN TIME: 13.40.58 CITY OF CINCINNATI - DEPARTMENT OF FINANCE DIVISION OF ACCOUNTS AND AUDITS STATEMENT OF BALANCES - FUND SUMMARY APPROPRIATED FUNDS

CURRENT YEAR BALANCES
AS OF 06 / 30 / 2020

	ORIGINAL AUTHORIZATION	ADJUSTED AUTHORIZATION	EXPENDITURES AMOUNT	UNEXPENDED BALANCE	ENCUMBRANCE AMOUNT	UNENCUMBERED BALANCE	PRE-ENCUMBERED AMOUNT
050 General FUND							
PERCENT EXPENDED:		408,128,339.00 EXPENDED AND E			11,961,916.32 98.0	7,985,558.81	.00

PGM ID: CFSFA103

101 RUN DATE: 08/04/2020

RUN TIME: 13.40.58

CITY OF CINCINNATI - DEPARTMENT OF FINANCE

DIVISION OF ACCOUNTS AND AUDITS STATEMENT OF BALANCES - FUND SUMMARY

APPROPRIATED FUNDS CURRENT YEAR BALANCES

URRENT YEAR BALANCES
AS OF 06 / 30 / 2020

ORIGINAL ADJUSTED EXPENDITURES UNEXPENDED ENCUMBRANCE UNENCUMBERED PRE-ENCUMBERED AUTHORIZATION AUTHORIZATION AMOUNT BALANCE AMOUNT BALANCE AMOUNT 101 Water Works FUND 149,413,970.00 149,331,418.00 124,539,862.53 24,791,555.47 6,581,945.33 18,209,610.14 .00 PERCENT EXPENDED: 83.4 PERCENT EXPENDED AND ENCUMBERED: 87.8

PGM ID: CFSFA103

RUN DATE: 08/04/2020 RUN TIME: 13.40.58 CITY OF CINCINNATI - DEPARTMENT OF FINANCE DIVISION OF ACCOUNTS AND AUDITS STATEMENT OF BALANCES - FUND SUMMARY APPROPRIATED FUNDS

CURRENT YEAR BALANCES
AS OF 06 / 30 / 2020

	ORIGINAL	ADJUSTED	EXPENDITURES	UNEXPENDED	ENCUMBRANCE	UNENCUMBERED :	PRE-ENCUMBERED
	AUTHORIZATION	AUTHORIZATION	AMOUNT	BALANCE	AMOUNT	BALANCE	AMOUNT
102 Parking System PERCENT EXPENDED:	7,451,370.00	TD 8,172,302.00 "EXPENDED AND E			774,764.37	312,075.20	.00

PGM ID: CFSFA103

RUN DATE: 08/04/2020 RUN TIME: 13.40.58 CITY OF CINCINNATI - DEPARTMENT OF FINANCE DIVISION OF ACCOUNTS AND AUDITS STATEMENT OF BALANCES - FUND SUMMARY APPROPRIATED FUNDS

CURRENT YEAR BALANCES
AS OF 06 / 30 / 2020

	ORIGINAL AUTHORIZATION	ADJUSTED AUTHORIZATION	EXPENDITURES AMOUNT	UNEXPENDED BALANCE	ENCUMBRANCE AMOUNT	UNENCUMBERED BALANCE	PRE-ENCUMBERED AMOUNT
103 Convention-Exp	9,637,150.00	FUND 10,387,150.00 C EXPENDED AND E			581,453.52 9.0	1,137,762.97	.00

PGM ID: CFSFA103

RUN DATE: 08/04/2020 RUN TIME: 13.40.58 CITY OF CINCINNATI - DEPARTMENT OF FINANCE DIVISION OF ACCOUNTS AND AUDITS STATEMENT OF BALANCES - FUND SUMMARY

APPROPRIATED FUNDS
CURRENT YEAR BALANCES
AS OF 06 / 30 / 2020

	ORIGINAL AUTHORIZATION	ADJUSTED AUTHORIZATION	EXPENDITURES AMOUNT	UNEXPENDED BALANCE	ENCUMBRANCE AMOUNT	UNENCUMBERED : BALANCE	PRE-ENCUMBERED AMOUNT
104 General Aviation	on FUND						
	2,180,240.00	2,314,646.00	1,985,018.99	329,627.01	113,612.88	216,014.13	.00
PERCENT EXPENDED:	85.8 PERCENT	EXPENDED AND E	NCUMBERED:	9	0.7		

PGM ID: CFSFA103

RUN DATE: 08/04/2020 RUN TIME: 13.40.58 CITY OF CINCINNATI - DEPARTMENT OF FINANCE DIVISION OF ACCOUNTS AND AUDITS STATEMENT OF BALANCES - FUND SUMMARY APPROPRIATED FUNDS

CURRENT YEAR BALANCES
AS OF 06 / 30 / 2020

	ORIGINAL AUTHORIZATION	ADJUSTED AUTHORIZATION	EXPENDITURES AMOUNT	UNEXPENDED BALANCE	ENCUMBRANCE AMOUNT	UNENCUMBERED : BALANCE	PRE-ENCUMBERED AMOUNT
105 Municipal Golf	FUND						
	5,560,760.00	5,560,760.00	5,232,784.20	327,975.80	24,799.73	303,176.07	.00
PERCENT EXPENDED:	94.1 PERCENT	EXPENDED AND E	NCUMBERED:	9	4.5		

PGM ID: CFSFA103

RUN DATE: 08/04/2020 RUN TIME: 13.40.58 CITY OF CINCINNATI - DEPARTMENT OF FINANCE DIVISION OF ACCOUNTS AND AUDITS STATEMENT OF BALANCES - FUND SUMMARY APPROPRIATED FUNDS

CURRENT YEAR BALANCES
AS OF 06 / 30 / 2020

	ORIGINAL AUTHORIZATION	ADJUSTED AUTHORIZATION	EXPENDITURES AMOUNT	UNEXPENDED BALANCE	ENCUMBRANCE AMOUNT	UNENCUMBERED 1 BALANCE	PRE-ENCUMBERED AMOUNT
107 Stormwater Man	23,787,110.00	23,837,460.00 EXPENDED AND E			1,504,046.01 9 4.4	1,346,753.32	.00

PGM ID: CFSFA103

151 RUN DATE: 08/04/2020

RUN TIME: 13.40.58

CITY OF CINCINNATI - DEPARTMENT OF FINANCE DIVISION OF ACCOUNTS AND AUDITS

STATEMENT OF BALANCES - FUND SUMMARY

APPROPRIATED FUNDS CURRENT YEAR BALANCES

AS OF 06 / 30 / 2020 UNEXPENDED ORIGINAL ADJUSTED EXPENDITURES ENCUMBRANCE

UNENCUMBERED PRE-ENCUMBERED AUTHORIZATION AUTHORIZATION AMOUNT BALANCE AMOUNT BALANCE AMOUNT

PGM ID: CFSFA103

PAGE:

151 Bond Retirement - City FUND 129,220,550.00 129,220,550.00 78,813,550.01 50,406,999.99 212,372.52 50,194,627.47 .00

PERCENT EXPENDED: 61.0 PERCENT EXPENDED AND ENCUMBERED: 61.2

RUN DATE: 08/04/2020 RUN TIME: 13.40.58 CITY OF CINCINNATI - DEPARTMENT OF FINANCE DIVISION OF ACCOUNTS AND AUDITS STATEMENT OF BALANCES - FUND SUMMARY

MENT OF BALANCES - FUND SUMMARY APPROPRIATED FUNDS

CURRENT YEAR BALANCES
AS OF 06 / 30 / 2020

ORIGINAL ADJUSTED EXPENDITURES AMOUNT UNEXPENDED BALANCE AMOUNT UNEXPENDED BALANCE AMOUNT UNEXPENDED BALANCE AMOUNT UNEXPENDED BALANCE AMOUNT

301 Street Const Maintenance & Rep FUND
15,843,240.00 15,843,436.00 12,726,943.30 3,116,492.70 1,130,225.84 1,986,266.86 .00
PERCENT EXPENDED: 80.3 PERCENT EXPENDED AND ENCUMBERED: 87.5

PGM ID: CFSFA103

9

RUN DATE: 08/04/2020 RUN TIME: 13.40.58 CITY OF CINCINNATI - DEPARTMENT OF FINANCE DIVISION OF ACCOUNTS AND AUDITS

STATEMENT OF BALANCES - FUND SUMMARY APPROPRIATED FUNDS

CURRENT YEAR BALANCES
AS OF 06 / 30 / 2020

ORIGINAL	ADJUSTED	EXPENDITURES	UNEXPENDED	ENCUMBRANCE	UNENCUMBERED :	PRE-ENCUMBERED
HORIZATION	AUTHORIZATION	AMOUNT	BALANCE	AMOUNT	BALANCE	AMOUNT
382,110.00			1,254,541.13	472,661.90	781,879.23	

PGM ID: CFSFA103

RUN DATE: 08/04/2020 RUN TIME: 13.40.58

CITY OF CINCINNATI - DEPARTMENT OF FINANCE DIVISION OF ACCOUNTS AND AUDITS STATEMENT OF BALANCES - FUND SUMMARY APPROPRIATED FUNDS

CURRENT YEAR BALANCES
AS OF 06 / 30 / 2020

	ORIGINAL AUTHORIZATION	ADJUSTED AUTHORIZATION	EXPENDITURES AMOUNT	UNEXPENDED BALANCE	ENCUMBRANCE AMOUNT	UNENCUMBERED BALANCE	PRE-ENCUMBERED AMOUNT
303 Parking Meter		4,493,440.00	3 812 971 41	680,468.59	148,471.87	531,996.72	.00
PERCENT EXPENDED:	, ,	EXPENDED AND EL			8.2	331,330.72	.00

PGM ID: CFSFA103

RUN DATE: 08/04/2020 RUN TIME: 13.40.58 CITY OF CINCINNATI - DEPARTMENT OF FINANCE DIVISION OF ACCOUNTS AND AUDITS STATEMENT OF BALANCES - FUND SUMMARY APPROPRIATED FUNDS

CURRENT YEAR BALANCES
AS OF 06 / 30 / 2020

	ORIGINAL AUTHORIZATION	ADJUSTED AUTHORIZATION	EXPENDITURES AMOUNT	UNEXPENDED BALANCE	ENCUMBRANCE AMOUNT	UNENCUMBERED I BALANCE	PRE-ENCUMBERED AMOUNT
306 Municipal Moto	3,721,810.00	3,721,810.00		630,638.15	25,573.61	605,064.54	.00
PERCENT EXPENDED:	83.1 PERCENT	EXPENDED AND EL	NCUMBERED:	8	3.7		

PGM ID: CFSFA103

RUN DATE: 08/04/2020 RUN TIME: 13.40.58 CITY OF CINCINNATI - DEPARTMENT OF FINANCE DIVISION OF ACCOUNTS AND AUDITS STATEMENT OF BALANCES - FUND SUMMARY APPROPRIATED FUNDS

CURRENT YEAR BALANCES
AS OF 06 / 30 / 2020

	ORIGINAL AUTHORIZATION	ADJUSTED AUTHORIZATION	EXPENDITURES AMOUNT	UNEXPENDED BALANCE	ENCUMBRANCE AMOUNT	UNENCUMBERED : BALANCE	PRE-ENCUMBERED AMOUNT
318 Sawyer Point F		1,576,640.00	984,611.57	592,028.43	97,055.20	494.973.23	.00
PERCENT EXPENDED:		EXPENDED AND EN	,		97,055.20 8.6	494,973.23	.00

PGM ID: CFSFA103

RUN DATE: 08/04/2020 RUN TIME: 13.40.58 CITY OF CINCINNATI - DEPARTMENT OF FINANCE DIVISION OF ACCOUNTS AND AUDITS STATEMENT OF BALANCES - FUND SUMMARY APPROPRIATED FUNDS

CURRENT YEAR BALANCES
AS OF 06 / 30 / 2020

	ORIGINAL AUTHORIZATION	ADJUSTED AUTHORIZATION	EXPENDITURES AMOUNT	UNEXPENDED BALANCE	ENCUMBRANCE AMOUNT	UNENCUMBERED BALANCE	PRE-ENCUMBERED AMOUNT
323 Recreation Spe							
PERCENT EXPENDED:		6,213,490.00 EXPENDED AND EL			132,429.50 5.0	1,555,897.06	.00

PGM ID: CFSFA103

RUN DATE: 08/04/2020 RUN TIME: 13.40.58 CITY OF CINCINNATI - DEPARTMENT OF FINANCE DIVISION OF ACCOUNTS AND AUDITS STATEMENT OF BALANCES - FUND SUMMARY APPROPRIATED FUNDS

CURRENT YEAR BALANCES
AS OF 06 / 30 / 2020

	ORIGINAL AUTHORIZATION	ADJUSTED AUTHORIZATION	EXPENDITURES AMOUNT	UNEXPENDED BALANCE	ENCUMBRANCE AMOUNT	UNENCUMBERED BALANCE	PRE-ENCUMBERED AMOUNT
329 Cincinnati Riv		ND 1,013,880.00	865,378.78	148,501.22	71,616.19	76,885.03	.00
PERCENT EXPENDED:	85.4 PERCENT	EXPENDED AND EI	NCUMBERED:	9.	2.4	•	

PGM ID: CFSFA103

RUN DATE: 08/04/2020 RUN TIME: 13.40.58

CITY OF CINCINNATI - DEPARTMENT OF FINANCE DIVISION OF ACCOUNTS AND AUDITS

STATEMENT OF BALANCES - FUND SUMMARY APPROPRIATED FUNDS

CURRENT YEAR BALANCES
AS OF 06 / 30 / 2020

	ORIGINAL AUTHORIZATION	ADJUSTED AUTHORIZATION	EXPENDITURES AMOUNT	UNEXPENDED BALANCE	ENCUMBRANCE AMOUNT	UNENCUMBERED : BALANCE	PRE-ENCUMBERED AMOUNT
347 Hazard Abateme	1,033,610.00	1,328,710.00	,		169,768.82	971,083.53	.00
PERCENT EXPENDED:	14.1 PERCENT	'EXPENDED AND EN	ICUMBERED:	2	6.9		

PGM ID: CFSFA103

RUN DATE: 08/04/2020 RUN TIME: 13.40.58 CITY OF CINCINNATI - DEPARTMENT OF FINANCE DIVISION OF ACCOUNTS AND AUDITS

STATEMENT OF BALANCES - FUND SUMMARY APPROPRIATED FUNDS

CURRENT YEAR BALANCES
AS OF 06 / 30 / 2020

	ORIGINAL AUTHORIZATION	ADJUSTED AUTHORIZATION	EXPENDITURES AMOUNT	UNEXPENDED BALANCE	ENCUMBRANCE AMOUNT	UNENCUMBERED DE BALANCE	PRE-ENCUMBERED AMOUNT
358 Bond Hill Rose:	200,000.00		122,140.36	77,859.64	27,859.64 5.0	50,000.00	.00

PGM ID: CFSFA103

RUN DATE: 08/04/2020 RUN TIME: 13.40.58 CITY OF CINCINNATI - DEPARTMENT OF FINANCE
DIVISION OF ACCOUNTS AND AUDITS
STATEMENT OF BALANCES - FUND SUMMARY
APPROPRIATED FUNDS
CURRENT WARD DALANCES

PGM ID: CFSFA103 PAGE: 18

CURRENT YEAR BALANCES
AS OF 06 / 30 / 2020

	ORIGINAL AUTHORIZATION	ADJUSTED AUTHORIZATION	EXPENDITURES AMOUNT	UNEXPENDED BALANCE	ENCUMBRANCE AMOUNT	UNENCUMBERED I BALANCE — -	PRE-ENCUMBERED AMOUNT
364 911 Cell Phone							
PERCENT EXPENDED:		1,347,090.00 'EXPENDED AND E		298,530.62 9 .	293,339.16 9.6	5,191.46	.00

RUN DATE: 08/04/2020

RUN TIME: 13.40.58

CITY OF CINCINNATI - DEPARTMENT OF FINANCE DIVISION OF ACCOUNTS AND AUDITS STATEMENT OF BALANCES - FUND SUMMARY

APPROPRIATED FUNDS
CURRENT YEAR BALANCES
AS OF 06 / 30 / 2020

	ORIGINAL AUTHORIZATION	ADJUSTED AUTHORIZATION	EXPENDITURES AMOUNT	UNEXPENDED BALANCE	ENCUMBRANCE AMOUNT	UNENCUMBERED BALANCE	PRE-ENCUMBERED AMOUNT
377 Citizen Safety	FUND 50,500.00	50,500.00	10,575.56	39,924.44	39,924.44	.00	.00
PERCENT EXPENDED:	,	EXPENDED AND EN	. ,	- · · · ·	0.0	.00	.00

PGM ID: CFSFA103

RUN DATE: 08/04/2020 RUN TIME: 13.40.58

CITY OF CINCINNATI - DEPARTMENT OF FINANCE DIVISION OF ACCOUNTS AND AUDITS STATEMENT OF BALANCES - FUND SUMMARY APPROPRIATED FUNDS CURRENT YEAR BALANCES AS OF 06 / 30 / 2020

PGM ID: CFSFA103 PAGE: 20

ORIGINAL	ADJUSTED	EXPENDITURES	UNEXPENDED	ENCUMBRANCE	UNENCUMBERED	PRE-ENCUMBERED AMOUNT
AUTHORIZATION	AUTHORIZATION	AMOUNT	BALANCE	AMOUNT	BALANCE	
395 Community Health Center FUND						

24,579,400.00 24,579,400.00 21,823,087.07 2,756,312.93 748,791.93 2,007,521.00 PERCENT EXPENDED: 88.8 PERCENT EXPENDED AND ENCUMBERED: 91.8

.00

416 RUN DATE: 08/04/2020

RUN TIME: 13.40.58

CITY OF CINCINNATI - DEPARTMENT OF FINANCE

DIVISION OF ACCOUNTS AND AUDITS STATEMENT OF BALANCES - FUND SUMMARY

APPROPRIATED FUNDS CURRENT YEAR BALANCES

AS OF 06 / 30 / 2020 ORIGINAL ADJUSTED EXPENDITURES UNEXPENDED ENCUMBRANCE UNENCUMBERED PRE-ENCUMBERED AUTHORIZATION AUTHORIZATION AMOUNT BALANCE AMOUNT BALANCE

416 CIncinnati Health District FUND

17,323,040.00 18,045,982.68 17,820,215.76 225,766.92 126,756.25 99,010.67 .00

PGM ID: CFSFA103

PAGE: 21

AMOUNT

PERCENT EXPENDED: 98.7 PERCENT EXPENDED AND ENCUMBERED: 99.5

RUN DATE: 08/04/2020 RUN TIME: 13.40.58 CITY OF CINCINNATI - DEPARTMENT OF FINANCE DIVISION OF ACCOUNTS AND AUDITS STATEMENT OF BALANCES - FUND SUMMARY

APPROPRIATED FUNDS

CURRENT YEAR BALANCES

AS OF 06 / 30 / 2020

AUTHORIZATION AUTHORIZATION EXPENDED BALANCE UNEXPENDED BALANCE AMOUNT ENCUMBERED BALANCE AMOUNT UNEXPENDED BALANCE AMOUNT

449 Cinti Area Geographic Info Sys FUND
4,700,780.00 4,700,780.00 3,192,024.95 1,508,755.05 115,816.51 1,392,938.54 .00

PERCENT EXPENDED: 67.9 PERCENT EXPENDED AND ENCUMBERED: 70.4

PGM ID: CFSFA103

RUN DATE: 08/04/2020 RUN TIME: 13.40.58 CITY OF CINCINNATI - DEPARTMENT OF FINANCE DIVISION OF ACCOUNTS AND AUDITS STATEMENT OF BALANCES - FUND SUMMARY

APPROPRIATED FUNDS
CURRENT YEAR BALANCES
AS OF 06 / 30 / 2020

ORIGINAL ADJUSTED EXPENDITURES UNEXPENDED ENCUMBRANCE UNENCUMBERED PRE-ENCUMBERED AUTHORIZATION AUTHORIZATION AMOUNT BALANCE AMOUNT BALANCE AMOUNT 455 Streetcar Operations FUND 3,501,670.00 4,037,670.00 3,087,459.29 950,210.71 524,770.50 425,440.21 .00 89.5 76.5 PERCENT EXPENDED AND ENCUMBERED: PERCENT EXPENDED:

PGM ID: CFSFA103

RUN DATE: 08/04/2020 RUN TIME: 13.40.58 CITY OF CINCINNATI - DEPARTMENT OF FINANCE DIVISION OF ACCOUNTS AND AUDITS STATEMENT OF BALANCES - FUND SUMMARY

APPROPRIATED FUNDS
CURRENT YEAR BALANCES
AS OF 06 / 30 / 2020

	ORIGINAL AUTHORIZATION	ADJUSTED AUTHORIZATION	EXPENDITURES AMOUNT	UNEXPENDED BALANCE	ENCUMBRANCE AMOUNT	UNENCUMBERED BALANCE	PRE-ENCUMBERED AMOUNT
457 CLEAR FUND	E 254 140 00	5,354,140.00	3,347,599.61	2,006,540.39	200 552 06	1,796,987.33	.00
PERCENT EXPENDED:		5,354,140.00 EXPENDED AND E			209,553.06 5.4	1,/90,98/.33	.00

PGM ID: CFSFA103

RUN DATE: 08/04/2020 RUN TIME: 13.40.58 CITY OF CINCINNATI - DEPARTMENT OF FINANCE
DIVISION OF ACCOUNTS AND AUDITS
STATEMENT OF BALANCES - FUND SUMMARY

APPROPRIATED FUNDS
CURRENT YEAR BALANCES
AS OF 06 / 30 / 2020

ORIGINAL ADJUSTED EXPENDITURES UNEXPENDED AUTHORIZATION AUTHORIZATION AMOUNT BALANCE

NEXPENDED ENCUMBRANCE BALANCE AMOUNT UNENCUMBERED PRE-ENCUMBERED BALANCE AMOUNT

PGM ID: CFSFA103

25

PAGE:

.00

701 Metropolitan Sewer District FUND

217,700,000.00 217,700,000.00 85,701,735.47 131,998,264.53 31,119,771.68 100,878,492.85

PERCENT EXPENDED: 39.4 PERCENT EXPENDED AND ENCUMBERED: 53.7

RUN DATE: 08/04/2020

RUN TIME: 13.40.58

0

CITY OF CINCINNATI - DEPARTMENT OF FINANCE DIVISION OF ACCOUNTS AND AUDITS STATEMENT OF BALANCES - FUND SUMMARY

APPROPRIATED FUNDS
CURRENT YEAR BALANCES
AS OF 06 / 30 / 2020

	ORIGINAL AUTHORIZATION	ADJUSTED AUTHORIZATION	EXPENDITURES AMOUNT	UNEXPENDED BALANCE	ENCUMBRANCE AMOUNT	UNENCUMBERED BALANCE	PRE-ENCUMBERED AMOUNT
759 Income Tax Tra		55,989,340.00	55.840.326.85	149,013.15	4,500.00	144,513.15	.00
PERCENT EXPENDED:		EXPENDED AND E		. ,	9.7	111,313.13	.00

PGM ID: CFSFA103

RUN DATE: 08/04/2020

RUN TIME: 13.41.52

CITY OF CINCINNATI - DEPARTMENT OF FINANCE

PGM ID: CFSFA104

PAGE:

DIVISION OF ACCOUNTS AND AUDITS

STATEMENT OF BALANCES APPROPRIATED FUNDS AS OF 06 / 30 / 2020

ORIGINAL ADJUSTED EXPENDITURES UNEXPENDED ENCUMBRANCE UNENCUMBERED PRE-ENCUMBERED FY FND AGY OBJT AUTHORIZATION AUTHORIZATION AMOUNT BALANCE AMOUNT BALANCE AMOUNT 301 Street Const Maintenance & Rep FUND 250 Dept Of Public Services 253 Div Of Neighborhood Operations 2016 301 253 7200 .00 4,759.83 .00 4,759.83 .00 4,759.83 .00 DIVISION TOTALS: .00 4,759.83 .00 4,759.83 .00 4,759.83 .00 DEPARTMENT TOTALS: .00 4,759.83 .00 4,759.83 .00 4,759.83 .00 PERCENT EXPENDED: PERCENT EXPENDED AND ENCUMBERED: .0 .0 759 Income Tax Transit FUND 230 Dept Of Transportation & Engin 232 Div Of Transportation Planning 2016 759 232 7200 3,098.60 3,098.60 3,098.60 .00 .00 .00 .00 DIVISION TOTALS: .00 3,098.60 .00 3,098.60 .00 3,098.60 .00 .00 DEPARTMENT TOTALS: 3,098.60 .00 3,098.60 .00 3,098.60 .00 PERCENT EXPENDED: PERCENT EXPENDED AND ENCUMBERED: .0 - 0 050 General FUND 110 Department Of Law 111 Civil 2017 050 111 7200 .00 1,352.30 .00 1,352.30 .00 1,352.30 .00 DIVISION TOTALS: 1,352.30 1,352.30 1,352.30 .00 .00 .00 .00 DEPARTMENT TOTALS: .00 1,352.30 .00 1,352.30 .00 1,352.30 .00 PERCENT EXPENDED AND ENCUMBERED: PERCENT EXPENDED: .0 .0 130 Department Of Finance 136 Finance, Income Tax 2017 050 136 7200 .00 6,013.51 6,013.51 .00 .00 .00 .00 DIVISION TOTALS: .00 6,013.51 6,013.51 .00 .00 .00 .00 DEPARTMENT TOTALS: .00 6,013.51 6,013.51 .00 .00 .00 .00 PERCENT EXPENDED: 100.0 PERCENT EXPENDED AND ENCUMBERED: 100.0 220 Open 222 Department Of Police 2017 050 222 7300 .00 420.24 .00 420.24 .00 420.24 .00 DIVISION TOTALS: .00 420.24 .00 420.24 .00 420.24 .00 DEPARTMENT TOTALS: .00 420.24 .00 420.24 .00 420.24 .00 PERCENT EXPENDED: .0 PERCENT EXPENDED AND ENCUMBERED: .0 950 Miscellaneous Accounts 957 Mayor's Office Obligations 2017 050 957 7200 .00 5,000.00 5,000.00 .00 .00 .00 .00 DIVISION TOTALS: .00 5,000.00 5,000.00 .00 .00 .00 .00 DEPARTMENT TOTALS: .00 5,000.00 5,000.00 .00 .00 .00 .00 PERCENT EXPENDED: 100.0 PERCENT EXPENDED AND ENCUMBERED: 100.0

101 301 RUN DATE: 08/04/2020

RUN TIME: 13.41.52

CITY OF CINCINNATI - DEPARTMENT OF FINANCE

DIVISION OF ACCOUNTS AND AUDITS STATEMENT OF BALANCES

APPROPRIATED FUNDS

AS OF 06 / 30 / 2020

PGM ID: CFSFA104

FY FND AGY OBJT	ORIGINAL AUTHORIZATION	ADJUSTED AUTHORIZATION	EXPENDITURES AMOUNT	UNEXPENDED BALANCE	ENCUMBRANCE AMOUNT	UNENCUMBERED BALANCE	PRE-ENCUMBERED AMOUNT
101 Water Works FUN 300 Department Of Wa							
301 Water Works, Bus							
2017 101 301 7200	.00	2,868.40	.00	2,868.40	.00	2,868.40	.00
DIVISION TOTALS:	.00	2,868.40	.00	2,868.40	.00	2,868.40	.00
304 Water Works, Div	Of Distribution	on					
2017 101 304 7200	.00	72,688.02	8,908.80	63,779.22	63,779.22	.00	.00
DIVISION TOTALS:	.00	72,688.02	8,908.80	63,779.22	63,779.22	.00	.00
305 Div Of Wtr Quali	ty & Treatment						
2017 101 305 7200	.00	33,100.00	.00	33,100.00	.00	33,100.00	.00
DIVISION TOTALS:	.00	33,100.00	.00	33,100.00	.00	33,100.00	.00
DEPARTMENT TOTALS: PERCENT EXPENDED:	.00 8.2 PERCENT E	108,656.42 EXPENDED AND ENC	8,908.80 UMBERED:	99,747.62	63,779.22 66.9	35,968.40	.00
107 Stormwater Mana	gement FUND						
310 Open							
311 Stormwater Manag		F00 471 07	402 110 07	16 261 00	0.0	16 261 00	0.0
2017 107 311 7200 2017 107 311 7300	.00	509,471.07 636.69	493,110.07	16,361.00 636.69	.00	16,361.00 636.69	.00
DIVISION TOTALS:	.00	510,107.76	493,110.07	16,997.69	.00 .00	16,997.69	.00
		-	-	-		-	
DEPARTMENT TOTALS: PERCENT EXPENDED: 9	.00 6.7 PERCENT E	510,107.76 EXPENDED AND ENC	493,110.07 UMBERED:	16,997.69	.00 96.7	16,997.69	.00
151 Bond Retirement							
130 Department Of Fi							
134 Finance, Treasur 2017 151 134 7200		56,150.00	.00	56,150.00	.00	56,150.00	.00
DIVISION TOTALS:	.00	56,150.00 56,150.00	.00 .00	56,150.00	.00 .00	56,150.00	.00 .00
		56 150 00	22	56 150 00	22	56 150 00	.00
DEPARTMENT TOTALS: PERCENT EXPENDED:	.00 .0 PERCENT E	56,150.00 EXPENDED AND ENC	.00 UMBERED:	56,150.00	.00	56,150.00	.00
301 Street Const Ma	intenance & Rep	FUND					
250 Dept Of Public S	ervices						
252 Traffic And Road							
2017 301 252 7200	.00	8,800.00	.00	8,800.00	.00	8,800.00	.00
DIVISION TOTALS:	.00	8,800.00	.00	8,800.00	.00	8,800.00	.00
253 Div Of Neighborh							
2017 301 253 7200	.00	50,000.00	.00	50,000.00	.00	50,000.00	.00
DIVISION TOTALS:	.00	50,000.00	.00	50,000.00	.00	50,000.00	.00
DEPARTMENT TOTALS:	.00	58,800.00	.00	58,800.00	.00	58,800.00	.00
PERCENT EXPENDED:	.0 PERCENT E	EXPENDED AND ENC	JMBERED:		.0		

RUN DATE: 08/04/2020

RUN TIME: 13.41.52

CITY OF CINCINNATI - DEPARTMENT OF FINANCE

DIVISION OF ACCOUNTS AND AUDITS

STATEMENT OF BALANCES APPROPRIATED FUNDS

AS OF 06 / 30 / 2020

PGM ID: CFSFA104

ORIGINAL FY FND AGY OBJT AUTHORIZATION		ENDITURES AMOUNT	UNEXPENDED BALANCE	ENCUMBRANCE AMOUNT	UNENCUMBERED BALANCE	PRE-ENCUMBERED AMOUNT
302 Income Tax Infrastructure FUN 250 Dept Of Public Services 251 Office Of The Director	D					
2017 302 251 7400 .00	30,320.00	.00	30,320.00	.00	30,320.00	.00
DIVISION TOTALS: .00	30,320.00	.00	30,320.00	.00	30,320.00	.00
255 Div Of City Facility Mgmt						
2017 302 255 7300 .00	433.92	.00	433.92	.00	433.92	.00
DIVISION TOTALS: .00	433.92	.00	433.92	.00	433.92	.00
DEPARTMENT TOTALS: .00 PERCENT EXPENDED: .0 PERCENT	30,753.92 EXPENDED AND ENCUMBER	.00	30,753.92	.00	30,753.92	.00
329 Cincinnati Riverfront Park FU 200 Department Of Parks						
202 Parks, Operations & Facility M 2017 329 202 7200 .00		.00	4 021 12	.00	4,021.12	.00
DIVISION TOTALS: .00	-,	.00	4,021.12 4,021.12	.00 .00	4,021.12	.00 .00
DIVISION TOTALS:	4,021.12	.00	4,021.12	.00	4,021.12	.00
203 Parks, Adm & Program Services						
2017 329 203 7200 .00	,	.00	2,450.00	.00	2,450.00	.00
DIVISION TOTALS: .00	2,450.00	.00	2,450.00	.00	2,450.00	.00
DEPARTMENT TOTALS: .00		.00	6,471.12	.00	6,471.12	.00
PERCENT EXPENDED: .0 PERCENT	EXPENDED AND ENCUMBER	PED:		.0		
347 Hazard Abatement Fund FUND 210 Dept Of Bldgs & Inspections 212 Bldg & Inspections, Licenses &	Permits					
2017 347 212 7200 .00		.00	20,121.67	.00	20,121.67	.00
DIVISION TOTALS: .00	20,121.67	.00	20,121.67	.00	20,121.67	.00
DEPARTMENT TOTALS: .00 PERCENT EXPENDED: .0 PERCENT	20,121.67 EXPENDED AND ENCUMBER	.00 RED:	20,121.67	.00	20,121.67	.00
364 911 Cell Phone Fees FUND 220 Open 223 Emergency Communications						
2017 364 223 7200 .00		.00	11,810.00	.00	11,810.00	.00
DIVISION TOTALS: .00	11,810.00	.00	11,810.00	.00	11,810.00	.00
DEPARTMENT TOTALS: .00 PERCENT EXPENDED: .0 PERCENT	11,810.00 EXPENDED AND ENCUMBER	.00	11,810.00	.00	11,810.00	.00

RUN DATE: 08/04/2020

RUN TIME: 13.41.52

CITY OF CINCINNATI - DEPARTMENT OF FINANCE

DIVISION OF ACCOUNTS AND AUDITS

STATEMENT OF BALANCES APPROPRIATED FUNDS

AS OF 06 / 30 / 2020

PGM ID: CFSFA104

4

PAGE:

ORIGINAL ADJUSTED EXPENDITURES UNEXPENDED ENCUMBRANCE UNENCUMBERED PRE-ENCUMBERED FY FND AGY OBJT AUTHORIZATION AUTHORIZATION AMOUNT BALANCE AMOUNT BALANCE AMOUNT 395 Health Services FUND 260 Department Of Public Health 265 Primary Health Care - H.C. 2017 395 265 7200 .00 24,362.81 32.25 24,330.56 .00 24,330.56 .00 2017 395 265 7300 .00 290.17 .00 290.17 .00 290.17 .00 DIVISION TOTALS: .00 32.25 24,620.73 .00 .00 24,652.98 24,620.73 DEPARTMENT TOTALS: .00 24,652.98 32.25 24,620.73 .00 24,620.73 .00 PERCENT EXPENDED: PERCENT EXPENDED AND ENCUMBERED: . 1 . 1 449 Cinti Area Geographic Info Sys FUND 090 Enterprise Technology Solution 091 Enterprise Technology Solutions 2017 449 091 7200 .00 516,506.34 57,311.20 459,195.14 459,195.14 .00 .00 2017 449 091 7300 .00 1,950.97 .00 1,950.97 1,950.97 .00 . 00 DIVISION TOTALS: .00 518,457.31 57,311.20 461,146.11 459,195.14 1,950.97 .00 .00 57,311.20 461,146.11 .00 DEPARTMENT TOTALS: 518,457.31 459,195.14 1,950.97 PERCENT EXPENDED: 11.1 PERCENT EXPENDED AND ENCUMBERED: 99.6 455 Streetcar Operations FUND 080 SORTA 081 SORTA Operations 2017 455 081 7200 49.70 49.70 49.70 .00 .00 .00 .00 DIVISION TOTALS: .00 49.70 .00 49.70 .00 49.70 .00 DEPARTMENT TOTALS: .00 49.70 .00 49.70 .00 49.70 .00 PERCENT EXPENDED: .0 PERCENT EXPENDED AND ENCUMBERED: .0 457 CLEAR FUND 090 Enterprise Technology Solution 091 Enterprise Technology Solutions .00 2017 457 091 7200 14,545.62 .00 14,545.62 .00 14,545.62 .00 2017 457 091 7300 .00 2,285.00 .00 2,285.00 .00 2,285.00 .00 .00 1,999.00 2017 457 091 7400 .00 1,999.00 1,999.00 .00 .00 DIVISION TOTALS: .00 18,829.62 18,829.62 .00 18,829.62 .00 .00 DEPARTMENT TOTALS: 18,829.62 .00 18,829.62 .00 18,829.62 .00 PERCENT EXPENDED AND ENCUMBERED: .0 PERCENT EXPENDED: .0 701 Metropolitan Sewer District FUND 430 MSD Div Of Wastewater Admin 431 MSD Division of Information Technology 2017 701 431 7200 .00 102,736.29 .00 102,736.29 .00 102,736.29 . 00 DIVISION TOTALS: .00 102,736.29 .00 102,736.29 .00 102,736.29 .00 DEPARTMENT TOTALS: .00 102,736.29 .00 102,736.29 .00 102,736.29 .00 PERCENT EXPENDED: .0 PERCENT EXPENDED AND ENCUMBERED: .0

701 944 RUN DATE: 08/04/2020 RUN TIME: 13.41.52

CITY OF CINCINNATI - DEPARTMENT OF FINANCE

DIVISION OF ACCOUNTS AND AUDITS STATEMENT OF BALANCES

STATEMENT OF BALANCES APPROPRIATED FUNDS

AS OF 06 / 30 / 2020

PGM ID: CFSFA104

FY FND AGY OBJT	ORIGINAL AUTHORIZATION	ADJUSTED AUTHORIZATION	EXPENDITURES AMOUNT	UNEXPENDED BALANCE	ENCUMBRANCE AMOUNT	UNENCUMBERED BALANCE	PRE-ENCUMBERED AMOUNT
940 Govt'Al & Prof'Al							
944 General Fund Over		1 044 645 04	0.0	1 044 645 04	060 760 47	002 005 45	0.0
2017 701 944 7200 DIVISION TOTALS:	.00 .00	1,244,645.94 1,244,645.9 4		1,244,645.94 1,244,645.94	260,760.47 260,760.47	983,885.47 983,885.47	.00 .00
DEPARTMENT TOTALS:	.00	1,244,645.94	.00	1,244,645.94	260,760.47	983,885.47	.00
PERCENT EXPENDED:		EXPENDED AND EN		_,,	21.0	,	
980 Capital Outlay Ac							
982 Office & Technica		20 564 50	0.0	20 564 50	0.0	20 564 50	0.0
2017 701 982 7600	.00	39,564.50		39,564.50	.00	39,564.50	.00
DIVISION TOTALS:	.00	39,564.50	.00	39,564.50	.00	39,564.50	.00
DEPARTMENT TOTALS:	.00	39,564.50	.00	39,564.50	.00	39,564.50	.00
PERCENT EXPENDED:	.0 PERCENT E	EXPENDED AND EN	CUMBERED:		.0		
OFO Gamana I HIND							
050 General FUND 090 Enterprise Techno	ology Solution						
091 Enterprise Techno		5					
2018 050 091 7300	.00	3,455.98	.00	3,455.98	.00	3,455.98	.00
DIVISION TOTALS:	.00	3,455.98		3,455.98	.00	3,455.98	.00
DEPARTMENT TOTALS:	.00	2 455 00	.00	2 455 00	.00	2 455 00	.00
PERCENT EXPENDED:		3,455.98 EXPENDED AND EN		3,455.98	.0	3,455.98	.00
100 Office Of The Cit	ty Manager						
101 City Manager's Of							
2018 050 101 7200	.00	4,733.34	3,786.67	946.67	.00	946.67	.00
2018 050 101 7300	.00	684.61		684.61	.00	684.61	.00
DIVISION TOTALS:	.00	5,417.95	3,786.67	1,631.28	.00	1,631.28	.00
104 Office Of Enviror	nmental Qualiti	ies					
2018 050 104 7200	.00	36,081.45		27,533.59	.00	27,533.59	.00
DIVISION TOTALS:	.00	36,081.45	8,547.86	27,533.59	.00	27,533.59	.00
DEPARTMENT TOTALS:	.00	41,499.40	12,334.53	29,164.87	.00	29,164.87	.00
PERCENT EXPENDED: 29		EXPENDED AND EN			29.7		
110 Department Of Lav	v						
111 Civil		0.040.00		0 040 00			
2018 050 111 7200	.00	3,240.00		3,240.00	.00	3,240.00	.00
DIVISION TOTALS:	.00	3,240.00	.00	3,240.00	.00	3,240.00	.00
DEPARTMENT TOTALS:	.00	3,240.00	.00	3,240.00	.00	3,240.00	.00
PERCENT EXPENDED:	.0 PERCENT E	EXPENDED AND EN	CUMBERED:		.0		
120 Department Of Hur	man Resources						
121 Department Of Hur							
2018 050 121 7200	.00	4,000.00	4,000.00	.00	.00	.00	.00
DIVISION TOTALS:	.00	4,000.00		.00	.00	.00	.00
DEPARTMENT TOTALS:	.00	4,000.00	4,000.00	.00	.00	.00	.00
PERCENT EXPENDED: 100		EXPENDED AND EN	•	.00	100.0	.00	.00
					-		

050 134 RUN DATE: 08/04/2020

RUN TIME: 13.41.52

CITY OF CINCINNATI - DEPARTMENT OF FINANCE

PGM ID: CFSFA104

PAGE:

DIVISION OF ACCOUNTS AND AUDITS
STATEMENT OF BALANCES

APPROPRIATED FUNDS
AS OF 06 / 30 / 2020

ORIGINAL ADJUSTED EXPENDITURES UNEXPENDED ENCUMBRANCE UNENCUMBERED PRE-ENCUMBERED FY FND AGY OBJT AUTHORIZATION AUTHORIZATION AMOUNT BALANCE AMOUNT BALANCE AMOUNT 130 Department Of Finance 134 Finance, Treasury 2018 050 134 7200 .00 4,000.00 .00 4,000.00 .00 4,000.00 .00 DIVISION TOTALS: .00 4,000.00 .00 4,000.00 .00 4,000.00 .00 136 Finance, Income Tax 2018 050 136 7200 .00 4,766.89 4,766.89 .00 .00 .00 .00 2018 050 136 7400 .00 44,930.00 .00 44,930.00 44,930.00 .00 .00 DIVISION TOTALS: .00 49,696.89 4,766.89 44,930.00 44,930.00 .00 .00 137 Finance, Purchasing 2018 050 137 7200 .00 128,906.25 1,285.35 127,620.90 127,620.90 .00 .00 2018 050 137 7400 .00 787.01 787.01 787.01 .00 . 00 . 0.0 DIVISION TOTALS: .00 129,693.26 1,285.35 127,620.90 787.01 128,407.91 .00 DEPARTMENT TOTALS: .00 183,390.15 6,052.24 177,337.91 172,550.90 4,787.01 .00 PERCENT EXPENDED: 3.3 PERCENT EXPENDED AND ENCUMBERED: 97.4 160 Community Developmt 161 Comm Dvlp, Office Of The Director 2018 050 161 7200 .00 1,586.00 1,586.00 .00 1,586.00 .00 .00 2018 050 161 7400 .00 .00 32,500.00 32,217.00 283.00 283.00 .00 DIVISION TOTALS: .00 34,086.00 32,217.00 1,869.00 .00 1,869.00 .00 162 Comm Dvlp, Division Of Housing Devel 2018 050 162 7400 . 00 9,200,00 .00 9,200,00 .00 .00 9,200.00 DIVISION TOTALS: .00 9,200.00 9,200.00 .00 .00 9,200.00 .00 DEPARTMENT TOTALS: .00 43,286.00 32,217.00 11,069.00 .00 11,069.00 .00 PERCENT EXPENDED: 74.4 PERCENT EXPENDED AND ENCUMBERED: 74.4 170 Department Of Planning & Build 171 City Planning 2018 050 171 7400 .00 500.64 500.64 500.64 .00 . 0.0 . 00 .00 DIVISION TOTALS: .00 500.64 500.64 .00 500.64 .00 DEPARTMENT TOTALS: .00 500.64 .00 500.64 -00 500.64 -00 PERCENT EXPENDED: .0 PERCENT EXPENDED AND ENCUMBERED: .0 210 Dept Of Bldgs & Inspections 211 Bldg & Inspections, Director 2018 050 211 7200 .00 6,739.71 .00 6,739.71 .00 6,739.71 DIVISION TOTALS: .00 6,739.71 .00 6,739.71 .00 6,739.71 .00 212 Bldg & Inspections, Licenses & Permits 2018 050 212 7200 .00 5,237.07 .00 5,237.07 .00 5,237.07 .00 .00 2018 050 212 7400 317,113.54 236,414.25 80,699.29 80,699.29 .00 .00 DIVISION TOTALS: .00 322,350.61 236,414.25 85,936.36 80,699.29 5,237.07 .00 .00 DEPARTMENT TOTALS: 329,090.32 236,414.25 92,676.07 80,699.29 11,976.78 .00 PERCENT EXPENDED: 71.8 PERCENT EXPENDED AND ENCUMBERED: 96.4

RUN DATE: 08/04/2020

RUN TIME: 13.41.52

CITY OF CINCINNATI - DEPARTMENT OF FINANCE

DIVISION OF ACCOUNTS AND AUDITS STATEMENT OF BALANCES

APPROPRIATED FUNDS

AS OF 06 / 30 / 2020

PGM ID: CFSFA104

FY FND AGY OBJT AU	ORIGINAL THORIZATION	ADJUSTED AUTHORIZATION	EXPENDITURES AMOUNT	UNEXPENDED BALANCE	ENCUMBRANCE AMOUNT	UNENCUMBERED BALANCE	PRE-ENCUMBERED AMOUNT
220 Open							
223 Emergency Communica							
2018 050 223 7200	.00	59,142.88	15,813.18	43,329.70	.00	43,329.70	.00
2018 050 223 7300	.00	49,512.19	48,838.44	673.75	.00	673.75	.00
DIVISION TOTALS:	.00	108,655.07	64,651.62	44,003.45	.00	44,003.45	.00
DEPARTMENT TOTALS: PERCENT EXPENDED: 59.5	.00 PERCENT EX	108,655.07 KPENDED AND ENC	64,651.62 UMBERED:	44,003.45	.00 59.5	44,003.45	.00
250 Dept Of Public Serv							
251 Office Of The Direct 2018 050 251 7200	.00	5,000.00	.00	5,000.00	.00	5,000.00	.00
DIVISION TOTALS:	.00	5,000.00	.00 .00	5,000.00	.00 .00	5,000.00	.00
253 Div Of Neighborhood	l Operations						
2018 050 253 7200	.00	389.62	.00	389.62	.00	389.62	.00
DIVISION TOTALS:	.00	389.62	.00	389.62	.00	389.62	.00
DEPARTMENT TOTALS: PERCENT EXPENDED: .0	.00	5,389.62 KPENDED AND ENC	.00	5,389.62	.00	5,389.62	.00
PERCENI EXPENDED:	PERCENI EZ	RPENDED AND ENC	UMBERED:		•0		
920 Employee Benefits (Cont)						
924 Lump Sum Payment 2018 050 924 7100	.00	3,012.60	.00	3,012.60	3,012.60	.00	.00
DIVISION TOTALS:	.00	3,012.60 3,012.60	.00 .00	3,012.60	3,012.60 3,012.60	.00	.00
DEPARTMENT TOTALS:	.00	3,012.60	.00	3,012.60	3,012.60	.00	.00
PERCENT EXPENDED: .0		KPENDED AND ENC			100.0	.00	.00
940 Govt'Al & Prof'Al S	ervices						
941 Audit And Examiner'	s Fees						
2018 050 941 7200	.00	340.00	340.00	.00	.00	.00	.00
DIVISION TOTALS:	.00	340.00	340.00	.00	.00	.00	.00
DEPARTMENT TOTALS:	.00	340.00	340.00	.00	.00	.00	.00
PERCENT EXPENDED: 100.0	PERCENT E	KPENDED AND ENC	UMBERED:	=	100.0		
950 Miscellaneous Accou							
951 Judgments Against 1							
2018 050 951 7400	.00	52,256.33	.00	52,256.33	52,256.33	.00	.00
DIVISION TOTALS:	.00	52,256.33	.00	52,256.33	52,256.33	.00	.00
952 Enterprise Software			2.2	00 400 60	00 400 60	0.0	0.0
2018 050 952 7400	.00	28,400.63	.00	28,400.63	28,400.63	.00	.00
DIVISION TOTALS:	.00	28,400.63	.00	28,400.63	28,400.63	.00	.00
DEPARTMENT TOTALS:	.00	80,656.96	.00	80,656.96	80,656.96	.00	.00
PERCENT EXPENDED: .(PERCENT EX	KPENDED AND ENC	UMBERED:	<u>-</u>	100.0		
101 Water Wards TTT							
101 Water Works FUND 300 Department Of Water							
301 Water Works, Busine							
2018 101 301 7200	.00	17,772.30	.00	17,772.30	.00	17,772.30	.00
2018 101 301 7400	.00	650,000.00	.00	650,000.00	650,000.00	.00	.00
DIVISION TOTALS:	.00	667,772.30	.00	667,772.30	650,000.00	17,772.30	.00

RUN DATE: 08/04/2020

RUN TIME: 13.41.52

CITY OF CINCINNATI - DEPARTMENT OF FINANCE

DIVISION OF ACCOUNTS AND AUDITS

STATEMENT OF BALANCES APPROPRIATED FUNDS

AS OF 06 / 30 / 2020

PGM ID: CFSFA104

FY FND AGY OBJT	ORIGINAL AUTHORIZATION	ADJUSTED AUTHORIZATION	EXPENDITURES AMOUNT	UNEXPENDED BALANCE	ENCUMBRANCE AMOUNT	UNENCUMBERED BALANCE	PRE-ENCUMBERED AMOUNT
303 Water Works, Div	Of Supply						
2018 101 303 7200	.00	4,896.98	.00	4,896.98	.00	4,896.98	.00
2018 101 303 7300	.00	2,332.96	.00	2,332.96	.00	2,332.96	.00
DIVISION TOTALS:	.00	7,229.94	.00	7,229.94	.00	7,229.94	.00
304 Water Works, Div							
2018 101 304 7200	.00	45,867.34	3,341.70	42,525.64	.00	42,525.64	.00
2018 101 304 7300	.00	22,358.51	.00	22,358.51	.00	22,358.51	.00
DIVISION TOTALS:	.00	68,225.85	3,341.70	64,884.15	.00	64,884.15	.00
305 Div Of Wtr Quali							
2018 101 305 7200	.00	857.12	830.67	26.45	.00	26.45	.00
DIVISION TOTALS:	.00	857.12	830.67	26.45	.00	26.45	.00
306 Water Works, Div							
2018 101 306 7200	.00	1,945.83	.00	1,945.83	.00	1,945.83	.00
DIVISION TOTALS:	.00	1,945.83	.00	1,945.83	.00	1,945.83	.00
DEPARTMENT TOTALS: PERCENT EXPENDED:	.00 .6 PERCENT E	746,031.04 EXPENDED AND ENC	4,172.37 JMBERED:	741,858.67	650,000.00 87.7	91,858.67	.00
960 Miscellaneous Ac	counts (Cont)						
961 Information Infr		rity					
2018 101 961 7200	.00	35,248.12	.00	35,248.12	.00	35,248.12	.00
DIVISION TOTALS:	.00	35,248.12	.00	35,248.12	.00	35,248.12	.00
DEPARTMENT TOTALS:	.00	35,248.12 EXPENDED AND ENC	.00	35,248.12	.00	35,248.12	.00
PERCENT EXPENDED:	.0 PERCENT E	APENDED AND ENCO	MBERED:		.0		
102 Parking System	Facilities FUND)					
240 Dept. Of Enterpr	ise Services						
248 Div Of Parking F		220 600 04	0.0	220 600 04	0.0	220 600 04	0.0
2018 102 248 7200	.00	332,629.04	.00	332,629.04	.00	332,629.04	.00
2018 102 248 7300	.00	5,450.00	.00	5,450.00	.00	5,450.00	.00
2018 102 248 7400	.00	7.40	.00	7.40	.00	7.40	.00
DIVISION TOTALS:	.00	338,086.44	.00	338,086.44	.00	338,086.44	.00
DEPARTMENT TOTALS: PERCENT EXPENDED:	.00	338,086.44 EXPENDED AND ENC	.00 IMBERED:	338,086.44	.00	338,086.44	.00
			,		••		
104 General Aviatio							
230 Dept Of Transpor 234 Div Of Aviation	tation & Engin						
2018 104 234 7200	.00	35,187.51	8,176.63	27,010.88	.00	27,010.88	.00
2018 104 234 7200	.00	2,294.86	.00	2,294.86	.00	2,294.86	.00
2018 104 234 7400	.00	1,360.00	.00	1,360.00	.00	1,360.00	.00
2018 104 234 7400	.00	11,989.65	11,989.65	.00	.00	.00	.00
DIVISION TOTALS:	.00	50,832.02	20,166.28	30,665.74	.00	30,665.74	.00
DEPARTMENT TOTALS:	.00	50,832.02	20,166.28	30,665.74	.00	30,665.74	.00
PERCENT EXPENDED: 3		XPENDED AND ENC		, -	39.7	,	

RUN DATE: 08/04/2020

RUN TIME: 13.41.52

CITY OF CINCINNATI - DEPARTMENT OF FINANCE

DIVISION OF ACCOUNTS AND AUDITS

STATEMENT OF BALANCES APPROPRIATED FUNDS

AS OF 06 / 30 / 2020

PGM ID: CFSFA104

FY FND AGY OBJT AU	ORIGINAL JTHORIZATION	ADJUSTED AUTHORIZATION	EXPENDITURES AMOUNT	UNEXPENDED BALANCE	ENCUMBRANCE AMOUNT	UNENCUMBERED BALANCE	PRE-ENCUMBERED AMOUNT
107 Stormwater Managem							
250 Dept Of Public Serv 253 Div Of Neighborhood							
2018 107 253 7200	.00	8,408.57	.00	8,408.57	.00	8,408.57	.00
2018 107 253 7300	.00	454.00	.00	454.00	.00	454.00	.00
DIVISION TOTALS:	.00	8,862.57	.00	8,862.57	.00	8,862.57	.00
DEPARTMENT TOTALS: PERCENT EXPENDED: .(.00 PERCENT E	8,862.57 EXPENDED AND ENC	.00 UMBERED:	8,862.57	.00	8,862.57	.00
310 Open							
311 Stormwater Manageme							
2018 107 311 7200	.00	58,020.69	.00	58,020.69	40,706.46	17,314.23	.00
2018 107 311 7300	.00	1,875.92	262.13	1,613.79	.00	1,613.79	.00
DIVISION TOTALS:	.00	59,896.61	262.13	59,634.48	40,706.46	18,928.02	.00
DEPARTMENT TOTALS: PERCENT EXPENDED: .4	.00	59,896.61 EXPENDED AND ENC	262.13	59,634.48	40,706.46 68.4	18,928.02	.00
PERCENI EXPENDED:	# PERCENT E	APENDED AND ENCO	JMBERED:		00.4		
151 Bond Retirement -	- City FUND						
130 Department Of Finar							
134 Finance, Treasury		40 004 54	0 740 00	0 450 04		0 450 04	
2018 151 134 7200	.00	12,221.51	2,748.20	9,473.31	.00	9,473.31	.00
DIVISION TOTALS:	.00	12,221.51	2,748.20	9,473.31	.00	9,473.31	.00
DEPARTMENT TOTALS: PERCENT EXPENDED: 22.5	.00 5 PERCENT E	12,221.51 XPENDED AND ENC	2,748.20 UMBERED:	9,473.31	.00 22.5	9,473.31	.00
302 Income Tax Infrast 250 Dept Of Public Serv 251 Office Of The Direc	vices	•					
2018 302 251 7200	.00	25,000.00	.00	25,000.00	.00	25,000.00	.00
DIVISION TOTALS:	.00	25,000.00	.00	25,000.00	.00	25,000.00	.00
255 Div Of City Facilit	tv Mamt						
2018 302 255 7200	.00	5,918.73	.00	5,918.73	.00	5,918.73	.00
DIVISION TOTALS:	.00	5,918.73	.00	5,918.73	.00	5,918.73	.00
DEPARTMENT TOTALS: PERCENT EXPENDED: .(.00 PERCENT E	30,918.73 EXPENDED AND ENC	.00	30,918.73	.00	30,918.73	.00
329 Cincinnati Riverfi			-				
200 Department Of Parks 202 Parks, Operations 8	3						
202 Parks, Operations 8 2018 329 202 7300	x racility Mg .00	π τ 6,524.55	10.78	6,513.77	.00	6,513.77	.00
DIVISION TOTALS:	.00	6,524.55	10.78	6,513.77	.00	6,513.77	.00
DEPARTMENT TOTALS: PERCENT EXPENDED: .2	.00 2 PERCENT E	6,524.55 EXPENDED AND ENC	10.78 UMBERED:	6,513.77	.00	6,513.77	.00

347 212 RUN DATE: 08/04/2020 RUN TIME: 13.41.52

CITY OF CINCINNATI - DEPARTMENT OF FINANCE DIVISION OF ACCOUNTS AND AUDITS

STATEMENT OF BALANCES APPROPRIATED FUNDS

AS OF 06 / 30 / 2020

PGM ID: CFSFA104

PAGE: 10

FY FND AGY OBJT	ORIGINAL AUTHORIZATION	ADJUSTED AUTHORIZATION	EXPENDITURES AMOUNT	UNEXPENDED BALANCE	ENCUMBRANCE AMOUNT	UNENCUMBERED BALANCE	PRE-ENCUMBERE AMOUNT
47 Hazard Abatement	Fund FUND						
10 Dept Of Bldgs & 1							
212 Bldg & Inspection							
2018 347 212 7200	.00	61,089.00	1,790.00	59,299.00	41,305.00	17,994.00	.0
OIVISION TOTALS:	.00	61,089.00	1,790.00	59,299.00	41,305.00	17,994.00	.0
EPARTMENT TOTALS:	.00	61,089.00	1,790.00	59,299.00	41,305.00	17,994.00	.0
ERCENT EXPENDED: 2	2.9 PERCENT E	EXPENDED AND ENCU	MBERED:		70.5		
58 Bond Hill Rosela	own Stabilizati	ion & Revitalizat	ion Operations	FILIND			
60 Community Develor	omt	ion a nevicarizat	Ton operacions	0112			
64 Division Of Commu	-						
2018 358 164 7400	.00	101,467.53	.00	101,467.53	.00	101,467.53	. (
IVISION TOTALS:	.00	101,467.53	.00	101,467.53	.00	101,467.53	. (
EPARTMENT TOTALS:	.00	101,467.53	.00	101,467.53	.00	101,467.53	. (
ERCENT EXPENDED:	.0 PERCENT E	EXPENDED AND ENCU	MBERED:		.0		
377 Citizen Safety B	TUND						
250 Dept Of Public Se							
253 Div Of Neighborh							_
2018 377 253 7200	.00	17,830.35	12,767.55	5,062.80	.00	5,062.80	. (
IVISION TOTALS:	.00	17,830.35	12,767.55	5,062.80	.00	5,062.80	. (
EPARTMENT TOTALS:	.00	17,830.35	12,767.55	5,062.80	.00	5,062.80	. (
ERCENT EXPENDED: 71	1.6 PERCENT E	EXPENDED AND ENCU	MBERED:		71.6		
395 Community Health							
260 Department Of Pub 265 Primary Health Ca							
2018 395 265 7200	.00	49,841.95	5,409.70	44,432.25	.00	44,432.25	.0
2018 395 265 7200	.00	4,923.08	21.84	4,901.24	.00	4,901.24	. (
2018 395 265 7400	.00	394.60	76.00	318.60	.00	318.60	. (
IVISION TOTALS:	.00	55,159.63	5,507.54	49,652.09	.00	49,652.09	. (
66 School & Adolesce	nt Weslth						
2018 395 266 7200	.00	24,221.87	64.50	24,157.37	.00	24,157.37	. (
2018 395 266 7200	.00	1,000.44	.00	1,000.44	.00	1,000.44	. (
	.00	25,222.31	64.50	25,157.81	.00	25,157.81	. (
DIVISION TOTALS:							
	.00	80,381.94	5,572.04	74,809.90	.00	74,809.90	

RUN DATE: 08/04/2020

RUN TIME: 13.41.52

CITY OF CINCINNATI - DEPARTMENT OF FINANCE

DIVISION OF ACCOUNTS AND AUDITS

STATEMENT OF BALANCES APPROPRIATED FUNDS

AS OF 06 / 30 / 2020

PGM ID: CFSFA104

ORIGINAL FY FND AGY OBJT AUTHORIZATIO	ADJUSTED N AUTHORIZATION	EXPENDITURES AMOUNT	UNEXPENDED BALANCE	ENCUMBRANCE AMOUNT	UNENCUMBERED BALANCE	PRE-ENCUMBERED AMOUNT
440 Ginti luca Gaarranhia Info G	111110					
449 Cinti Area Geographic Info S 090 Enterprise Technology Solutio						
091 Enterprise Technology Solutio						
2018 449 091 7200 .0		1,750.00	106,514.51	21,379.53	85,134.98	.00
2018 449 091 7300 .0	0 829.97	.00	829.97	.00	829.97	.00
2018 449 091 7400 .0		.00	32,034.57	.00	32,034.57	.00
DIVISION TOTALS: .0	0 141,129.05	1,750.00	139,379.05	21,379.53	117,999.52	.00
DEPARTMENT TOTALS: .0		1,750.00	139,379.05	21,379.53	117,999.52	.00
PERCENT EXPENDED: 1.2 PERCENT	EXPENDED AND ENC	UMBERED:		16.4		
457 CLEAR FUND						
090 Enterprise Technology Solutio	n					
091 Enterprise Technology Solutio	ns					
2018 457 091 7200 .0	- · · · · · · · · · · · · · · · · · · ·	.00	36,956.80	.00	36,956.80	.00
2018 457 091 7300 .0		.00	401.57	.00	401.57	.00
2018 457 091 7400 .0		.00	581.59	.00	581.59	.00
DIVISION TOTALS: .0	0 37,939.96	.00	37,939.96	.00	37,939.96	.00
DEPARTMENT TOTALS: .0		.00	37,939.96	.00	37,939.96	.00
PERCENT EXPENDED: .0 PERCENT	EXPENDED AND ENC	UMBERED:		.0		
701 Metropolitan Sewer District	FIIND					
410 Dept. of Sewers Director's Of						
410 Dept. of Sewers Director's Of						
2018 701 410 7200 .0	- · · · · ·	2,932.64	78,542.49	.00	78,542.49	.00
2018 701 410 7300 .0		.00	3,977.62	.00	3,977.62	.00
2018 701 410 7400 .0		.00	3,115.00	.00	3,115.00	.00
DIVISION TOTALS: .0	0 88,567.75	2,932.64	85,635.11	.00	85,635.11	.00
DEPARTMENT TOTALS: .0		2,932.64	85,635.11	.00	85,635.11	.00
PERCENT EXPENDED: 3.3 PERCENT	EXPENDED AND ENC	UMBERED:		3.3		
420 MSD Div Of Wastewater Enginee						
420 MSD Div Of Wastewater Enginee	-					
2018 701 420 7200 .0 2018 701 420 7300 .0		.00	28,121.03	.00	28,121.03	.00
2018 701 420 7300 .0 2018 701 420 7400 .0		.00	9,798.14 29,917.60	.00	9,798.14 29,917.60	.00
DIVISION TOTALS: .0	•	.00	67,836.77	.00	67,836.77	.00
DIVIDION TOTALD.	0,,0301,,		0,,030.,,		07,000.77	•••
DEPARTMENT TOTALS: .0	-	.00	67,836.77	.00	67,836.77	.00
PERCENT EXPENDED: .0 PERCENT	EXPENDED AND ENC	UMBERED:		.0		
430 MSD Div Of Wastewater Admin						
430 MSD Div Of Wastewater Admin						
2018 701 430 7200 .0		.00	51,030.88	.00	51,030.88	.00
2018 701 430 7300 .0	'	.00	7,021.91	.00	7,021.91	.00
2018 701 430 7400 .0 2018 701 430 7500 .0		.00	431.03 43,710.00	.00	431.03 43,710.00	.00
DIVISION TOTALS: .0		.00	102,193.82	.00 .00	102,193.82	.00
			===,=====			

RUN DATE: 08/04/2020

RUN TIME: 13.41.52

CITY OF CINCINNATI - DEPARTMENT OF FINANCE

DIVISION OF ACCOUNTS AND AUDITS

STATEMENT OF BALANCES APPROPRIATED FUNDS

AS OF 06 / 30 / 2020

PGM ID: CFSFA104

FY FND AGY OBJT	ORIGINAL AUTHORIZATION	ADJUSTED AUTHORIZATION	EXPENDITURES AMOUNT	UNEXPENDED BALANCE	ENCUMBRANCE AMOUNT	UNENCUMBERED BALANCE	PRE-ENCUMBERED AMOUNT
431 MSD Division of 1	Information Tec.	hnology					
2018 701 431 7200	.00	65,667.35	40,400.00	25,267.35	.00	25,267.35	.00
2018 701 431 7400	.00	93,483.95	.00	93,483.95	.00	93,483.95	.00
DIVISION TOTALS:	.00	159,151.30	40,400.00	118,751.30	.00	118,751.30	.00
DEPARTMENT TOTALS: PERCENT EXPENDED: 15	.00 5.5 PERCENT E	261,345.12 XPENDED AND ENC	40,400.00 IMBERED:	220,945.12	.00 15.5	220,945.12	.00
440 MSD Div Of Wastew	vater Treatmen						
441 MSD Office Of Sup	perintendent						
2018 701 441 7200	.00	6,825.07	.00	6,825.07	.00	6,825.07	.00
DIVISION TOTALS:	.00	6,825.07	.00	6,825.07	.00	6,825.07	.00
442 MSD Millcreek Sec	ction						
2018 701 442 7200	.00	2,490,445.64	37,540.00	2,452,905.64	.00	2,452,905.64	
2018 701 442 7300	.00	778,531.44	60.95	778,470.49	.00	778,470.49	.00
2018 701 442 7400	.00	5,902.41	.00	5,902.41	.00	5,902.41	
DIVISION TOTALS:	.00	3,274,879.49	37,600.95	3,237,278.54	.00	3,237,278.54	.00
443 MSD Little Miami							
2018 701 443 7200	.00	488,343.13	.00	488,343.13	.00	488,343.13	.00
2018 701 443 7300	.00	147,961.65	.00	147,961.65	.00	147,961.65	.00 .00
DIVISION TOTALS:	.00	636,304.78	.00	636,304.78	.00	636,304.78	.00
444 MSD Muddy Creek S		224 205 72	64 050 00	260 245 72	0.0	260 245 72	0.0
2018 701 444 7200 2018 701 444 7300	.00	324,295.73 56,673.13	64,050.00 .00	260,245.73 56,673.13	.00	260,245.73 56,673.13	.00
DIVISION TOTALS:	.00 .00	380,968.86	64,050.00	316,918.86	.00 .00	316,918.86	.00 .00
445 MSD Sycamore Sect	rian.						
2018 701 445 7200	.00	170,138.86	.00	170,138.86	.00	170,138.86	.00
2018 701 445 7300	.00	86,070.21	.00	86,070.21	.00	86,070.21	.00
2018 701 445 7400	.00	244.27	.00	244.27	.00	244.27	.00
DIVISION TOTALS:	.00	256,453.34	.00	256,453.34	.00	256,453.34	
446 MSD Taylor Creek	Section						
2018 701 446 7200	.00	108,093.49	10,000.00	98,093.49	.00	98,093.49	.00
2018 701 446 7300	.00	32,632.00	14,296.00	18,336.00	.00	18,336.00	.00
2018 701 446 7400	.00	467.00	.00	467.00	.00	467.00	.00
DIVISION TOTALS:	.00	141,192.49	24,296.00	116,896.49	.00	116,896.49	.00
447 MSD Polk Run Sect	tion						
2018 701 447 7200	.00	113,392.77	.00	113,392.77	.00	113,392.77	.00
2018 701 447 7300	.00	41,531.52	.00	41,531.52	.00	41,531.52	.00
2018 701 447 7400	.00	393.45	.00	393.45	.00	393.45	.00
DIVISION TOTALS:	.00	155,317.74	.00	155,317.74	.00	155,317.74	.00
448 MSD Pump Stations							
2018 701 448 7200	.00	31,629.99	.00	31,629.99	.00	31,629.99	.00
2018 701 448 7300	.00	1,569.05	.00	1,569.05	.00	1,569.05	.00
DIVISION TOTALS:	.00	33,199.04	.00	33,199.04	.00	33,199.04	.00

RUN DATE: 08/04/2020

RUN TIME: 13.41.52

CITY OF CINCINNATI - DEPARTMENT OF FINANCE

DIVISION OF ACCOUNTS AND AUDITS

STATEMENT OF BALANCES APPROPRIATED FUNDS

AS OF 06 / 30 / 2020

PGM ID: CFSFA104

FY FND AGY OBJT	ORIGINAL AUTHORIZATION	ADJUSTED AUTHORIZATION	EXPENDITURES AMOUNT	UNEXPENDED BALANCE	ENCUMBRANCE AMOUNT	UNENCUMBERED BALANCE	PRE-ENCUMBERED AMOUNT
449 MSD Maintenance S	Section						
2018 701 449 7200	.00	29,952.13	.00	29,952.13	.00	29,952.13	.00
2018 701 449 7300	.00	54,101.13	.00	54,101.13	.00	54,101.13	.00
2018 701 449 7400	.00	146,796.59	.00	146,796.59	.00	146,796.59	.00
DIVISION TOTALS:	.00	230,849.85	.00	230,849.85	.00	230,849.85	.00
DEPARTMENT TOTALS: PERCENT EXPENDED: 2	.00 2.5 PERCENT E	5,115,990.66 EXPENDED AND ENC	125,946.95 UMBERED:	4,990,043.71	.00	4,990,043.71	.00
450 MSD Div Of Wastew 450 MSD Div Of Wastew		nn					
2018 701 450 7200	.00	1,499,597.37	.00	1,499,597.37	.00	1,499,597.37	.00
2018 701 450 7300	.00	756,173.23	.00	756,173.23	.00	756,173.23	.00
2018 701 450 7400	.00	7,929.54	.00	7,929.54	.00	7,929.54	.00
DIVISION TOTALS:	.00	2,263,700.14	.00	2,263,700.14	.00	2,263,700.14	.00
DEPARTMENT TOTALS: PERCENT EXPENDED:	.00	2,263,700.14 EXPENDED AND ENC	.00	2,263,700.14	.00	2,263,700.14	.00
		MI BIVDED MVD BIVC	SHDERED:		••		
460 MSD Div Of Indust 460 MSD Div Of Indust	trial Waste						
2018 701 460 7200	.00	125,415.92	.00	125,415.92	.00	125,415.92	.00
2018 701 460 7300	.00	133,856.70	1,197.83	132,658.87	.00	132,658.87	.00
2018 701 460 7400	.00	11,592.64	.00	11,592.64	.00	11,592.64	.00
DIVISION TOTALS:	.00	270,865.26	1,197.83	269,667.43	.00	269,667.43	.00
DEPARTMENT TOTALS: PERCENT EXPENDED:	.00	270,865.26 EXPENDED AND ENC	1,197.83 UMBERED:	269,667.43	.00	269,667.43	.00
470 MSD Watershed Ope 470 MSD Watershed Ope							
2018 701 470 7200	.00	720,709.94	.00	720,709.94	.00	720,709.94	.00
2018 701 470 7300	.00	213,390.47	.00	213,390.47	.00	213,390.47	.00
2018 701 470 7400	.00	6,835.68	.00	6,835.68	.00	6,835.68	.00
DIVISION TOTALS:	.00	940,936.09	.00	940,936.09	.00	940,936.09	.00
DEPARTMENT TOTALS:	.00	940,936.09	.00	940,936.09	.00	940,936.09	.00
PERCENT EXPENDED:	.0 PERCENT E	EXPENDED AND ENC	UMBERED:		.0		
480 MSD SBU Program 480 MSD SBU Program							
2018 701 480 7200	.00	2,826,870.30	.00	2,826,870.30	.00	2,826,870.30	.00
2018 701 480 7400	.00	1,740,281.93	901,675.70	838,606.23	.00	838,606.23	.00
DIVISION TOTALS:	.00	4,567,152.23	901,675.70	3,665,476.53	.00	3,665,476.53	.00
DEPARTMENT TOTALS: PERCENT EXPENDED: 19	.00 9.7 PERCENT E	4,567,152.23 EXPENDED AND ENC	901,675.70 UMBERED:	3,665,476.53	.00	3,665,476.53	.00
940 Govt'Al & Prof'Al 944 General Fund Over							
2018 701 944 7200	.00	499,562.00	.00	499,562.00	249,781.00	249,781.00	.00
DIVISION TOTALS:	.00	499,562.00	.00	499,562.00	249,781.00	249,781.00	.00
DEPARTMENT TOTALS: PERCENT EXPENDED:	.00	499,562.00 EXPENDED AND ENC	.00 UMBERED:	499,562.00	249,781.00 50.0	249,781.00	.00

RUN DATE: 08/04/2020

RUN TIME: 13.41.52

CITY OF CINCINNATI - DEPARTMENT OF FINANCE

PGM ID: CFSFA104

PAGE: 14

DIVISION OF ACCOUNTS AND AUDITS STATEMENT OF BALANCES

STATEMENT OF BALANCES
APPROPRIATED FUNDS
AS OF 06 / 30 / 2020

	AS OF	06 / 30 / 2020				
ORIGINAL FY FND AGY OBJT AUTHORIZATION	ADJUSTED AUTHORIZATION	EXPENDITURES AMOUNT	UNEXPENDED BALANCE	ENCUMBRANCE AMOUNT	UNENCUMBERED BALANCE	PRE-ENCUMBERED AMOUNT
980 Capital Outlay Accounts						
981 Motorized & Construction Equip						
2018 701 981 7600 .00	284,006.59	212,964.00	71,042.59	.00	71,042.59	.00
DIVISION TOTALS: .00	284,006.59	212,964.00	71,042.59	.00	71,042.59	.00
982 Office & Technical Equip						
2018 701 982 7600 .00	748,519.72	.00	748,519.72	.00	748,519.72	.00
DIVISION TOTALS: .00	748,519.72	.00	748,519.72	.00	748,519.72	.00
DEPARTMENT TOTALS: .00	1,032,526.31	212,964.00	819,562.31	.00	819,562.31	.00
PERCENT EXPENDED: 20.6 PERCENT E	EXPENDED AND ENC	JMBERED:		20.6		
050 - 1						
050 General FUND 010 City Council						
011 Councilmember G. Landsman						
2019 050 011 7300 .00	1,584.95	1,584.95	.00	.00	.00	.00
DIVISION TOTALS: .00	1,584.95	1,584.95	.00	.00	.00	.00
015 Councilmember D. Mann						
2019 050 015 7200 .00	320.00	.00	320.00	.00	320.00	.00
DIVISION TOTALS: .00	320.00	.00	320.00	.00	320.00	.00
041 Office Of The Clerk Of Council						
2019 050 041 7200 .00	30,000.00	.00	30,000.00	30,000.00	.00	.00
2019 050 041 7300 .00	3,010.02	3,000.49	9.53	.00	9.53	
2019 050 041 7400 .00 DIVISION TOTALS: .00	1,440.00 34,450.02	1,440.00	.00 30,009.53	.00 30,000.00	.00 9.53	.00 .00
DIVISION TOTALS:	34,430.02	4,440.49	30,009.53	30,000.00	9.55	.00
DEPARTMENT TOTALS: .00	36,354.97	6,025.44	30,329.53	30,000.00	329.53	.00
PERCENT EXPENDED: 16.6 PERCENT E	EXPENDED AND ENC	IMBERED:		99.1		
090 Enterprise Technology Solution						
091 Enterprise Technology Solutions 2019 050 091 7200 .00	54,875.62	31,980.92	22,894.70	.00	22,894.70	.00
2019 050 091 7200 .00	16,275.36	6,321.00	9,954.36	.00	9,954.36	.00
2019 050 091 7400 .00	1,589.62	834.54	755.08	.00	755.08	.00
DIVISION TOTALS: .00	72,740.60	39,136.46	33,604.14	.00	33,604.14	
DEPARTMENT TOTALS: .00	72,740.60	39,136.46	33,604.14	.00	33,604.14	.00
PERCENT EXPENDED: 53.8 PERCENT E	EXPENDED AND ENC	JMBERED:	•	53.8	•	
100 Office Of The City Manager						
101 City Manager's Office						
2019 050 101 7100 .00	17,000.00	.00	17,000.00	.00	17,000.00	.00
2019 050 101 7200 .00	111,268.16	57,637.98	53,630.18	.00	53,630.18	.00
2019 050 101 7300 .00	20,853.59	17,697.78	3,155.81	.00	3,155.81	.00
2019 050 101 7400 .00 DIVISION TOTALS: .00	334,841.39 483,963.14	306,589.93 381,925.69	28,251.46 102,037.45	.00 .00	28,251.46 102,037.45	
	•	•	•		•	
102 Office Of Budget & Evaluation 2019 050 102 7200 .00	22,226.63	7,663.97	14,562.66	.00	14,562.66	.00
2019 050 102 7200 .00	340.72	56.81	283.91	.00	283.91	.00
DIVISION TOTALS: .00	22,567.35	7,720.78	14,846.57	.00	14,846.57	.00

RUN DATE: 08/04/2020

RUN TIME: 13.41.52

CITY OF CINCINNATI - DEPARTMENT OF FINANCE

DIVISION OF ACCOUNTS AND AUDITS

STATEMENT OF BALANCES APPROPRIATED FUNDS

AS OF 06 / 30 / 2020

PGM ID: CFSFA104

FY FND AGY OBJT	ORIGINAL AUTHORIZATION	ADJUSTED AUTHORIZATION	EXPENDITURES AMOUNT	UNEXPENDED BALANCE	ENCUMBRANCE AMOUNT	UNENCUMBERED BALANCE	PRE-ENCUMBERED AMOUNT
103 Emergency Commun							
2019 050 103 7200	.00	14,911.97	9,574.47	5,337.50	2,337.50	3,000.00	
2019 050 103 7300	.00	64,400.00	63,030.16	1,369.84	.00	1,369.84	
2019 050 103 7400	.00	2,641.63	772.10	1,869.53	.00	1,869.53	
DIVISION TOTALS:	.00	81,953.60	73,376.73	8,576.87	2,337.50	6,239.37	.00
104 Office Of Enviro	nmental Qualiti						
2019 050 104 7200	.00	381,644.02	376,924.66	4,719.36	.00	4,719.36	
2019 050 104 7300	.00	907.34	907.34	.00	.00	.00	
2019 050 104 7400	.00	10,583.20	3,283.20	7,300.00	2,800.00	4,500.00	.00
DIVISION TOTALS:	.00	393,134.56	381,115.20	12,019.36	2,800.00	9,219.36	.00
108 Dept of Performa	nce Management						
2019 050 108 7200	.00	18,350.00	.00	18,350.00	.00	18,350.00	.00
2019 050 108 7400	.00	89.00	.00	89.00	.00	89.00	
DIVISION TOTALS:	.00	18,439.00	.00	18,439.00	.00	18,439.00	
109 Internal Audit							
2019 050 109 7200	.00	22.28	10.55	11.73	.00	11.73	.00
DIVISION TOTALS:	.00	22.28	10.55	11.73	.00	11.73	
DEPARTMENT TOTALS:	.00	1,000,079.93	844,148.95	155,930.98	5,137.50	150,793.48	.00
PERCENT EXPENDED: 8	4.4 PERCENT E	EXPENDED AND ENC	UMBERED:		84.9		
110 Department Of La	w						
<i>111 Civil</i>							
2019 050 111 7200	.00	154,013.66	75,642.45	78,371.21	.00	78,371.21	
2019 050 111 7300	.00	12,908.05	12,800.00	108.05	.00	108.05	
2019 050 111 7400	.00	17,876.15	14,768.38	3,107.77	780.80	2,326.97	.00
DIVISION TOTALS:	.00	184,797.86	103,210.83	81,587.03	780.80	80,806.23	.00
112 Administrative H	earings & Prose	cution					
2019 050 112 7200	.00	46,545.86	17,730.86	28,815.00	.00	28,815.00	.00
2019 050 112 7400	.00	1,740.44	240.44	1,500.00	.00	1,500.00	.00
DIVISION TOTALS:	.00	48,286.30	17,971.30	30,315.00	.00	30,315.00	.00
DEPARTMENT TOTALS:	.00	233,084.16	121,182.13	111,902.03	780.80	111,121.23	.00
PERCENT EXPENDED: 5		EXPENDED AND ENC		,	52.3	,	
120 Department Of Hu	man Pegourges						
121 Department Of Hu							
2019 050 121 7200	.00	215,728.18	117,809.76	97,918.42	91,914.32	6,004.10	.00
2019 050 121 7400	.00	939.51	556.44	383.07	.00	383.07	.00
DIVISION TOTALS:	.00	216,667.69	118,366.20	98,301.49	91,914.32	6,387.17	.00
DEPARTMENT TOTALS:	.00	216,667.69	118,366.20	98,301.49	91,914.32	6,387.17	.00
PERCENT EXPENDED: 5	4.6 PERCENT E	EXPENDED AND ENC	UMBERED:		97.1	-	
130 Department Of Fi							
131 Finance, Office 2019 050 131 7200	Of Director	25,624.24	18,202.24	7,422.00	.00	7,422.00	.00
2019 050 131 7300	.00	29,462.64	22,852.74	6,609.90	.00	6,609.90	
2019 050 131 7400	.00	1,920.00	1,688.98	231.02	.00	231.02	
DIVISION TOTALS:	.00	57,006.88	42,743.96	14,262.92	.00	14,262.92	
DIVIDION TOTALD.	.00	57,000.00	42 // 43.90	14/202.32	.00	14,202.32	.00

050 133 RUN DATE: 08/04/2020

RUN TIME: 13.41.52

CITY OF CINCINNATI - DEPARTMENT OF FINANCE

DIVISION OF ACCOUNTS AND AUDITS STATEMENT OF BALANCES

APPROPRIATED FUNDS

AS OF 06 / 30 / 2020

PGM ID: CFSFA104

FY FND AGY OBJT	ORIGINAL AUTHORIZATION	ADJUSTED AUTHORIZATION	EXPENDITURES AMOUNT	UNEXPENDED BALANCE	ENCUMBRANCE AMOUNT	UNENCUMBERED BALANCE	PRE-ENCUMBERED AMOUNT
133 Finance, Accounts	s & Audits						
2019 050 133 7200	.00	11,069.09	3,254.96	7,814.13	.00	7,814.13	.00
2019 050 133 7300	.00	13,085.93	13,085.93	.00	.00	.00	
2019 050 133 7400	.00	784.10	188.56	595.54	.00	595.54	
DIVISION TOTALS:	.00	24,939.12	16,529.45	8,409.67	.00	8,409.67	.00
				0,20000		0,20000	
134 Finance, Treasury		00 00 11	45 500 04			= 014 40	
2019 050 134 7200	.00	22,997.44	15,783.01	7,214.43	.00	7,214.43	
2019 050 134 7300	.00	14,781.50	13,585.00	1,196.50	.00	1,196.50	
2019 050 134 7400	.00	283.63	119.34	164.29	.00	164.29	.00
DIVISION TOTALS:	.00	38,062.57	29,487.35	8,575.22	.00	8,575.22	.00
136 Finance, Income T	ax.						
2019 050 136 7200	.00	66,880.06	35,589.69	31,290.37	.00	31,290.37	.00
2019 050 136 7400	.00	644.97	249.81	395.16	.00	395.16	
DIVISION TOTALS:	.00	67,525.03	35,839.50	31,685.53	.00	31,685.53	
DIVIDION TOTALD.	•••	07,525.05	33,033.30	31,003.33		32,003.33	•••
137 Finance, Purchasi		02 626 25	50 405 50	42 011 12	20.050.51	4 1 4 1 4 2	2.2
2019 050 137 7200	.00	93,636.25	50,425.13	43,211.12	39,069.64	4,141.48	.00
2019 050 137 7300	.00	35,444.00	20,363.23	15,080.77		858.30	
2019 050 137 7400	.00	5,829.20	2,487.50	3,341.70	.00	3,341.70	
DIVISION TOTALS:	.00	134,909.45	73,275.86	61,633.59	53,292.11	8,341.48	.00
DEPARTMENT TOTALS:	.00	322,443.05	197,876.12	124,566.93	53,292.11	71,274.82	.00
PERCENT EXPENDED: 61	1.4 PERCENT E	EXPENDED AND ENC	UMBERED:	·	77.9	•	
160 Community Develop 161 Comm Dvlp, Office 2019 050 161 7200			6.35	1,354.91	.00	1,354.91	.00
		1,361.26					
2019 050 161 7300	.00	28,000.00	24,598.62	3,401.38	3,401.38	.00	
2019 050 161 7400	.00	747,803.74	614,401.97	133,401.77	.00	133,401.77	.00
DIVISION TOTALS:	.00	777,165.00	639,006.94	138,158.06	3,401.38	134,756.68	.00
162 Comm Dvlp, Divisi	on Of Housing	Devel					
2019 050 162 7200	.00	13,606.44	.00	13,606.44	.00	13,606.44	.00
2019 050 162 7300	.00	5,000.00	.00	5,000.00	.00	5,000.00	.00
2019 050 162 7400	.00	903,166.25	851,095.90	52,070.35	50.60	52,019.75	.00
DIVISION TOTALS:	.00	921,772.69	851,095.90	70,676.79	50.60	70,626.19	.00
164 Division Of Comm	mity Devel						
2019 050 164 7400		616,259.42	509,291.75	106,967.67	4,497.40	102,470.27	.00
DIVISION TOTALS:	.00	616,259.42	509,291.75	106,967.67	,	102,470.27	
DIVISION TOTALS:	.00	010,239.42	309,291.73	100,907.07	4,49/.40	102,470.27	.00
DEPARTMENT TOTALS: PERCENT EXPENDED: 86	.00 5.4 PERCENT E	2,315,197.11 EXPENDED AND ENC	1,999,394.59 UMBERED:	315,802.52	7,949.38 86.7	307,853.14	.00
170 Department Of Pla 171 City Planning	_	400 55		100 55			
2019 050 171 7200	.00	188.76	.00	188.76	.00	188.76	.00
2019 050 171 7300	.00	3,200.00	2,843.61	356.39	.00	356.39	.00
2019 050 171 7400	.00	435.28	.00	435.28	.00	435.28	.00
DIVISION TOTALS:	.00	3,824.04	2,843.61	980.43	.00	980.43	.00
DEPARTMENT TOTALS: PERCENT EXPENDED: 74	.00 1.4 PERCENT E	3,824.04 EXPENDED AND ENC	2,843.61 UMBERED:	980.43	.00	980.43	.00

050 181 RUN DATE: 08/04/2020 RUN TIME: 13.41.52 CITY OF CINCINNATI - DEPARTMENT OF FINANCE

DIVISION OF ACCOUNTS AND AUDITS STATEMENT OF BALANCES

STATEMENT OF BALANCES
APPROPRIATED FUNDS
AS OF 06 / 30 / 2020

PGM ID: CFSFA104 PAGE: 17

FY FND AGY OBJT A	ORIGINAL UTHORIZATION	ADJUSTED AUTHORIZATION	EXPENDITURES AMOUNT	UNEXPENDED BALANCE	ENCUMBRANCE AMOUNT	UNENCUMBERED BALANCE	PRE-ENCUMBERED AMOUNT
180 Citizens' Complair 181 Citizens' Complair							
2019 050 181 7200	.00	6,070.08	4,205.90	1,864.18	.00	1,864.18	.00
2019 050 181 7300	.00	4,800.00	3,691.44	1,108.56	.00	1,108.56	.00
DIVISION TOTALS:	.00	10,870.08	7,897.34	2,972.74	.00	2,972.74	.00
DEPARTMENT TOTALS: PERCENT EXPENDED: 72.	.00 7 PERCENT E	10,870.08 EXPENDED AND ENC	7,897.34 IMBERED:	2,972.74	.00	2,972.74	.00
190 Dept Of Public Rec							
191 Recreation West Re 2019 050 191 7200	e gion .00	27,870.38	441.32	27 420 06	.00	27,429.06	.00
2019 050 191 7200	.00	3,488.65	3,377.66	27,429.06 110.99	.00	110.99	.00
2019 050 191 7300	.00	5,492.79	1,140.39	4,352.40	.00	4,352.40	.00
DIVISION TOTALS:	.00	36,851.82	4,959.37	31,892.45	.00	31,892.45	.00
192 Recreation East Re	egion						
2019 050 192 7200	.00	19,524.44	1,896.00	17,628.44	.00	17,628.44	.00
2019 050 192 7300	.00	1,837.52	1,609.09	228.43	.00	228.43	.00
2019 050 192 7400	.00	7,542.16	3,026.39	4,515.77	.00	4,515.77	.00
DIVISION TOTALS:	.00	28,904.12	6,531.48	22,372.64	.00	22,372.64	.00
193 Recreation Central	Region						
2019 050 193 7200	.00	32,365.60	8,477.62	23,887.98	.00	23,887.98	.00
2019 050 193 7300	.00	12,214.07	12,214.07	.00	.00	.00	.00
2019 050 193 7400	.00	5,120.71	1,518.06	3,602.65	.00	3,602.65	.00
DIVISION TOTALS:	.00	49,700.38	22,209.75	27,490.63	.00	27,490.63	.00
194 Recreation Mainter							
2019 050 194 7200	.00	30,232.45	11,775.56	18,456.89	.00	18,456.89	.00
2019 050 194 7300	.00	61,654.13	46,017.45	15,636.68	.00	15,636.68	.00
2019 050 194 7400	.00	8,880.96	1,306.80	7,574.16	.00	7,574.16	.00
DIVISION TOTALS:	.00	100,767.54	59,099.81	41,667.73	.00	41,667.73	.00
197 Recreation Athleti							
2019 050 197 7200	.00	13,916.55	1,655.57	12,260.98	.00	12,260.98	.00
2019 050 197 7300	.00	41,618.45	41,618.45	.00	.00	.00	.00
2019 050 197 7400	.00 .00	1,122.95 56,657.95	159.20	963.75	.00	963.75	.00 .00
DIVISION TOTALS:	.00	30,037.93	43,433.22	13,224.73	.00	13,224.73	.00
199 Recreation Adminis							
2019 050 199 7100	.00	9,166.15	.00	9,166.15	.00	9,166.15	.00
2019 050 199 7200	.00	16,719.96	3,815.75	12,904.21	.00	12,904.21	.00
2019 050 199 7300 2019 050 199 7400	.00	441.02 4,019.00	440.02 1,667.90	1.00 2,351.10	.00	1.00 2,351.10	.00
2019 050 199 7400 2019 050 199 7500	.00	4,019.00	1,667.90	2,351.10 409.47	.00	409.47	.00
DIVISION TOTALS:	.00	30,755.60	5,923.67	24,831.93	.00	24,831.93	.00
DEPARTMENT TOTALS:	.00	303,637.41	142,157.30	161,480.11	.00	161,480.11	.00
PERCENT EXPENDED: 46.		XPENDED AND ENC		101,400.11	46.8	101/400.11	•00

RUN DATE: 08/04/2020

RUN TIME: 13.41.52

CITY OF CINCINNATI - DEPARTMENT OF FINANCE

PGM ID: CFSFA104

18

PAGE:

DIVISION OF ACCOUNTS AND AUDITS

STATEMENT OF BALANCES
APPROPRIATED FUNDS
AS OF 06 / 30 / 2020

ORIGINAL ADJUSTED EXPENDITURES UNEXPENDED ENCUMBRANCE UNENCUMBERED PRE-ENCUMBERED FY FND AGY OBJT AUTHORIZATION AUTHORIZATION AMOUNT AMOUNT BALANCE AMOUNT BALANCE 200 Department Of Parks 202 Parks, Operations & Facility Mgmt 2019 050 202 7200 .00 59,886.76 40,419.50 19,467.26 .00 19,467.26 .00 2019 050 202 7300 .00 225,600.63 190,717.26 34,883.37 .00 34,883.37 .00 2019 050 202 7400 .00 9,130.86 4,160.37 4,970.49 .00 4,970.49 .00 DIVISION TOTALS: .00 294,618.25 235,297.13 59,321.12 .00 59,321.12 .00 203 Parks, Adm & Program Services 2019 050 203 7200 .00 70,551.26 68,599.53 1,951.73 .00 1,951.73 .00 2019 050 203 7300 .00 30,528.34 22,858.49 7,669.85 .00 7,669.85 .00 2019 050 203 7400 .00 .00 .00 280.00 250.00 30.00 30.00 DIVISION TOTALS: .00 101,359.60 91,708.02 9,651.58 .00 9,651.58 .00 DEPARTMENT TOTALS: .00 395,977.85 327,005.15 68,972.70 .00 68,972.70 .00 PERCENT EXPENDED: 82.6 PERCENT EXPENDED AND ENCUMBERED: 82.6 210 Dept Of Bldgs & Inspections 211 Bldg & Inspections, Director .00 2019 050 211 7200 14,045.71 11,061.59 2,984.12 1,680.00 1,304.12 .00 2019 050 211 7300 .00 49,697.54 35,592.95 14,104.59 13,343.09 761.50 .00 .00 2019 050 211 7400 3,063.35 2,920.01 143.34 143.34 .00 .00 .00 DIVISION TOTALS: 66,806.60 49,574.55 17,232.05 15,023.09 2,208.96 .00 212 Bldg & Inspections, Licenses & Permits 2019 050 212 7200 .00 4,713.83 2,038.83 2,675.00 1,680.00 995.00 .00 .00 63,359.65 58,692,93 57,200.00 1,492,93 2019 050 212 7300 122,052.58 .00 .00 2019 050 212 7400 244.81 300.00 55.19 .00 244.81 .00 DIVISION TOTALS: .00 127,066.41 65,453.67 61,612.74 58,880.00 2,732.74 .00 DEPARTMENT TOTALS: .00 193,873.01 115,028.22 78,844.79 73,903.09 4,941.70 .00 PERCENT EXPENDED: 59.3 PERCENT EXPENDED AND ENCUMBERED: 97.5 220 Open 222 Department Of Police 2019 050 222 7200 .00 .00 187,969.55 116,960.72 71,008.83 71,008.83 .00 207,762.72 2019 050 222 7300 .00 234,419.23 26,656.51 .00 26,656.51 .00 2019 050 222 7400 .00 13,630.90 .00 1,958.20 .00 1,958.20 11,672.70 DIVISION TOTALS: .00 436,019.68 336,396.14 99,623.54 .00 99,623.54 .00 225 Police - Investigations 2019 050 225 7200 .00 106,317.05 102,077.59 4,239.46 4,239.46 .00 2019 050 225 7300 .00 3,768.19 3,739.18 29.01 .00 29.01 .00 2019 050 225 7400 .00 1,147.57 1,147.57 .00 .00 .00 .00 DIVISION TOTALS: .00 111,232.81 106,964.34 4,268.47 .00 4,268.47 .00 226 Police - Support .00 2019 050 226 7200 372,320.34 369,512.38 2,807.96 .00 2,807.96 .00 .00 2,340.00 .00 2,340.00 2019 050 226 7300 6,304.00 3,964.00 .00 .00 .00 2019 050 226 7400 388.44 326.83 61.61 .00 61.61 DIVISION TOTALS: .00 379,012.78 373,803.21 5,209.57 .00 5,209.57 .00

RUN DATE: 08/04/2020

RUN TIME: 13.41.52

CITY OF CINCINNATI - DEPARTMENT OF FINANCE

PGM ID: CFSFA104

PAGE: 19

DIVISION OF ACCOUNTS AND AUDITS

STATEMENT OF BALANCES
APPROPRIATED FUNDS
AS OF 06 / 30 / 2020

ORIGINAL ADJUSTED EXPENDITURES UNEXPENDED ENCUMBRANCE UNENCUMBERED PRE-ENCUMBERED FY FND AGY OBJT AUTHORIZATION AUTHORIZATION AMOUNT BALANCE AMOUNT BALANCE AMOUNT 227 Police - Administration 2019 050 227 7200 .00 124,791.65 100,877.89 23,913.76 .00 23,913.76 .00 2019 050 227 7300 112,949.11 106,399.33 6,549.78 .00 6,549.78 .00 2019 050 227 7400 .00 58,627.76 53,935.13 4,692.63 .00 4,692.63 .00 DIVISION TOTALS: .00 296,368.52 261,212.35 35,156.17 .00 35,156.17 .00 DEPARTMENT TOTALS: .00 1,222,633.79 1,078,376.04 144,257.75 .00 144,257.75 .00 PERCENT EXPENDED: 88.2 PERCENT EXPENDED AND ENCUMBERED: 88.2 230 Dept Of Transportation & Engin 231 Trans & Eng, Director 2019 050 231 7300 .00 .00 .00 103.84 103.84 .00 .00 .00 2019 050 231 7400 201.21 142.22 58.99 .00 58.99 .00 DIVISION TOTALS: .00 305.05 246.06 58.99 .00 58.99 .00 232 Div Of Transportation Planning 2019 050 232 7200 .00 162.28 26.04 136.24 .00 136.24 .00 DIVISION TOTALS: .00 162.28 26.04 136.24 .00 136.24 .00 233 Division Of Engineering 2019 050 233 7300 .00 75.45 75.45 .00 .00 .00 .00 2019 050 233 7400 .00 911.21 802.38 108.83 .00 108.83 .00 .00 DIVISION TOTALS: 986.66 877.83 108.83 .00 108.83 .00 239 Division Of Traffic Engineer 2019 050 239 7200 223,094,61 17.70 .00 17.70 .00 .00 223.112.31 DIVISION TOTALS: 223,094.61 17.70 .00 223,112.31 .00 17.70 .00 DEPARTMENT TOTALS: .00 224,566.30 224,244.54 321.76 .00 321.76 .00 PERCENT EXPENDED: 99.9 PERCENT EXPENDED AND ENCUMBERED: 99.9 250 Dept Of Public Services 251 Office Of The Director .00 2,808.73 2,808.73 2019 050 251 7200 4,583.99 1,775.26 .00 .00 2019 050 251 7300 .00 13,014.04 13,013.83 .21 .00 .21 .00 2,228.06 1,231.10 .00 1,231.10 2019 050 251 7400 .00 996.96 .00 .00 DIVISION TOTALS: .00 19,826.09 15,786.05 4,040.04 .00 4,040.04 253 Div Of Neighborhood Operations 2019 050 253 7200 289,742.46 246,386.04 43,356.42 2,500.00 40,856.42 .00 2019 050 253 7300 .00 6,976.47 3,001.77 3,974.70 .00 3,974.70 .00 .00 2019 050 253 7400 2,830.92 1,306.35 1,524.57 .00 1,524.57 .00 2,500.00 DIVISION TOTALS: .00 299,549.85 250,694.16 48,855.69 46,355.69 .00 255 Div Of City Facility Mgmt .00 5,190.26 428.00 2019 050 255 7200 5,618.26 .00 428.00 .00 .00 .00 .00 .00 2019 050 255 7300 492.00 492.00 .00 2019 050 255 7400 .00 168.00 139.50 .00 28.50 .00 28.50 .00 DIVISION TOTALS: 6,278.26 5,821.76 456.50 .00 456.50 .00 256 Fleet Services 2019 050 256 7200 .00 21.88 21.88 .00 .00 .00 .00 DIVISION TOTALS: .00 21.88 21.88 .00 .00 .00 .00 DEPARTMENT TOTALS: .00 325,676.08 272,323.85 53,352.23 2,500.00 50,852.23 .00 PERCENT EXPENDED: 83.6 PERCENT EXPENDED AND ENCUMBERED: 84.4

RUN DATE: 08/04/2020

RUN TIME: 13.41.52

CITY OF CINCINNATI - DEPARTMENT OF FINANCE

DIVISION OF ACCOUNTS AND AUDITS

STATEMENT OF BALANCES APPROPRIATED FUNDS

AS OF 06 / 30 / 2020

PGM ID: CFSFA104

FY FND AGY OBJT	ORIGINAL AUTHORIZATION	ADJUSTED AUTHORIZATION	EXPENDITURES AMOUNT	UNEXPENDED BALANCE	ENCUMBRANCE AMOUNT	UNENCUMBERED BALANCE	PRE-ENCUMBERED AMOUNT
270 Department Of Fire	e						
271 Fire - Response 2019 050 271 7200	0.0	054 605 00	200 250 60	45 206 24	10 246 54	24 070 00	0.0
	.00	254,685.03	209,358.69	45,326.34	10,346.54 89,420.55	34,979.80	.00
2019 050 271 7300 2019 050 271 7400	.00	569,281.36 9,539.04	429,165.30 355.33	140,116.06 9,183.71	.00	50,695.51 9,183.71	
DIVISION TOTALS:	.00	833,505.43	638,879.32	194,626.11	.00 99,767.09	94,859.02	
DIVIDION TOTALD.	.00	033/303.43	030,073.32	131,020.11	22,707.03	347033.02	.00
272 Fire - Support Ser							
2019 050 272 7200	.00	152,660.17	134,443.25	18,216.92	10,780.11	7,436.81	.00
2019 050 272 7300	.00	183,370.84	157,732.37	25,638.47	.00	25,638.47	.00
2019 050 272 7400	.00	12,402.90	1,868.43	10,534.47	2,000.49	8,533.98	.00
DIVISION TOTALS:	.00	348,433.91	294,044.05	54,389.86	12,780.60	41,609.26	.00
DEPARTMENT TOTALS: PERCENT EXPENDED: 78	.00	1,181,939.34 EXPENDED AND ENC	932,923.37	249,015.97	112,547.69 88.5	136,468.28	.00
	.9 PERCENT E	EXPENDED AND ENC	UMBERED:		88.5		
280 281 Economic Inclusion	n						
2019 050 281 7200	.00	1,791.27	794.30	996.97	.00	996.97	.00
2019 050 281 7200	.00	5,600.00	5,592.93	7.07	.00	7.07	.00
	.00	197.07	197.07	.00	.00		.00
						.00	
DIVISION TOTALS:	.00	7,588.34	6,584.30	1,004.04	.00	1,004.04	.00
DEPARTMENT TOTALS:	.00	7,588.34	6,584.30	1,004.04	.00	1,004.04	.00
PERCENT EXPENDED: 86	.8 PERCENT E	EXPENDED AND ENC	UMBERED:		86.8		
920 Employee Benefits 923 State Unemployment							
2019 050 923 7500	.00	4E 211 04	10 1/2 02	27 167 21	.00	27 167 21	.00
DIVISION TOTALS:	.00	45,311.04 45,311.04	18,143.83 18,143.83	27,167.21 27,167.21	.00 .00	27,167.21 27,167.21	
DIVISION TOTALS:	.00	45,311.04	10,143.03	27,107.21	.00	27,107.21	.00
924 Lump Sum Payment	0.0	25 555 45	0.0	25 555 45	0.0	25 555 45	0.0
2019 050 924 7100	.00	35,777.45	.00	35,777.45	.00	35,777.45	.00
DIVISION TOTALS:	.00	35,777.45	.00	35,777.45	.00	35,777.45	.00
DEPARTMENT TOTALS:	.00	81,088.49	18,143.83	62,944.66	.00	62,944.66	.00
PERCENT EXPENDED: 22	.4 PERCENT E	EXPENDED AND ENC	UMBERED:	•	22.4	•	
940 Govt'Al & Prof'Al	Services						
941 Audit And Examine	r's Fees						
2019 050 941 7200	.00	341,314.00	331,383.20	9,930.80	9,930.80	.00	.00
DIVISION TOTALS:	.00	341,314.00	331,383.20	9,930.80	9,930.80	.00	.00
943 County Clerk Fees							
2019 050 943 7200	.00	29,166.67	29,166.67	.00	.00	.00	.00
DIVISION TOTALS:	.00	29,166.67	29,166.67	.00	.00	.00	.00
946 Election Expense							
2019 050 946 7200	.00	23,882.19	.00	23,882.19	.00	23,882.19	.00
DIVISION TOTALS:	.00	23,882.19	.00	23,882.19	.00	23,882.19	
DEPARTMENT TOTALS:	.00	394,362.86	360,549.87	33,812.99	9,930.80	23,882.19	.00
		XPENDED AND ENC		33,014.99	93.9	23,002.19	.00
PERCENT EXPENDED: 91	. T PERCENT E	APENDED AND ENC	UNDERED:		23.3		

RUN DATE: 08/04/2020

RUN TIME: 13.41.52

CITY OF CINCINNATI - DEPARTMENT OF FINANCE

DIVISION OF ACCOUNTS AND AUDITS

STATEMENT OF BALANCES APPROPRIATED FUNDS

AS OF 06 / 30 / 2020

PGM ID: CFSFA104

FY FND AGY OBJT	ORIGINAL AUTHORIZATION	ADJUSTED AUTHORIZATION	EXPENDITURES AMOUNT	UNEXPENDED BALANCE	ENCUMBRANCE AMOUNT	UNENCUMBERED BALANCE	PRE-ENCUMBERED AMOUNT
950 Miscellaneous Ac	counts						
951 Judgments Agains							
2019 050 951 7400	.00	208,257.64	156,513.00	51,744.64	.00	51,744.64	.00
DIVISION TOTALS:	.00	208,257.64	156,513.00	51,744.64	.00	51,744.64	.00
952 Enterprise Softw	are and License						
2019 050 952 7200	.00	761,387.00	555,794.11	205,592.89	14,182.13	191,410.76	.00
2019 050 952 7400	.00	506,526.32	303,678.24	202,848.08	149,237.26	53,610.82	.00
DIVISION TOTALS:	.00	1,267,913.32	859,472.35	408,440.97	163,419.39	245,021.58	.00
953 Memberships & Pu		20 017 00	20 017 00	0.0	0.0	0.0	0.0
2019 050 953 7200 DIVISION TOTALS:	.00 .00	32,217.82 32,217.82	32,217.82 32,217.82	.00 .00	.00 .00	.00	.00 .00
DIVISION TOTALS:	.00	32,217.02	32,217.02	.00	.00	.00	.00
959 Manager's Office 2019 050 959 7200	Obligations .00	27,967.22	14,025.00	13,942.22	7,425.00	6,517.22	.00
DIVISION TOTALS:	.00	27,967.22	14,025.00	13,942.22	7,425.00	6,517.22	
DEPARTMENT TOTALS:	.00	1,536,356.00	1,062,228.17	474,127.83	170,844.39	303,283.44	.00
PERCENT EXPENDED: 6		EXPENDED AND ENC		1/1/11/100	80.3	505,205122	
101 Water Works FUN							
300 Department Of Wa 301 Water Works, Bus							
2019 101 301 7200	.00	848,177.00	370,778.15	477,398.85	13,500.00	463,898.85	.00
2019 101 301 7300	.00	9,801.95	6,798.31	3,003.64	.00	3,003.64	.00
2019 101 301 7400	.00	850,913.35	488.35	850,425.00	850,000.00	425.00	.00
DIVISION TOTALS:	.00	1,708,892.30	378,064.81	1,330,827.49	863,500.00	467,327.49	.00
302 Water Works, Com	mercial Service	es					
2019 101 302 7200	.00	334,290.17	132,450.78	201,839.39	.00	201,839.39	
2019 101 302 7300	.00	211.80	211.80	.00	.00	.00	.00
DIVISION TOTALS:	.00	334,501.97	132,662.58	201,839.39	.00	201,839.39	.00
303 Water Works, Div							
2019 101 303 7200	.00	1,265,734.39	571,067.09	694,667.30	15,007.86	679,659.44	.00
2019 101 303 7300	.00	396,268.22	174,431.79	221,836.43	.00	221,836.43	.00
2019 101 303 7400 DIVISION TOTALS:	.00 .00	27,174.59 1,689,177.20	8,594.51 754,093.39	18,580.08 935,083.81	.00 15,007.86	18,580.08 920,075.95	.00 .00
DIVISION TOTALS:	.00	1,009,1//.20	734,093.39	935,063.61	15,007.86	920,075.95	.00
304 Water Works, Div			045 044 00		4.5.500.50	400 040 54	• •
2019 101 304 7200	.00	456,459.22	317,014.88	139,444.34	16,603.60	122,840.74	.00
2019 101 304 7300 2019 101 304 7400	.00	411,842.69	78,602.20	333,240.49	.00	333,240.49 4,422.45	.00
2019 101 304 7400 DIVISION TOTALS:	.00 .00	8,830.45 877,132.36	4,408.00 400,025.08	4,422.45 477,107.28	.00 16,603.60	460,503.68	.00 .00
		077,132.30	100,023.00	1///10/.20	10,003.00	100,505.00	•00
305 Div Of Wtr Quali		155 602 02	67 020 57	00 562 66	0.0	00 562 66	00
2019 101 305 7200 2019 101 305 7300	.00	155,603.23 155,926.35	67,039.57 63,555.17	88,563.66 92,371.18	.00	88,563.66 92,371.18	.00
2019 101 305 7300 2019 101 305 7400	.00	4,313.80	2,879.20	1,434.60	.00	1,434.60	.00
DIVISION TOTALS:	.00	315,843.38	133,473.94	182,369.44	.00	182,369.44	.00
			-	=		•	

101 306 RUN DATE: 08/04/2020

RUN TIME: 13.41.52

CITY OF CINCINNATI - DEPARTMENT OF FINANCE

DIVISION OF ACCOUNTS AND AUDITS

STATEMENT OF BALANCES APPROPRIATED FUNDS

AS OF 06 / 30 / 2020

PGM ID: CFSFA104

FY FND AGY OBJT	ORIGINAL AUTHORIZATION	ADJUSTED AUTHORIZATION	EXPENDITURES AMOUNT	UNEXPENDED BALANCE	ENCUMBRANCE AMOUNT	UNENCUMBERED BALANCE	PRE-ENCUMBERED AMOUNT
306 Water Works, Div	Of Engineering						
2019 101 306 7200	.00	26,254.09	3,654.16	22,599.93	.00	22,599.93	.00
2019 101 306 7300	.00	4,827.69	1,696.48	3,131.21	.00	3,131.21	.00
DIVISION TOTALS:	.00	31,081.78	5,350.64	25,731.14	.00	25,731.14	.00
307 Water Works, Div	Of Info Tech						
2019 101 307 7200	.00	155,714.56	106,590.78	49,123.78	9,785.00	39,338.78	.00
2019 101 307 7300	.00	36,194.65	36,089.54	105.11	.00	105.11	.00
2019 101 307 7400	.00	388,421.96	367,345.24	21,076.72	.00	21,076.72	.00
DIVISION TOTALS:	.00	580,331.17	510,025.56	70,305.61	9,785.00	60,520.61	.00
DEPARTMENT TOTALS:	.00	5,536,960.16	2,313,696.00	3,223,264.16	904,896.46	2,318,367.70	.00
PERCENT EXPENDED: 41		XPENDED AND ENC		0,0,	58.1	_,,,,	
102 Parking System F 130 Department Of Fin 134 Finance, Treasury 2019 102 134 7200 DIVISION TOTALS:	ance	5,135.13 5,135.13	5,135.13 5,135.13	.00	.00	.00	.00
DEPARTMENT TOTALS:	.00	5,135.13	5,135.13	.00	.00	.00	.00
PERCENT EXPENDED: 100	.0 PERCENT E	XPENDED AND ENC	JMBERED:		100.0		
240 Dept. Of Enterpri							
248 Div Of Parking Fa			400 000 00	055 050 06			
2019 102 248 7200	.00	660,941.95	403,890.99	257,050.96	.00	257,050.96	.00
2019 102 248 7300	.00	1,651.10	1,631.10	20.00	.00	20.00	.00
2019 102 248 7400	.00	29,400.34	29,035.77	364.57	.00	364.57	.00
DIVISION TOTALS:	.00	691,993.39	434,557.86	257,435.53	.00	257,435.53	.00
DEPARTMENT TOTALS:	.00	691,993.39	434,557.86	257,435.53	.00	257,435.53	.00
PERCENT EXPENDED: 62	.8 PERCENT E	XPENDED AND ENC	UMBERED:		62.8		
103 Convention-Expos	ition Center F	UND					
240 Dept. Of Enterpri 243 Duke Energy Cente	se Services						
2 43 Duke Energy Cente 2019 103 243 7200	.00	40,000.00	.00	40,000.00	.00	40,000.00	.00
DIVISION TOTALS:	.00 .00	40,000.00 40,000.00	.00 .00	40,000.00	.00 .00	40,000.00	.00 .00
DEPARTMENT TOTALS:	.00	40,000.00	.00	40,000.00	.00	40,000.00	.00
PERCENT EXPENDED:		XPENDED AND ENC		40,000.00	.0	40,000.00	•00

RUN DATE: 08/04/2020

RUN TIME: 13.41.52

CITY OF CINCINNATI - DEPARTMENT OF FINANCE

DIVISION OF ACCOUNTS AND AUDITS

STATEMENT OF BALANCES APPROPRIATED FUNDS

AS OF 06 / 30 / 2020

PGM ID: CFSFA104

2.3

PAGE:

ORIGINAL ADJUSTED EXPENDITURES UNEXPENDED ENCUMBRANCE UNENCUMBERED PRE-ENCUMBERED FY FND AGY OBJT AUTHORIZATION AUTHORIZATION AMOUNT AMOUNT BALANCE BALANCE AMOUNT 104 General Aviation FUND 230 Dept Of Transportation & Engin 234 Div Of Aviation 2019 104 234 7200 71,482.09 49,688.39 21,793.70 .00 21,793.70 .00 7300 4,754.90 4,754.90 2019 104 234 .00 5,349.22 594.32 .00 .00 2019 104 7400 9,834.53 3,012.17 6,822.36 .00 234 .00 6,822.36 .00 2019 104 234 7600 .00 47,310.00 47,310.00 .00 .00 .00 .00 2019 104 234 7700 .00 78.81 78.81 .00 78.81 .00 .00 DIVISION TOTALS: .00 134,054.65 100,604.88 33,449.77 .00 33,449.77 .00 .00 DEPARTMENT TOTALS: 134,054.65 100,604.88 33,449.77 .00 33,449.77 .00 PERCENT EXPENDED: 75.0 PERCENT EXPENDED AND ENCUMBERED: 75.0 105 Municipal Golf FUND 190 Dept Of Public Recreation 195 Recreation Golf 2019 105 195 7200 .00 51,494.08 25,659.11 25,834.97 19,857.00 5,977.97 .00 2019 105 195 7400 .00 7,327.01 2,454.80 4,872.21 4,872.21 .00 .00 DIVISION TOTALS: 28,113.91 .00 58,821.09 30,707.18 19,857.00 10,850.18 .00 .00 58,821.09 DEPARTMENT TOTALS: 28,113.91 30,707.18 .00 19,857.00 10,850.18 PERCENT EXPENDED: 47.8 PERCENT EXPENDED AND ENCUMBERED: 81.6 107 Stormwater Management FUND 100 Office Of The City Manager 104 Office Of Environmental Qualities 2019 107 104 7200 .00 27,903.85 27,903.85 .00 .00 .00 .00 DIVISION TOTALS: .00 27,903.85 27,903.85 .00 .00 .00 .00 DEPARTMENT TOTALS: .00 27,903.85 27,903.85 .00 .00 .00 PERCENT EXPENDED: 100.0 PERCENT EXPENDED AND ENCUMBERED: 100.0 200 Department Of Parks 202 Parks, Operations & Facility Mgmt .00 2019 107 202 7300 8,453.32 402.50 8,050.82 .00 8,050.82 .00 DIVISION TOTALS: .00 8,453.32 402.50 8,050.82 .00 8,050.82 .00 DEPARTMENT TOTALS: .00 8,453.32 402.50 8,050.82 .00 8,050.82 .00 PERCENT EXPENDED: 4.8 PERCENT EXPENDED AND ENCUMBERED: 4.8 250 Dept Of Public Services 253 Div Of Neighborhood Operations .00 2019 107 253 7200 .00 114,497.38 108,305.91 6,191.47 6,191.47 .00 2019 107 253 7300 .00 20,667.84 17,200.48 3,467.36 .00 3,467.36 .00 .00 110,000.00 2019 107 253 7600 307,055.93 197,055.93 110,000.00 .00 .00 .00 DIVISION TOTALS: 442,221.15 322,562.32 119,658.83 110,000.00 9,658.83 .00 .00 DEPARTMENT TOTALS: 442,221.15 322,562.32 119,658.83 110,000.00 9,658.83 .00 PERCENT EXPENDED: 72.9 PERCENT EXPENDED AND ENCUMBERED: 97.8

RUN DATE: 08/04/2020

RUN TIME: 13.41.52

CITY OF CINCINNATI - DEPARTMENT OF FINANCE

DIVISION OF ACCOUNTS AND AUDITS

STATEMENT OF BALANCES APPROPRIATED FUNDS

AS OF 06 / 30 / 2020

PGM ID: CFSFA104

FY FND AGY OBJT	ORIGINAL AUTHORIZATION	ADJUSTED AUTHORIZATION	EXPENDITURES AMOUNT	UNEXPENDED BALANCE	ENCUMBRANCE AMOUNT	UNENCUMBERED BALANCE	PRE-ENCUMBERED AMOUNT
310 Open							
311 Stormwater Manage							
2019 107 311 7100	.00	25,000.00	18,022.19	6,977.81	.00	6,977.81	.00
2019 107 311 7200	.00	804,743.02	691,348.34	113,394.68	57,428.73	55,965.95	.00
2019 107 311 7300	.00	48,373.92	42,746.54	5,627.38	.00	5,627.38	.00
2019 107 311 7400	.00	332.92	238.95	93.97	.00	93.97	.00
2019 107 311 7600	.00	31,129.71	31,129.51	.20	.00	.20	.00
DIVISION TOTALS:	.00	909,579.57	783,485.53	126,094.04	57,428.73	68,665.31	.00
DEPARTMENT TOTALS: PERCENT EXPENDED: 86	.00	909,579.57 XPENDED AND ENC	783,485.53	126,094.04	57,428.73 92.5	68,665.31	.00
PERCENT EXPENDED: 80	.I PERCENT E	XPENDED AND ENCO	JMBERED:		92.5		
151 Bond Retirement	- City FUND						
130 Department Of Fin 134 Finance, Treasury							
2019 151 134 7200	.00	43,493.56	28,852.12	14,641.44	.00	14,641.44	.00
DIVISION TOTALS:	.00	43,493.56	28,852.12	14,641.44	.00	14,641.44	.00
DIVISION TOTALS:	.00	43,493.50	20,052.12	14,041.44	.00	14,041.44	.00
DEPARTMENT TOTALS:	.00	43,493.56	28,852.12	14,641.44	.00	14,641.44	.00
PERCENT EXPENDED: 66	.3 PERCENT E	XPENDED AND ENC	IMBERED:		66.3		
200 Department Of Par 202 Parks, Operations	& Facility Mg						
2019 301 202 7200	.00	5,454.05	4,347.00	1,107.05	.00	1,107.05	
2019 301 202 7300	.00	19,063.70	8,540.55				
DIVISION TOTALS:	.00	24,517.75		10,523.15	.00	10,523.15	.00
		24,517.75	12,887.55	10,523.15 11,630.20	.00 .00		.00
DEPARTMENT TOTALS:	.00	24,517.75	12,887.55	,	.00	10,523.15	.00 .00
	.00	·	12,887.55	11,630.20	.00	10,523.15 11,630.20	.00 .00
DEPARTMENT TOTALS: PERCENT EXPENDED: 52 250 Dept Of Public Se	.00 .6 PERCENT E	24,517.75	12,887.55	11,630.20	.00	10,523.15 11,630.20	.00 .00
DEPARTMENT TOTALS: PERCENT EXPENDED: 52 250 Dept Of Public Se 252 Traffic And Road	.00 .6 PERCENT E rvices Operations	24,517.75 EXPENDED AND ENCU	12,887.55 IMBERED:	11,630.20 11,630.20	.00 .00 52.6	10,523.15 11,630.20 11,630.20	.00
DEPARTMENT TOTALS: PERCENT EXPENDED: 52 250 Dept Of Public Se 252 Traffic And Road 2019 301 252 7200	.00 .6 PERCENT E rvices Operations .00	24,517.75 EXPENDED AND ENCO	12,887.55 IMBERED: 24,643.09	11,630.20 11,630.20 48,679.35	.00 .00 52.6	10,523.15 11,630.20 11,630.20 48,679.35	.00
DEPARTMENT TOTALS: PERCENT EXPENDED: 52 250 Dept Of Public Se 252 Traffic And Road 2019 301 252 7200 2019 301 252 7300	.00 .6 PERCENT E rvices Operations .00	24,517.75 EXPENDED AND ENCO 73,322.44 138,992.34	12,887.55 IMBERED: 24,643.09 99,342.78	11,630.20 11,630.20 48,679.35 39,649.56	.00 .00 52.6	10,523.15 11,630.20 11,630.20 48,679.35 39,649.56	.00
DEPARTMENT TOTALS: PERCENT EXPENDED: 52 250 Dept Of Public Se 252 Traffic And Road 2019 301 252 7200 2019 301 252 7300 2019 301 252 7400	.00 .6 PERCENT E rvices Operations .00 .00	24,517.75 EXPENDED AND ENCO 73,322.44 138,992.34 19,718.10	12,887.55 JMBERED: 24,643.09 99,342.78 8,261.78	11,630.20 11,630.20 48,679.35 39,649.56 11,456.32	.00 .00 52.6	10,523.15 11,630.20 11,630.20 48,679.35 39,649.56 11,456.32	.00 .00
DEPARTMENT TOTALS: PERCENT EXPENDED: 52 250 Dept Of Public Se 252 Traffic And Road 2019 301 252 7300 2019 301 252 7400 2019 301 252 7600	.00 .6 PERCENT E rvices Operations .00 .00 .00	24,517.75 EXPENDED AND ENCO 73,322.44 138,992.34 19,718.10 15,684.00	12,887.55 IMBERED: 24,643.09 99,342.78 8,261.78 15,684.00	11,630.20 11,630.20 48,679.35 39,649.56 11,456.32 .00	.00 .00 52.6	10,523.15 11,630.20 11,630.20 48,679.35 39,649.56 11,456.32 .00	.00
DEPARTMENT TOTALS: PERCENT EXPENDED: 52 250 Dept Of Public Se 252 Traffic And Road 2019 301 252 7200 2019 301 252 7300 2019 301 252 7400	.00 .6 PERCENT E rvices Operations .00 .00	24,517.75 EXPENDED AND ENCO 73,322.44 138,992.34 19,718.10	12,887.55 JMBERED: 24,643.09 99,342.78 8,261.78	11,630.20 11,630.20 48,679.35 39,649.56 11,456.32	.00 .00 52.6	10,523.15 11,630.20 11,630.20 48,679.35 39,649.56 11,456.32	.00
DEPARTMENT TOTALS: PERCENT EXPENDED: 52 250 Dept Of Public Se 252 Traffic And Road 2019 301 252 7200 2019 301 252 7300 2019 301 252 7600 2019 301 252 7600 DIVISION TOTALS: 253 Div Of Neighborho	.00 .6 PERCENT E rvices Operations .00 .00 .00 .00 .00 .00 .00 .00 .00 .0	24,517.75 EXPENDED AND ENCO 73,322.44 138,992.34 19,718.10 15,684.00 247,716.88	12,887.55 IMBERED: 24,643.09 99,342.78 8,261.78 15,684.00 147,931.65	11,630.20 11,630.20 48,679.35 39,649.56 11,456.32 .00 99,785.23	.00 .00 52.6	10,523.15 11,630.20 11,630.20 48,679.35 39,649.56 11,456.32 .00 99,785.23	.00
DEPARTMENT TOTALS: PERCENT EXPENDED: 52 250 Dept Of Public Se 252 Traffic And Road 2019 301 252 7300 2019 301 252 7400 2019 301 252 7600 DIVISION TOTALS: 253 Div Of Neighborho 2019 301 253 7200	.00 .6 PERCENT E rvices Operations .00 .00 .00 .00 .00 .00 .00 .00 .00	24,517.75 EXPENDED AND ENCO 73,322.44 138,992.34 19,718.10 15,684.00 247,716.88	12,887.55 JMBERED: 24,643.09 99,342.78 8,261.78 15,684.00 147,931.65	11,630.20 11,630.20 48,679.35 39,649.56 11,456.32 .00 99,785.23	.00 .00 52.6 .00 .00 .00 .00	10,523.15 11,630.20 11,630.20 48,679.35 39,649.56 11,456.32 .00 99,785.23	.00 .00
DEPARTMENT TOTALS: PERCENT EXPENDED: 52 250 Dept Of Public Se 252 Traffic And Road 2019 301 252 7300 2019 301 252 7400 2019 301 252 7600 DIVISION TOTALS: 253 Div Of Neighborho 2019 301 253 7200 2019 301 253 7300	.00 .6 PERCENT E rvices Operations .00 .00 .00 .00 .00 .00 .00 .00 .00 .0	73,322.44 138,992.34 19,718.10 15,684.00 247,716.88 95,345.27 32,396.08	12,887.55 IMBERED: 24,643.09 99,342.78 8,261.78 15,684.00 147,931.65 27,449.87 29,553.34	11,630.20 11,630.20 48,679.35 39,649.56 11,456.32 .00 99,785.23 67,895.40 2,842.74	.00 .00 52.6 .00 .00 .00 .00 .00	10,523.15 11,630.20 11,630.20 48,679.35 39,649.56 11,456.32 .00 99,785.23	.00 .00 .00 .00 .00 .00
DEPARTMENT TOTALS: PERCENT EXPENDED: 52 250 Dept Of Public Se 252 Traffic And Road 2019 301 252 7300 2019 301 252 7400 2019 301 252 7600 DIVISION TOTALS: 253 Div Of Neighborho 2019 301 253 7200 2019 301 253 7300 2019 301 253 7400	.00 .6 PERCENT E rvices Operations .00 .00 .00 .00 .00 .00 .00 .00 .00 .0	24,517.75 EXPENDED AND ENCO 73,322.44 138,992.34 19,718.10 15,684.00 247,716.88 95,345.27 32,396.08 263.86	12,887.55 IMBERED: 24,643.09 99,342.78 8,261.78 15,684.00 147,931.65 27,449.87 29,553.34 10.04	11,630.20 11,630.20 48,679.35 39,649.56 11,456.32 .00 99,785.23 67,895.40 2,842.74 253.82	.00 .00 52.6 .00 .00 .00 .00 .00	10,523.15 11,630.20 11,630.20 48,679.35 39,649.56 11,456.32 .00 99,785.23 67,895.40 2,842.74 253.82	.00 .00 .00 .00 .00 .00 .00
DEPARTMENT TOTALS: PERCENT EXPENDED: 52 250 Dept Of Public Se 252 Traffic And Road 2019 301 252 7300 2019 301 252 7400 2019 301 252 7600 DIVISION TOTALS: 253 Div Of Neighborho 2019 301 253 7200 2019 301 253 7300	.00 .6 PERCENT E rvices Operations .00 .00 .00 .00 .00 .00 .00 .00 .00 .0	73,322.44 138,992.34 19,718.10 15,684.00 247,716.88 95,345.27 32,396.08	12,887.55 IMBERED: 24,643.09 99,342.78 8,261.78 15,684.00 147,931.65 27,449.87 29,553.34	11,630.20 11,630.20 48,679.35 39,649.56 11,456.32 .00 99,785.23 67,895.40 2,842.74	.00 .00 52.6 .00 .00 .00 .00 .00	10,523.15 11,630.20 11,630.20 48,679.35 39,649.56 11,456.32 .00 99,785.23	.00 .00 .00 .00 .00 .00 .00
DEPARTMENT TOTALS: PERCENT EXPENDED: 52 250 Dept Of Public Se 252 Traffic And Road 2019 301 252 7300 2019 301 252 7400 2019 301 252 7600 DIVISION TOTALS: 253 Div Of Neighborho 2019 301 253 7200 2019 301 253 7300 2019 301 253 7400	.00 .6 PERCENT E rvices Operations .00 .00 .00 .00 .00 .00 .00 .00 .00 .0	24,517.75 EXPENDED AND ENCO 73,322.44 138,992.34 19,718.10 15,684.00 247,716.88 95,345.27 32,396.08 263.86	12,887.55 IMBERED: 24,643.09 99,342.78 8,261.78 15,684.00 147,931.65 27,449.87 29,553.34 10.04 57,013.25 204,944.90	11,630.20 11,630.20 48,679.35 39,649.56 11,456.32 .00 99,785.23 67,895.40 2,842.74 253.82	.00 .00 52.6 .00 .00 .00 .00 .00	10,523.15 11,630.20 11,630.20 48,679.35 39,649.56 11,456.32 .00 99,785.23 67,895.40 2,842.74 253.82	.00 .00 .00 .00 .00 .00 .00 .00

RUN DATE: 08/04/2020

RUN TIME: 13.41.52

CITY OF CINCINNATI - DEPARTMENT OF FINANCE

DIVISION OF ACCOUNTS AND AUDITS

STATEMENT OF BALANCES APPROPRIATED FUNDS

AS OF 06 / 30 / 2020

PGM ID: CFSFA104

FY FND AGY OBJT	ORIGINAL AUTHORIZATION	ADJUSTED AUTHORIZATION	EXPENDITURES AMOUNT	UNEXPENDED BALANCE	ENCUMBRANCE AMOUNT	UNENCUMBERED BALANCE	PRE-ENCUMBERED AMOUNT
302 Income Tax Infra							
100 Office Of The Cit							
102 Office Of Budget				4		4 555 50	
2019 302 102 7200	.00	6,956.12	2,398.53	4,557.59	.00	4,557.59	.00
2019 302 102 7400 DIVISION TOTALS:	.00 .00	113.57 7,069.69	18.93 2,417.46	94.64 4,652.23	.00 .00	94.64 4,652.23	.00 .00
DIVISION TOTALS:	.00	7,009.09	2,417.40	4,052.25	.00	4,052.25	.00
DEPARTMENT TOTALS:	.00	7,069.69	2,417.46	4,652.23	.00	4,652.23	.00
PERCENT EXPENDED: 34	4.2 PERCENT E	XPENDED AND ENC	IMBERED:	-	34.2	-	
100							
190 Dept Of Public Re 194 Recreation Mainte							
2019 302 194 7200	.00	2,960.96	839.00	2,121.96	.00	2,121.96	.00
2019 302 194 7300	.00	42,287.54	17,997.06	24,290.48	.00	24,290.48	.00
DIVISION TOTALS:	.00	45,248.50	18,836.06	26,412.44	.00	26,412.44	.00
		-	-	-		-	
DEPARTMENT TOTALS:	.00	45,248.50	18,836.06	26,412.44	.00	26,412.44	.00
PERCENT EXPENDED: 43	1.6 PERCENT E.	XPENDED AND ENC	JMBERED:		41.6		
200 Department Of Pai	rka						
202 Parks, Operations		mt					
2019 302 202 7300	.00	1,950.15	259.00	1,691.15	.00	1,691.15	.00
DIVISION TOTALS:	.00	1,950.15	259.00	1,691.15	.00	1,691.15	.00
DEPARTMENT TOTALS:	.00	1,950.15	259.00	1,691.15	.00	1,691.15	.00
PERCENT EXPENDED: 13	3.3 PERCENT E.	XPENDED AND ENC	JMBERED:		13.3		
230 Dept Of Transport	tation & Engin						
233 Division Of Engir							
2019 302 233 7200	.00	50,759.10	50,000.00	759.10	.00	759.10	.00
2019 302 233 7300	.00	1,856.54	1,197.47	659.07	.00	659.07	.00
DIVISION TOTALS:	.00	52,615.64	51,197.47	1,418.17	.00	1,418.17	.00
	a. – .						
239 Division Of Traft		1 007 40	1 067 40	222 22	0.0	222 22	0.0
2019 302 239 7300 2019 302 239 7400	.00	1,287.40 661.26	1,067.40 548.69	220.00 112.57	.00	220.00 112.57	.00
DIVISION TOTALS:	.00 .00	1,948.66	1,616.09	332.57	.00 .00	332.57	.00
		_,,,,,,,,,	_,0_000	552.57		552157	
DEPARTMENT TOTALS:	.00	54,564.30	52,813.56	1,750.74	.00	1,750.74	.00
PERCENT EXPENDED: 96	5.8 PERCENT E.	XPENDED AND ENC	JMBERED:		96.8		
050							
250 Dept Of Public Se 251 Office Of The Dir							
2019 302 251 7200	.00	24,437.12	437.12	24,000.00	.00	24,000.00	.00
2019 302 251 7200 2019 302 251 7300	.00	5,297.86	4,897.49	400.37	.00	400.37	.00
2019 302 251 7300	.00	391.00	.00	391.00	.00	391.00	.00
DIVISION TOTALS:	.00	30,125.98	5,334.61	24,791.37	.00	24,791.37	.00
						,	
252 Traffic And Road							
2019 302 252 7200	.00	35,971.11	31,462.74	4,508.37	.00	4,508.37	.00
2019 302 252 7300	.00	145,630.65	99,006.68	46,623.97	.00	46,623.97	.00
2019 302 252 7400	.00	2,103.07	.00	2,103.07	.00	2,103.07	.00
DIVISION TOTALS:	.00	183,704.83	130,469.42	53,235.41	.00	53,235.41	.00

RUN DATE: 08/04/2020

RUN TIME: 13.41.52

CITY OF CINCINNATI - DEPARTMENT OF FINANCE

DIVISION OF ACCOUNTS AND AUDITS

STATEMENT OF BALANCES APPROPRIATED FUNDS

AS OF 06 / 30 / 2020

PGM ID: CFSFA104

FY FND AGY OBJT	ORIGINAL AUTHORIZATION	ADJUSTED AUTHORIZATION	EXPENDITURES AMOUNT	UNEXPENDED BALANCE	ENCUMBRANCE AMOUNT	UNENCUMBERED BALANCE	PRE-ENCUMBERED AMOUNT
255 Div Of City Facil	lity Mamt						
2019 302 255 7200	.00	184,558.02	155,022.08	29,535.94	.00	29,535.94	.00
2019 302 255 7300	.00	42,352.73	37,201.89	5,150.84	.00	5,150.84	.00
2019 302 255 7400	.00	1,519.30	16.70	1,502.60	.00	1,502.60	.00
DIVISION TOTALS:	.00	228,430.05	192,240.67	36,189.38	.00	36,189.38	.00
		,		,		,	
DEPARTMENT TOTALS: PERCENT EXPENDED: 74	.00 4.2 PERCENT E	442,260.86 EXPENDED AND ENC	328,044.70 UMBERED:	114,216.16	.00 74.2	114,216.16	.00
920 Employee Benefits 924 Lump Sum Payment	s (Cont)						
2019 302 924 7100	.00	129,277.70	.00	129,277.70	129,277.69	.01	.00
DIVISION TOTALS:	.00	129,277.70	.00	129,277.70	129,277.69	.01	.00
DIVIDION TOTTED.	•••	123/277.70		113/11/1/0	125/277.05	•••	•••
DEPARTMENT TOTALS: PERCENT EXPENDED:	.00 .0 PERCENT E	129,277.70 EXPENDED AND ENC	.00 UMBERED:	129,277.70	129,277.69 100.0	.01	.00
306 Municipal Motor		FUND					
250 Dept Of Public Se							
252 Traffic And Road		0	00 005 55		0 655 00	4.4 000 00	0.0
2019 306 252 7200	.00	37,792.47	20,897.65	16,894.82	2,657.00	14,237.82	.00
2019 306 252 7300	.00	59,578.53	50,567.42	9,011.11	.00	9,011.11	.00
2019 306 252 7400	.00	366.35	.00	366.35	.00	366.35	.00
DIVISION TOTALS:	.00	97,737.35	71,465.07	26,272.28	2,657.00	23,615.28	.00
DEPARTMENT TOTALS:	.00	97,737.35	71,465.07	26,272.28	2,657.00	23,615.28	.00
PERCENT EXPENDED: 73	3.1 PERCENT E	EXPENDED AND ENC	JMBERED:		75.8		
318 Sawyer Point FUN	ND						
200 Department Of Par 202 Parks, Operations		rm+					
2019 318 202 7200	.00	129,506.51	76,788.48	52,718.03	.00	52,718.03	.00
2019 318 202 7300	.00	89,703.24	32,969.57	56,733.67	.00	56,733.67	.00
2019 318 202 7400	.00	3,473.93	3,275.00	198.93	.00	198.93	.00
DIVISION TOTALS:	.00	222,683.68	113,033.05	109,650.63	.00	109,650.63	.00
DEPARTMENT TOTALS: PERCENT EXPENDED: 50	.00 0.8 PERCENT B	222,683.68 EXPENDED AND ENC	113,033.05 UMBERED:	109,650.63	.00	109,650.63	.00
323 Recreation Speci 190 Dept Of Public Re		FUND					
191 Recreation West 1							
2019 323 191 7200	.00	27,335.94	17,476.77	9,859.17	.00	9,859.17	.00
2019 323 191 7300	.00	1,573.68	1,556.18	17.50	.00	17.50	.00
DIVISION TOTALS:	.00	28,909.62	19,032.95	9,876.67	.00	9,876.67	.00
192 Recreation East P	Region						
2019 323 192 7200	.00	40,733.25	32,440.28	8,292.97	.00	8,292.97	.00
2019 323 192 7300	.00	10,548.06	10,373.95	174.11	.00	174.11	.00
2019 323 192 7400	.00	1,400.00	1,400.00	.00	.00	.00	.00
DIVISION TOTALS:	.00	52,681.31	44,214.23	8,467.08	.00	8,467.08	.00

323 193 RUN DATE: 08/04/2020

RUN TIME: 13.41.52

CITY OF CINCINNATI - DEPARTMENT OF FINANCE

DIVISION OF ACCOUNTS AND AUDITS

STATEMENT OF BALANCES APPROPRIATED FUNDS AS OF 06 / 30 / 2020

PGM ID: CFSFA104 PAGE: 27

FY FND AGY OBJT	ORIGINAL AUTHORIZATION	ADJUSTED AUTHORIZATION	EXPENDITURES AMOUNT	UNEXPENDED BALANCE	ENCUMBRANCE AMOUNT	UNENCUMBERED BALANCE	PRE-ENCUMBERED AMOUNT
193 Recreation Centra	l Region						
2019 323 193 7200	.00	12,499.88	6,482.60	6,017.28	.00	6,017.28	.00
2019 323 193 7300	.00	4,245.43	3,651.93	593.50	.00	593.50	.00
2019 323 193 7400	.00	4,299.00	3,000.00	1,299.00	.00	1,299.00	.00
DIVISION TOTALS:	.00	21,044.31	13,134.53	7,909.78	.00	7,909.78	.00
197 Recreation Athlet	ics						
2019 323 197 7200	.00	36,612.36	9,721.08	26,891.28	.00	26,891.28	.00
2019 323 197 7300	.00	7,628.69	5,943.36	1,685.33	.00	1,685.33	.00
2019 323 197 7400	.00	11,586.38	8,192.01	3,394.37	.00	3,394.37	.00
DIVISION TOTALS:	.00	55,827.43	23,856.45	31,970.98	.00	31,970.98	.00
199 Recreation Admini	stration						
2019 323 199 7200	.00	2,628.00	243.00	2,385.00	.00	2,385.00	.00
2019 323 199 7300	.00	850.00	850.00	.00	.00	.00	.00
DIVISION TOTALS:	.00	3,478.00	1,093.00	2,385.00	.00	2,385.00	.00
DEPARTMENT TOTALS:	.00	161,940.67	101,331.16	60,609.51	.00	60,609.51	.00
PERCENT EXPENDED: 62		EXPENDED AND ENCU		00,003.31	62.6	00,003.31	.00
329 Cincinnati River 200 Department Of Par 202 Parks, Operations 2019 329 202 7200 2019 329 202 7300 DIVISION TOTALS:	ks		36,018.29 45,122.58 81,140.87	39,355.98 11,080.17 50,436.15	.00 .00 .00	39,355.98 11,080.17 50,436.15	.00 .00 .00
DEPARTMENT TOTALS:	.00	131,577.02	81,140.87	50,436.15	.00	50,436.15	.00
PERCENT EXPENDED: 61 347 Hazard Abatement 210 Dept Of Bldgs & I	Fund FUND	EXPENDED AND ENC	JMBERED:		61.7		
212 Bldg & Inspection							
2019 347 212 7200 DIVISION TOTALS:	.00 .00	393,792.62 393,792.62	164,058.45 164,058.45	229,734.17 229,734.17	226,563.00 226,563.00	3,171.17 3,171.17	.00 .00
DIVISION TOTALS:	.00	393,792.02	104,038.43	229,/34.1/	220,303.00	3,1/1.1/	.00
DEPARTMENT TOTALS:	.00	393,792.62	164,058.45	229,734.17	226,563.00	3,171.17	.00
PERCENT EXPENDED: 41	./ PERCENT E	EXPENDED AND ENCU	IMBERED:		99.2		
358 Bond Hill Rosela 160 Community Develop 164 Division Of Commu 2019 358 164 7400	mt	on & Revitalizat 25,989.60	tion Operations	FUND	.00	.00	.00
DIVISION TOTALS:	.00	25,989.60	25,989.60	.00	.00	.00	.00
DEPARTMENT TOTALS: PERCENT EXPENDED: 100	.00 .0 PERCENT E	25,989.60 EXPENDED AND ENCU	25,989.60 JMBERED:	.00	.00	.00	.00

RUN DATE: 08/04/2020

RUN TIME: 13.41.52

CITY OF CINCINNATI - DEPARTMENT OF FINANCE

DIVISION OF ACCOUNTS AND AUDITS

STATEMENT OF BALANCES APPROPRIATED FUNDS

AS OF 06 / 30 / 2020

PGM ID: CFSFA104

	OBJT	ORIGINAL AUTHORIZATION	ADJUSTED AUTHORIZATION	EXPENDITURES AMOUNT	UNEXPENDED BALANCE	ENCUMBRANCE AMOUNT	UNENCUMBERED E BALANCE	PRE-ENCUMBERED AMOUNT
864 911 Cell								
		ology Solution						
		ology Solutions		06 060 00	п ооо оо	п ооо оо	0.0	0.0
2019 364 091		.00	94,688.00	86,868.00	7,820.00	7,820.00	.00	.00
2019 364 091 2019 364 091		.00	112,000.00	112,000.00	.00	.00	.00	.00
2019 364 091 DIVISION TOTAL		.00 .00	141,841.66	141,841.66	.00	.00	.00 .00	.00
DIVISION TOTAL	<i>ن</i> ې:	.00	348,529.66	340,709.66	7,820.00	7,820.00	.00	.00
DEPARTMENT TOT PERCENT EXPEND		.00 7.8 PERCENT B	348,529.66 EXPENDED AND ENC	340,709.66 IMBERED:	7,820.00	7,820.00 100.0	.00	.00
100 Office Of	The Gi	tu. Managan						
100 Office of 103 Emergency								
2019 364 103		.00	56,675.00	35,173.56	21,501.44	.00	21,501.44	.00
2019 364 103		.00	89,123.32	88,823.75	299.57	.00	299.57	.00
DIVISION TOTAL	s:	.00	145,798.32	123,997.31	21,801.01	.00	21,801.01	.00
DEPARTMENT TOT	TALS:	.00	145,798.32	123,997.31	21,801.01	.00	21,801.01	.00
PERCENT EXPEND	DED: 8.	5.0 PERCENT B	EXPENDED AND ENC	JMBERED:		85.0		
253 Div Of Noi		ood Operations	33,512.69	24,655.37	0 057 30			
2019 377 253		.00 .00	33,512.69	24,655.37 24,655.37	8,857.32 8,857.32	8,857.32 8,857.32	.00 .00	.00 .00
2019 377 253 DIVISION TOTAL DEPARTMENT TOT	S: TALS:	.00	33,512.69 33,512.69	24,655.37 24,655.37	8,857.32 8,857.32	8,857.32 8,857.32		
2019 377 253 DIVISION TOTAL DEPARTMENT TOT	S: TALS:	.00	33,512.69	24,655.37 24,655.37	8,857.32 8,857.32	8,857.32	.00	.00
2019 377 253 DIVISION TOTAL DEPARTMENT TOT PERCENT EXPEND	S: TALS: DED: 7	.00 .00 3.6 PERCENT E	33,512.69 33,512.69	24,655.37 24,655.37	8,857.32 8,857.32	8,857.32 8,857.32	.00	.00
2019 377 253 DIVISION TOTAL DEPARTMENT TOT PERCENT EXPEND 395 Community 260 Department	S: CALS: DED: 7. Healt: Of Pu	.00 .00 3.6 PERCENT E h Center FUND blic Health	33,512.69 33,512.69	24,655.37 24,655.37	8,857.32 8,857.32	8,857.32 8,857.32	.00	.00
2019 377 253 DIVISION TOTAL DEPARTMENT TOT PERCENT EXPEND 395 Community 260 Department 265 Primary He	S: TALS: DED: 7. THealt. TOF Pu. ealth C	.00 .00 3.6 PERCENT H h Center FUND blic Health are - H.C.	33,512.69 33,512.69 EXPENDED AND ENC	24,655.37 24,655.37 UMBERED:	8,857.32 8,857.32	8,857.32 8,857.32 100.0	.00	.00
2019 377 253 DIVISION TOTAL DEPARTMENT TOT PERCENT EXPEND 395 Community 260 Department 265 Primary He 2019 395 265	S: CALS: DED: 7: Healt. Of Pullsalth Co 7200	.00 .00 3.6 PERCENT H h Center FUND blic Health are - H.C.	33,512.69 33,512.69 EXPENDED AND ENCO	24,655.37 24,655.37 UMBERED: 303,691.04	8,857.32 8,857.32	8,857.32 8,857.32 100.0	.00 .00	.00
2019 377 253 DIVISION TOTAL DEPARTMENT TOT PERCENT EXPEND 395 Community 260 Department 265 Primary He 2019 395 265 2019 395 265	AS: CALS: DED: 7 Healt. Of Pullealth Control 7200 7300	.00 .00 3.6 PERCENT E h Center FUND blic Health are - H.C00 .00	33,512.69 33,512.69 EXPENDED AND ENCO	24,655.37 24,655.37 JMBERED: 303,691.04 33,196.27	8,857.32 8,857.32 310,132.90 82,767.61	8,857.32 8,857.32 100.0	.00 .00 310,132.90 82,767.61	.00
2019 377 253 DIVISION TOTAL DEPARTMENT TOT PERCENT EXPEND 395 Community 260 Department 265 Primary He 2019 395 265 2019 395 265	ALS: DED: 7. Healt. OF Pu. ealth C. 7200 7300 7400	.00 .00 3.6 PERCENT F th Center FUND blic Health are - H.C00 .00 .00	33,512.69 33,512.69 EXPENDED AND ENCO 613,823.94 115,963.88 133,741.17	24,655.37 24,655.37 IMBERED: 303,691.04 33,196.27 75,717.07	8,857.32 8,857.32 310,132.90 82,767.61 58,024.10	8,857.32 8,857.32 100.0 .00 .00	.00 .00 310,132.90 82,767.61 58,024.10	.00
2019 377 253 DIVISION TOTAL DEPARTMENT TOT PERCENT EXPEND 395 Community 260 Department 265 Primary He 2019 395 265 2019 395 265	ALS: DED: 7. Healt. OF Pu. ealth C. 7200 7300 7400	.00 .00 3.6 PERCENT E h Center FUND blic Health are - H.C00 .00	33,512.69 33,512.69 EXPENDED AND ENCO	24,655.37 24,655.37 JMBERED: 303,691.04 33,196.27	8,857.32 8,857.32 310,132.90 82,767.61	8,857.32 8,857.32 100.0	.00 .00 310,132.90 82,767.61	.00
2019 377 253 DIVISION TOTAL DEPARTMENT TOT PERCENT EXPEND 395 Community 260 Department 265 Primary He 2019 395 265 2019 395 265 DIVISION TOTAL 266 School & A	ES: PED: 7: PHealt. C Of Pu. Calth C 7200 7300 7400 CS: Adolesce	.00 .00 3.6 PERCENT H h Center FUND blic Health are - H.C00 .00 .00 .00 ent Health	33,512.69 33,512.69 EXPENDED AND ENCO 613,823.94 115,963.88 133,741.17 863,528.99	24,655.37 24,655.37 UMBERED: 303,691.04 33,196.27 75,717.07 412,604.38	8,857.32 8,857.32 310,132.90 82,767.61 58,024.10 450,924.61	8,857.32 8,857.32 100.0 .00 .00 .00	310,132.90 82,767.61 58,024.10 450,924.61	.00
2019 377 253 DIVISION TOTAL DEPARTMENT TOT PERCENT EXPEND 395 Community 260 Department 265 Primary He 2019 395 265 2019 395 265 DIVISION TOTAL 266 School & A 2019 395 266	Adolesce	.00 .00 3.6 PERCENT H h Center FUND blic Health are - H.C00 .00 .00 .00 ent Health	33,512.69 33,512.69 EXPENDED AND ENCO 613,823.94 115,963.88 133,741.17 863,528.99	24,655.37 24,655.37 JMBERED: 303,691.04 33,196.27 75,717.07 412,604.38 52,300.49	8,857.32 8,857.32 310,132.90 82,767.61 58,024.10 450,924.61	8,857.32 8,857.32 100.0 .00 .00 .00	.00 .00 310,132.90 82,767.61 58,024.10 450,924.61	.00 .00
2019 377 253 DIVISION TOTAL DEPARTMENT TOT PERCENT EXPEND 395 Community 260 Department 265 Primary He 2019 395 265 2019 395 265 DIVISION TOTAL 266 School & A 2019 395 266 2019 395 266	ALS: OED: 7. F Healt. OF Pu. Ealth C. 7200 7400 7400 SS: Modesc 7200 7300 7300 7300	.00 .00 3.6 PERCENT B h Center FUND blic Health are - H.C00 .00 .00 .00 ent Health	33,512.69 33,512.69 EXPENDED AND ENCO 613,823.94 115,963.88 133,741.17 863,528.99 99,244.40 61,112.59	24,655.37 24,655.37 JMBERED: 303,691.04 33,196.27 75,717.07 412,604.38 52,300.49 1,485.17	8,857.32 8,857.32 310,132.90 82,767.61 58,024.10 450,924.61 46,943.91 59,627.42	8,857.32 8,857.32 100.0 .00 .00 .00 .00	.00 .00 310,132.90 82,767.61 58,024.10 450,924.61 46,943.91 59,627.42	.00 .00
2019 377 253 DIVISION TOTAL DEPARTMENT TOT PERCENT EXPEND 395 Community 260 Department 265 Primary He 2019 395 265 2019 395 265 2019 395 265 DIVISION TOTAL 266 School & A 2019 395 266 2019 395 266 2019 395 266	CALS: DED: 7. Healt.: Of Pu. Pulled th C. 7200 7300 7400 SS: dolesc. 7200 7300 7400	.00 .00 3.6 PERCENT E th Center FUND blic Health are - H.C00 .00 .00 .00 ent Health	33,512.69 33,512.69 EXPENDED AND ENCO 613,823.94 115,963.88 133,741.17 863,528.99 99,244.40 61,112.59 9,874.12	24,655.37 24,655.37 JMBERED: 303,691.04 33,196.27 75,717.07 412,604.38 52,300.49 1,485.17 7,128.83	8,857.32 8,857.32 310,132.90 82,767.61 58,024.10 450,924.61 46,943.91 59,627.42 2,745.29	8,857.32 8,857.32 100.0 .00 .00 .00 .00	.00 .00 310,132.90 82,767.61 58,024.10 450,924.61 46,943.91 59,627.42 2,745.29	.00 .00 .00 .00 .00
2019 377 253 DIVISION TOTAL DEPARTMENT TOT PERCENT EXPEND 395 Community 260 Department 265 Primary He 2019 395 265 2019 395 265 2019 395 265 DIVISION TOTAL 266 School & A 2019 395 266 2019 395 266 2019 395 266	CALS: DED: 7. Healt.: Of Pu. Pulled th C. 7200 7300 7400 SS: dolesc. 7200 7300 7400	.00 .00 3.6 PERCENT B h Center FUND blic Health are - H.C00 .00 .00 .00 ent Health	33,512.69 33,512.69 EXPENDED AND ENCO 613,823.94 115,963.88 133,741.17 863,528.99 99,244.40 61,112.59	24,655.37 24,655.37 JMBERED: 303,691.04 33,196.27 75,717.07 412,604.38 52,300.49 1,485.17	8,857.32 8,857.32 310,132.90 82,767.61 58,024.10 450,924.61 46,943.91 59,627.42	8,857.32 8,857.32 100.0 .00 .00 .00 .00	.00 .00 310,132.90 82,767.61 58,024.10 450,924.61 46,943.91 59,627.42	.00 .00
2019 377 253 DIVISION TOTAL DEPARTMENT TOT PERCENT EXPEND 395 Community 260 Department 265 Primary He 2019 395 265 2019 395 265 2019 395 265 DIVISION TOTAL 266 School & A 2019 395 266 2019 395 266	Adolesce 7200 7400 7400 7400 7400 7400 7400 7400	.00 .00 3.6 PERCENT H h Center FUND blic Health are - H.C00 .00 .00 .00 .00 .00 .00 .00 .00	33,512.69 33,512.69 EXPENDED AND ENCO 613,823.94 115,963.88 133,741.17 863,528.99 99,244.40 61,112.59 9,874.12	24,655.37 24,655.37 JMBERED: 303,691.04 33,196.27 75,717.07 412,604.38 52,300.49 1,485.17 7,128.83 60,914.49 473,518.87	8,857.32 8,857.32 310,132.90 82,767.61 58,024.10 450,924.61 46,943.91 59,627.42 2,745.29	8,857.32 8,857.32 100.0 .00 .00 .00 .00	.00 .00 310,132.90 82,767.61 58,024.10 450,924.61 46,943.91 59,627.42 2,745.29	.00 .00 .00 .00 .00

RUN DATE: 08/04/2020

RUN TIME: 13.41.52

CITY OF CINCINNATI - DEPARTMENT OF FINANCE

DIVISION OF ACCOUNTS AND AUDITS

STATEMENT OF BALANCES APPROPRIATED FUNDS

AS OF 06 / 30 / 2020

PGM ID: CFSFA104

FY FND AGY OBJT A	ORIGINAL LUTHORIZATION	ADJUSTED AUTHORIZATION	EXPENDITURES AMOUNT	UNEXPENDED BALANCE	ENCUMBRANCE AMOUNT	UNENCUMBERED BALANCE	PRE-ENCUMBERED AMOUNT
449 Cinti Area Geogra 090 Enterprise Technol		FUND					
092 ETS-CAGIS	logy bolucion						
2019 449 092 7300	.00	2,138.11	2,138.11	.00	.00	.00	.00
2019 449 092 7400	.00	53,047.98	47,164.32	5,883.66	.00	5,883.66	.00
DIVISION TOTALS:	.00	55,186.09	49,302.43	5,883.66	.00	5,883.66	.00
DEPARTMENT TOTALS:	.00	55,186.09	49,302.43	5,883.66	.00	5,883.66	.00
PERCENT EXPENDED: 89.	3 PERCENT E	XPENDED AND ENC	UMBERED:		89.3		
455 Streetcar Operati	one FUND						
080 SORTA	OIIS TOND						
081 SORTA Operations							
2019 455 081 7200	.00	682,089.83	597,395.13	84,694.70	.00	84,694.70	.00
DIVISION TOTALS:	.00	682,089.83	597,395.13	84,694.70	.00	84,694.70	.00
DEPARTMENT TOTALS:	.00	682,089.83	597,395.13	84,694.70	.00	84,694.70	.00
PERCENT EXPENDED: 87.	6 PERCENT E	XPENDED AND ENC	UMBERED:		87.6		
457 CLEAR FUND							
090 Enterprise Technol	ogy Solution						
093 ETS-CLEAR	.og/ Bolucion						
2019 457 093 7200	.00	244,916.08	119,195.47	125,720.61	.00	125,720.61	.00
2019 457 093 7300	.00	1,221.99	1,221.99	.00	.00	.00	.00
2019 457 093 7400	.00	112,071.75	17,850.00	94,221.75	.00	94,221.75	.00
DIVISION TOTALS:	.00	358,209.82	138,267.46	219,942.36	.00	219,942.36	.00
DEPARTMENT TOTALS:	.00	358,209.82	138,267.46	219,942.36	.00	219,942.36	.00
PERCENT EXPENDED: 38.	6 PERCENT E	XPENDED AND ENC	UMBERED:		38.6		
701 Metropolitan Sewe	er District FU	'ND					
410 Dept. of Sewers Di	rector's Off						
410 Dept. of Sewers Di							
2019 701 410 7100	.00	1,780,735.00	1,027,506.19	753,228.81	.00	753,228.81	.00
2019 701 410 7200 2019 701 410 7300	.00	1,157,196.70	458,220.24 13,748.17	698,976.46	109,291.50	589,684.96 9,005.88	.00
2019 701 410 7300 2019 701 410 7400	.00	22,754.05 176,583.00	30,088.98	9,005.88 146,494.02	.00	146,494.02	.00
2019 701 410 7400	.00	619,872.00	333,139.71	286,732.29	.00	286,732.29	.00
DIVISION TOTALS:	.00	3,757,140.75	1,862,703.29	1,894,437.46	109,291.50	1,785,145.96	.00
DEPARTMENT TOTALS:	.00	3,757,140.75	1,862,703.29	1,894,437.46	109,291.50	1,785,145.96	.00
PERCENT EXPENDED: 49.	6 PERCENT E	XPENDED AND ENC	UMBERED:		52.5		
420 MSD Div Of Wastewa							
420 MSD Div Of Wastewa			0 707 075 07	2 204 410 12	0.0	0 204 410 12	0.0
2019 701 420 7100 2019 701 420 7200	.00	5,171,695.00 530,373.66	2,787,275.87 221,648.79	2,384,419.13	.00	2,384,419.13	.00
2019 701 420 7200 2019 701 420 7300	.00	84,236.60	33,790.73	50,445.87	.00 8,399.07	42,046.80	.00
2019 701 420 7300	.00	197,819.71	23,911.80	173,907.91	.00	173,907.91	.00
2019 701 420 7500	.00	1,999,087.00	1,039,613.31	959,473.69	.00	959,473.69	.00
DIVISION TOTALS:	.00	7,983,211.97	4,106,240.50	3,876,971.47	8,399.07	3,868,572.40	.00
					~		

701 421 RUN DATE: 08/04/2020

RUN TIME: 13.41.52

CITY OF CINCINNATI - DEPARTMENT OF FINANCE

PGM ID: CFSFA104

3.0

PAGE:

DIVISION OF ACCOUNTS AND AUDITS STATEMENT OF BALANCES

STATEMENT OF BALANCES
APPROPRIATED FUNDS
AS OF 06 / 30 / 2020

ORIGINAL ADJUSTED EXPENDITURES UNEXPENDED ENCUMBRANCE UNENCUMBERED PRE-ENCUMBERED BALANCE FY FND AGY OBJT AUTHORIZATION AUTHORIZATION AMOUNT AMOUNT BALANCE AMOUNT 421 Project Delivery 2019 701 421 7100 .00 41,829.00 .00 41,829.00 .00 41,829.00 .00 DIVISION TOTALS: .00 41,829.00 .00 41,829.00 .00 41,829.00 .00 .00 8,025,040.97 4,106,240.50 3,918,800.47 DEPARTMENT TOTALS: 8,399.07 3,910,401.40 .00 PERCENT EXPENDED: 51.2 PERCENT EXPENDED AND ENCUMBERED: 51.3 430 MSD Div Of Wastewater Admin 430 MSD Div Of Wastewater Admin 2019 701 430 7100 .00 3,559,472.00 1,809,200.75 1,750,271.25 .00 1,750,271.25 .00 .00 6,895,653.00 3,701,998.69 3,193,654.31 2019 701 430 7200 225.00 3,193,429.31 .00 .00 2019 701 430 7300 2019 701 430 7400 .00 2019 701 430 7500 .00 DIVISION TOTALS: .00 431 MSD Division of Information Technology .00 2019 701 431 7100 .00 1,681,877.00 834,823.26 847,053.74 847,053.74 .00 .00 1,169,407.37 803,269.68 366,137.69 2019 701 431 7200 366,137.69 .00 .00 186,500.00 156,110.57 2019 701 431 7300 30,389.43 .00 30,389.43 .00 2,301,704.41 2019 701 431 7400 845,663.03 1,456,041.38 22,130.00 1,433,911.38 .00 2019 701 431 7500 .00 599,419.00 280,009.09 319,409.91 319,409.91 .00 .00 DIVISION TOTALS: .00 5,938,907.78 2,919,875.63 3,019,032.15 22,130.00 2,996,902.15 .00 .00 17,562,552.74 9,003,368.88 DEPARTMENT TOTALS: 8,559,183.86 23,155.98 8,536,027.88 .00 PERCENT EXPENDED: 51.3 PERCENT EXPENDED AND ENCUMBERED: 51.4 440 MSD Div Of Wastewater Treatmen 441 MSD Office Of Superintendent .00 1,643,205.00 891,339.27 751,865.73 .00 .00 32,801.12 13,047.90 19,753.22 .00 .00 9,606.00 459.45 9,146.55 .00 .00 530.00 .00 530.00 .00 .00 585,613.00 301,147.89 284,465.11 .00 .00 2,271,755.12 1,205,994.51 1,065,760.61 .00 751,865.73 2019 701 441 7100 .00 1,643,205.00 19,753.22 2019 701 441 7200 .00 2019 701 441 7300 9,146.55 .00 2019 701 441 7400 530.00 .00 2019 701 441 7500 284,465.11 .00 DIVISION TOTALS: .00 1,065,760.61 .00 442 MSD Millcreek Section .00 .00 4,161,358.00 2,304,998.78 1,856,359.22 2019 701 442 7100 1,856,359.22 2019 701 442 7200 .00 9,500,677.82 4,146,184.82 5,354,493.00 112,254.10 5,242,238.90 .00 2019 701 442 7300 .00 5,912,155.54 2,988,438.90 2,923,716.64 67,205.48 2,856,511.16 .00 108,620.96 2019 701 442 7400 33,823.55 74,797.41 2,228.73 72,568.68 .00 1,622,643.00 .00 2019 701 442 7500 883,916.11 738,726.89 .00 738,726.89 .00 21,305,455.32 10,357,362.16 10,948,093.16 181,688.31 10,766,404.85 DIVISION TOTALS: .00 443 MSD Little Miami Section 2019 701 443 7100 .00 1,535,035.00 825,379.26 709,655.74 .00 709,655.74 .00 2019 701 443 7200 .00 4,314,967.22 2,158,503.07 2,156,464.15 10,148.83 2,146,315.32 .00 2019 701 443 7300 .00 672,167.34 362,365.40 309,801.94 2,399.66 307,402.28 .00 .00 88,248.79 85,307.06 .00 .00 2019 701 443 7400 2,941.73 85,307.06 .00 .00 306,251.76 2019 701 443 7500 615,694.00 309,442.24 306,251.76 .00 DIVISION TOTALS: .00 7,226,112.35 3,658,631.70 3,567,480.65 12,548.49 3,554,932.16 .00

701 444 CITY OF CINCINNATI - DEPARTMENT OF FINANCE RUN DATE: 08/04/2020 RUN TIME: 13.41.52

DIVISION OF ACCOUNTS AND AUDITS STATEMENT OF BALANCES APPROPRIATED FUNDS

AS OF 06 / 30 / 2020

PGM ID: CFSFA104

FY FND AGY OBJI	ORIGINAL AUTHORIZATION	ADJUSTED AUTHORIZATION	EXPENDITURES AMOUNT	UNEXPENDED BALANCE	ENCUMBRANCE AMOUNT	UNENCUMBERED BALANCE	PRE-ENCUMBERED AMOUNT
444 MSD Muddy Creek	: Section						
2019 701 444 7100		1,074,039.00	620,130.61	453,908.39	.00	453,908.39	.00
2019 701 444 7200	.00	1,615,384.79	846,085.50	769,299.29	2,752.48	766,546.81	.00
2019 701 444 7300		671,864.81	412,363.56	259,501.25	.00	259,501.25	.00
2019 701 444 7400		10,022.40	526.75	9,495.65	.00	9,495.65	.00
2019 701 444 7500		464,429.00	246,840.26	217,588.74	.00	217,588.74	.00
DIVISION TOTALS:	.00	3,835,740.00	2,125,946.68	1,709,793.32	2,752.48	1,707,040.84	.00
445 MSD Sycamore Se							
2019 701 445 7100		939,458.00	508,250.39	431,207.61	.00	431,207.61	.00
2019 701 445 7200		1,099,733.40	586,073.93	513,659.47	.00	513,659.47	.00
2019 701 445 7300		413,768.46	290,143.61	123,624.85	616.00	123,008.85	.00
2019 701 445 7400 2019 701 445 7500		3,203.02 437,117.00	2,400.39 225,259.72	802.63	.00	802.63 211,857.28	.00
DIVISION TOTALS:	.00 .00	2,893,279.88	1,612,128.04	211,857.28 1,281,151.84	616.00	1,280,535.84	.00
446 2200 - 1 -						. ,	
446 MSD Taylor Cree 2019 701 446 7100		612,606.00	322,996.20	289,609.80	.00	289,609.80	.00
2019 701 446 7100		1,015,425.60	419,130.99	596,294.61	.00	596,294.61	.00
2019 701 446 7200		297,014.85	116,647.52	180,367.33	180.00	180,187.33	.00
2019 701 446 7400		2,644.49	1,255.41	1,389.08	.00	1,389.08	.00
2019 701 446 7500		240,791.00	118,151.86	122,639.14	.00	122,639.14	.00
DIVISION TOTALS:	.00	2,168,481.94	978,181.98	1,190,299.96	180.00	1,190,119.96	.00
447 MSD Polk Run Se	ction						
2019 701 447 7100		519,663.00	270,618.89	249,044.11	.00	249,044.11	.00
2019 701 447 7200	.00	679,607.26	359,100.68	320,506.58	1,000.00	319,506.58	.00
2019 701 447 7300		210,682.50	124,690.09	85,992.41	826.85	85,165.56	.00
2019 701 447 7400		2,912.08	1,242.91	1,669.17	.00	1,669.17	.00
2019 701 447 7500		205,513.00	90,790.54	114,722.46	.00	114,722.46	.00
DIVISION TOTALS:	.00	1,618,377.84	846,443.11	771,934.73	1,826.85	770,107.88	.00
449 MSD Maintenance	Section						
2019 701 449 7100		4,266,669.00	2,407,428.18	1,859,240.82	.00	1,859,240.82	.00
2019 701 449 7200		589,671.84	265,752.18	323,919.66	.00	323,919.66	.00
2019 701 449 7300		388,102.50	156,772.48	231,330.02	.00	231,330.02	.00
2019 701 449 7400 2019 701 449 7500		649,528.46	55,863.96	593,664.50	.00	593,664.50	.00
DIVISION TOTALS:	.00 .00	1,553,621.00 7,447,592.80	768,022.11 3,653,838.91	785,598.89 3,793,753.89	.00 .00	785,598.89 3,793,753.89	.00 .00
DEPARTMENT TOTALS:	.00		24,438,527.09		100 612 12	24,128,656.03	.00
PERCENT EXPENDED:		EXPENDED AND ENC		24,328,208.10	50.5	24,120,030.03	.00
450 MSD Div Of Wast	ewater Collecti						
450 MSD Div Of Wast		on					
2019 701 450 7100		8,310,432.00	4,442,947.91	3,867,484.09	.00	3,867,484.09	.00
2019 701 450 7200		7,527,563.52	3,796,439.25	3,731,124.27	364,972.77	3,366,151.50	.00
2019 701 450 7300		3,223,641.95	1,519,823.16	1,703,818.79	414.30	1,703,404.49	.00
2019 701 450 7400		103,636.63	32,743.07	70,893.56	338.24	70,555.32	.00
2019 701 450 7500		3,534,672.00	1,900,925.51	1,633,746.49	.00	1,633,746.49	.00
DIVISION TOTALS:	.00	22,699,946.10	11,692,878.90	11,007,067.20	365,725.31	10,641,341.89	.00
DEPARTMENT TOTALS:	.00		11,692,878.90	11,007,067.20		10,641,341.89	.00
PERCENT EXPENDED:	51.5 PERCENT E	EXPENDED AND ENC	UMBERED:		53.1		

701 460 RUN DATE: 08/04/2020

RUN TIME: 13.41.52

CITY OF CINCINNATI - DEPARTMENT OF FINANCE

DIVISION OF ACCOUNTS AND AUDITS

STATEMENT OF BALANCES APPROPRIATED FUNDS

AS OF 06 / 30 / 2020

PGM ID: CFSFA104

FY FND AGY OBJT A	ORIGINAL AUTHORIZATION	ADJUSTED AUTHORIZATION	EXPENDITURES AMOUNT	UNEXPENDED BALANCE	ENCUMBRANCE AMOUNT	UNENCUMBERED BALANCE	PRE-ENCUMBERED AMOUNT
460 MSD Div Of Industr							
460 MSD Div Of Industr 2019 701 460 7100 2019 701 460 7200 2019 701 460 7300	.00 .00 .00	3,616,843.00 847,096.31	1,872,350.54 311,370.76	1,744,492.46 535,725.55	.00 95,014.87	1,744,492.46 440,710.68	.00
2019 701 460 7400 2019 701 460 7500	.00	957,975.46 123,442.40 1,490,835.00	387,862.41 46,211.09 734,164.29	570,113.05 77,231.31 756,670.71	56,588.83 7,775.84 .00	513,524.22 69,455.47 756,670.71	.00
DIVISION TOTALS:	.00	7,036,192.17	3,351,959.09	3,684,233.08	159,379.54	3,524,853.54	.00
DEPARTMENT TOTALS: PERCENT EXPENDED: 47.	.00 6 PERCENT E	7,036,192.17 EXPENDED AND ENC	3,351,959.09 TUMBERED:	3,684,233.08	159,379.54 49.9	3,524,853.54	.00
470 MSD Watershed Oper 470 MSD Watershed Oper							
2019 701 470 7100 2019 701 470 7200 2019 701 470 7300	.00	2,145,919.00 6,595,005.73 901,393.34	1,169,960.72 3,436,513.55 320,689.34	975,958.28 3,158,492.18 580,704.00	.00 128,990.89 65,016.92	975,958.28 3,029,501.29 515,687.08	.00 .00 .00
2019 701 470 7400 2019 701 470 7500	.00	223,295.75 778,568.00	53,458.95 411,253.50	169,836.80 367,314.50	440.25	169,396.55 367,314.50	.00
DIVISION TOTALS: DEPARTMENT TOTALS:	.00	10,644,181.82 10,644,181.82	5,391,876.06 5,391,876.06	5,252,305.76 5,252,305.76	194,448.06 194,448.06	5,057,857.70 5,057,857.70	.00
PERCENT EXPENDED: 50.		EXPENDED AND ENC		3,232,303.70	52.5	3,037,637.70	.00
480 MSD SBU Program 480 MSD SBU Program							
2019 701 480 7100 2019 701 480 7200 2019 701 480 7300	.00	540,596.00 13,791,234.14 434.00	267,525.77 6,433,376.73 14.98	273,070.23 7,357,857.41 419.02	.00 .00 .00	273,070.23 7,357,857.41 419.02	.00 .00 .00
2019 701 480 7400 2019 701 480 7500	.00	4,566,597.82 256,629.00	632,734.10 109,668.39	3,933,863.72 146,960.61	1,623,542.72	2,310,321.00 146,960.61	.00
DIVISION TOTALS: DEPARTMENT TOTALS:	.00	19,155,490.96	7,443,319.97	11,712,170.99	1,623,542.72	10,088,628.27	.00
PERCENT EXPENDED: 38.	.00 9 PERCENT E	19,155,490.96 EXPENDED AND ENC	7,443,319.97 TUMBERED:	11,712,170.99	47.3	10,088,628.27	.00
490 MSD Debt Service 490 MSD Debt Service							
2019 701 490 7700 DIVISION TOTALS:	.00 .00	92,802,965.00 92,802,965.00	42,876,691.54 42,876,691.54		.00 .00	49,926,273.46 49,926,273.46	.00 .00
DEPARTMENT TOTALS: PERCENT EXPENDED: 46.	.00 2 PERCENT E	92,802,965.00 EXPENDED AND ENC	42,876,691.54 CUMBERED:	49,926,273.46	.00	49,926,273.46	.00
940 Govt'Al & Prof'Al 944 General Fund Overh							
2019 701 944 7200 DIVISION TOTALS:	.00 .00	3,650,693.00 3,650,693.00	2,367,100.00 2,367,100.00	1,283,593.00 1,283,593.00	636,853.00 636,853.00	646,740.00 646,740.00	.00 .00
DEPARTMENT TOTALS: PERCENT EXPENDED: 64.	.00 8 PERCENT E	3,650,693.00 EXPENDED AND ENC	2,367,100.00 TUMBERED:	1,283,593.00	636,853.00 82.3	646,740.00	.00
980 Capital Outlay Acc 981 Motorized & Constr							
2019 701 981 7600 DIVISION TOTALS:	.00	1,789,786.84 1,789,786.84	1,060,114.06 1,060,114.06	729,672.78 729,672.78	.00 .00	729,672.78 729,672.78	.00 .00

701 982 RUN DATE: 08/04/2020

RUN TIME: 13.41.52

CITY OF CINCINNATI - DEPARTMENT OF FINANCE

DIVISION OF ACCOUNTS AND AUDITS STATEMENT OF BALANCES

APPROPRIATED FUNDS

AS OF 06 / 30 / 2020

PGM ID: CFSFA104

FY FND AGY OBJT	ORIGINAL AUTHORIZATION	ADJUSTED AUTHORIZATION	EXPENDITURES AMOUNT	UNEXPENDED BALANCE	ENCUMBRANCE AMOUNT	UNENCUMBERED BALANCE	PRE-ENCUMBERED AMOUNT
982 Office & Technica.	l Equip						
2019 701 982 7600	.00	1,859,006.41	1,015,326.79	843,679.62	22,365.42	821,314.20	.00
DIVISION TOTALS:	.00	1,859,006.41	1,015,326.79	843,679.62	22,365.42	821,314.20	.00
DEPARTMENT TOTALS: PERCENT EXPENDED: 56	.00 .9 PERCENT E	3,648,793.25 EXPENDED AND ENC	2,075,440.85 UMBERED:	1,573,352.40	22,365.42 57.5	1,550,986.98	.00
759 Income Tax Trans. 230 Dept Of Transporta 232 Div Of Transporta 2019 759 232 7200	ation & Engin	8,000.00	8,000.00	.00	.00	.00	.00
DIVISION TOTALS:	.00	8,000.00	8,000.00	.00	.00	.00	.00
DEPARTMENT TOTALS: PERCENT EXPENDED: 100	.00 .0 PERCENT E	8,000.00 EXPENDED AND ENC	8,000.00 UMBERED:	.00	.00	.00	.00
050 General FUND 010 City Council	T 1						
011 Councilmember G. 1 2020 050 011 7100	117,310.00	107,180.00	107,180.00	.00	.00	.00	.00
2020 050 011 7200	4,890.00	1,439.00	1,384.79	54.21	.00	54.21	.00
2020 050 011 7500 DIVISION TOTALS:	.00 122,200.00	1,100.00 109,719.00	1,100.00 109,664.79	.00 54.21	.00 .00	.00 54.21	.00 .00
DIVISION TOTALS:	122,200.00	109,719.00	109,004.79	54.21	.00	54.21	•00
012 Councilmember PG		440.000.00	440 000 00		0.0		• •
2020 050 012 7100 2020 050 012 7200	117,310.00	113,020.00 3,716.00	113,020.00 3,640.69	.00 75.31	.00	.00 75.31	.00
2020 050 012 7200	.00	1,100.00	1,100.00	.00	.00	.00	.00
DIVISION TOTALS:	122,200.00	117,836.00	117,760.69	75.31	.00	75.31	.00
013 Councilmember T. 1	Dennard						
2020 050 013 7100	117,310.00	83,101.00	83,100.92	.08	.00	.08	.00
2020 050 013 7200	4,890.00	782.00	708.91	73.09	.00 .00	73.09	.00
DIVISION TOTALS:	122,200.00	83,883.00	83,809.83	73.17	.00	73.17	.00
015 Councilmember D. 1							
2020 050 015 7100 2020 050 015 7200	117,310.00 4,890.00	116,414.00 728.00	116,414.00 623.16	.00 104.84	.00	.00 104.84	.00
2020 050 015 7200	.00	1,100.00	1,100.00	.00	.00	.00	.00
DIVISION TOTALS:	122,200.00	118,242.00	118,137.16	104.84	.00	104.84	.00
016 Councilmember C.	Seelbach						
2020 050 016 7100	117,310.00	116,291.00	116,291.00	.00	.00	.00	.00
2020 050 016 7200	4,890.00	923.00	820.73	102.27	.00	102.27	.00
2020 050 016 7500	.00	1,100.00	1,097.88	2.12	.00	2.12	.00
DIVISION TOTALS:	122,200.00	118,314.00	118,209.61	104.39	.00	104.39	.00
017 Councilmember W.							
2020 050 017 7100 2020 050 017 7200	117,310.00 4,890.00	115,456.00	115,456.00	.00 193.44	.00	.00 193.44	.00
2020 050 017 7200 2020 050 017 7500	4,890.00	1,633.00 1,100.00	1,439.56 1,100.00	193.44	.00	193.44	.00
DIVISION TOTALS:	122,200.00	118,189.00	117,995.56	193.44	.00	193.44	.00

RUN DATE: 08/04/2020

RUN TIME: 13.41.52

CITY OF CINCINNATI - DEPARTMENT OF FINANCE

DIVISION OF ACCOUNTS AND AUDITS STATEMENT OF BALANCES

APPROPRIATED FUNDS

AS OF 06 / 30 / 2020

PGM ID: CFSFA104

FY FND AGY OBJT	ORIGINAL AUTHORIZATION	ADJUSTED AUTHORIZATION	EXPENDITURES AMOUNT	UNEXPENDED BALANCE	ENCUMBRANCE AMOUNT	UNENCUMBERED BALANCE	PRE-ENCUMBERED AMOUNT
018 Councilmember A.	Murrav						
2020 050 018 7100	117,310.00	85,937.00	85,936.76	.24	.00	.24	.00
2020 050 018 7200	4,890.00	230.00	229.50	.50	.00	.50	.00
DIVISION TOTALS:	122,200.00	86,167.00	86,166.26	.74	.00	.74	.00
019 City Council							
2020 050 019 7100	545,000.00	516,001.00	516,000.25	.75	.00	.75	.00
2020 050 019 7500	491,570.00	483,835.00	483,835.00	.00	.00	.00	.00
DIVISION TOTALS:	1,036,570.00	999,836.00	999,835.25	.75	.00	.75	.00
024 Councilmember C.							
2020 050 024 7100	117,310.00	115,304.00	115,304.00	.00	.00	.00	.00
2020 050 024 7200	4,890.00	1,683.00	1,445.85	237.15	.00	237.15	.00
2020 050 024 7500	.00	1,869.00	1,868.59	. 41	.00	. 41	.00
DIVISION TOTALS:	122,200.00	118,856.00	118,618.44	237.56	.00	237.56	.00
026 Councilmember J.							
2020 050 026 7100	117,310.00	108,583.00	108,583.00	.00	.00	.00	.00
2020 050 026 7200	4,890.00	2,031.00	1,624.54	406.46	.00	406.46	.00
2020 050 026 7500	.00	1,100.00	1,096.38	3.62	.00 .00	3.62	.00
DIVISION TOTALS:	122,200.00	111,714.00	111,303.92	410.08	.00	410.08	.00
028 Councilmember B.		21 002 00	21 002 00	0.0	0.0	0.0	0.0
2020 050 028 7100 2020 050 028 7200	.00	31,023.00 307.00	31,023.00 255.65	.00	.00	.00	.00
2020 050 028 7200 2020 050 028 7500	.00	1,100.00	1,100.00	51.35 .00	.00	51.35 .00	.00
DIVISION TOTALS:	.00	32,430.00	32,378.65	51.35	.00 .00	51.35	.00 .00
		,	, , , , , , , , , , , , , , , , , , , ,				
029 Councilmember J.		10 254 00	10 254 00	0.0	0.0	0.0	0.0
2020 050 029 7100 2020 050 029 7200	.00	10,374.00 157.00	10,374.00 25.50	.00 131.50	.00	.00 131.50	.00
DIVISION TOTALS:	.00	10,531.00	10,399.50	131.50 131.50	.00 .00	131.50 131.50	.00 .00
		_0,00_00	_0,000				
031 Office Of The Mag			500 400 55	TO 406 05		50 406 OF	0.0
2020 050 031 7100	652,180.00	650,255.00	580,128.75	70,126.25	.00	70,126.25	.00
2020 050 031 7200	10,840.00	10,840.00	10,385.33	454.67	.00	454.67	.00
2020 050 031 7300 2020 050 031 7500	5,410.00 214,940.00	5,410.00 214,940.00	1,548.14 166,071.92	3,861.86 48,868.08	.00	3,861.86 48,868.08	.00
DIVISION TOTALS:	883,370.00	881,445.00	758,134.14	123,310.86	.00 .00	123,310.86	.00 .00
	•	,	,	,			
041 Office Of The Cl 2020 050 041 7100	erk Of Council 366,950.00	353,686.00	353,686.00	.00	.00	.00	.00
2020 050 041 7100	96,380.00	104,720.00	53,344.14	51,375.86	3,516.22	47,859.64	.00
2020 050 041 7200	6,490.00	8,690.00	5,290.90	3,399.10	.00	3,399.10	.00
2020 050 041 7400	21,330.00	21,330.00	18,878.98	2,451.02	1,798.22	652.80	.00
2020 050 041 7500	137,280.00	158,280.00	158,280.00	.00	.00	.00	.00
DIVISION TOTALS:	628,430.00	646,706.00	589,480.02	57,225.98	5,314.44	51,911.54	.00
DEPARTMENT TOTALS:	3,648,170.00	3,553,868.00	3,371,893.82	181,974.18	5,314.44	176,659.74	.00
PERCENT EXPENDED: 9		EXPENDED AND ENC			95.0		

RUN DATE: 08/04/2020

RUN TIME: 13.41.52

CITY OF CINCINNATI - DEPARTMENT OF FINANCE

DIVISION OF ACCOUNTS AND AUDITS

STATEMENT OF BALANCES APPROPRIATED FUNDS

AS OF 06 / 30 / 2020

PGM ID: CFSFA104

FY FND AGY OBJT	ORIGINAL AUTHORIZATION	ADJUSTED AUTHORIZATION	EXPENDITURES AMOUNT	UNEXPENDED BALANCE	ENCUMBRANCE AMOUNT	UNENCUMBERED BALANCE	PRE-ENCUMBERED AMOUNT				
090 Enterprise Technology Solution											
091 Enterprise Techi		5									
2020 050 091 7100		4,187,725.00	4,187,725.00	.00	.00 9,518.68	.00					
2020 050 091 7200	223,650.00	223,650.00	200,004.32	23,645.68	9,518.68	14,127.00					
2020 050 091 7300	74,510.00	84,510.00	64,966.62	19,543.38	9,367.58 5,029.96	10,175.80					
2020 050 091 7400 2020 050 091 7500	288,780.00	288,780.00 1,406,505.00	281,628.22	7,151.78	5,029.96	2,121.82	.00				
DIVISION TOTALS:	6,212,040.00	6,191,170.00	6,140,826.37	2.79 50,343.63	.00 23,916.22	2.79 26,427.41	.00				
DEPARTMENT TOTALS:	6,212,040.00	6,191,170.00	4,187,725.00 200,004.32 64,966.62 281,628.22 1,406,502.21 6,140,826.37 UMBERED:	50,343.63	23,916.22 99.6	26,427.41	.00				
PERCENT EXPENDED:		APENDED AND ENC	JMBERED:	•	99.0						
100 Office Of The Ci 101 City Manager's O											
2020 050 101 7100	1,629,080.00	1,599,500.00	1,599,500.00	.00	.00	.00	.00				
2020 050 101 7200	729,130.00	879,270.00	519,618.00	.00 359,652.00 2,893,508,68	.00 312,090.46	47,561.54	.00				
2020 050 101 7300	27,640.00	5,035,200.00	2,141,691.32	2,893,508.68	1,639,803.85	1,253,704.83	.00				
2020 050 101 7400	149,190.00	769,490.00	511,286.33 536,180.52	258,203.67	219,118.75	39,084.92					
2020 050 101 7500				8.48		8.48					
DIVISION TOTALS:	3,032,000.00	8,819,649.00	5,308,276.17	3,511,372.83	2,171,013.06	1,340,359.77	.00				
102 Office Of Budget		504.040.00				0.0	0.0				
2020 050 102 7100		594,218.00	594,218.00	.00	.00						
2020 050 102 7200	63,660.00	49,111.00	20,961.48	28,149.52	20,020.00	8,129.52					
2020 050 102 7300	2,320.00	4,486.00 2,613.00 180,082.00	3,652.05	833.95	833.70 242.75	. 25					
2020 050 102 7400 2020 050 102 7500	2,230.00	2,613.00	100 001 46	1,955.75	.00	1,713.00					
DIVISION TOTALS:	200,930.00 929,510.00	830,510.00	20,961.48 3,652.05 657.25 180,081.46 799,570.24	.54 30,939.76	.00 21,096.45	.54 9,843.31	.00 .00				
DIVIDION TOTALS.	323,310.00	030,310.00	7557570.24	30,7337.70	21,050.45	3,043.31	•••				
103 Emergency Commun											
2020 050 103 7100	7,420,290.00	7,507,125.00	7,059,995.99	447,129.01	.00	447,129.01					
2020 050 103 7200	99,390.00 33,550.00	71,390.00 53,550.00 20,210.00	50,238.24 30,772.08	21,151.76	15,483.00	5,668.76					
2020 050 103 7300	33,550.00	53,550.00	30,772.08	22,777.92	18,213.13	4,564.79	.00				
2020 050 103 7400	12,210.00	20,210.00	15,134.23	5,075.77	4,251.46	824.31	.00				
2020 050 103 7500	3,316,040.00	3,229,205.00	2,762,183.42	467,021.58	.00	467,021.58	.00				
DIVISION TOTALS:	10,881,480.00	71,390.00 53,550.00 20,210.00 3,229,205.00 10,881,480.00	9,918,323.96	963,156.04	37,947.59	824.31 467,021.58 925,208.45	.00				
104 Office Of Enviro			400 455 05	2 -	.00 627,078.20 1,533.64 21,441.23 .00 .00 650,053.07		22				
2020 050 104 7100		409,451.00	409,451.00	.00	.00	.00	.00				
2020 050 104 7200		1,833,110.00		627,125.86	627,078.20	47.66	.00				
2020 050 104 7300		6,570.00	3,532.91	3,037.09	1,533.64	1,503.45	.00				
2020 050 104 7400	45,560.00	56,310.00 151,852.00	31,483.62	24,826.38	21,441.23	3,385.15	.00				
2020 050 104 7500 2020 050 104 7600		151,852.00	151,851.91	4 000 00	21,441.23 .00 .00 .00	4 000 00	.00				
DIVISION TOTALS:		2,461,293.00	1,802,303.58	658 080 42	.00 650 053 07	4,000.00 8 026 25	.00				
	, , , , , , , , , , , , , , , , , , , ,	2,401,233.00	1,002,303.30	030,303.42	090,093.07	0,930.33	.00				
108 Dept of Performa		506 050 55	506 050				• •				
2020 050 108 7100	482,370.00	526,279.00	526,279.00	.00	.00	.00					
2020 050 108 7200	44,630.00	41,030.00	18,847.27	22,182.73	9,375.00	12,807.73	.00				
2020 050 108 7300	12,740.00	12,140.00	3,042.05	9,097.95	1,601.43	7,496.52	.00				
2020 050 108 7400	390.00	41,030.00 12,140.00 4,590.00 158,798.00	3,479.60	1,110.40	.00	1,110.40					
2020 050 108 7500 DIVISION TOTALS:	708,670.00	742,837.00	710,445.55	.3/ 22 201 <i>1</i> 5	.00 9,375.00 1,601.43 .00 .00	.37 21,415.02					
DIVISION TOTALS:	700,070.00	/42,03/.00	/10,443.33	34,331.43	10,3/0.43	21,413.02	•00				

RUN DATE: 08/04/2020

RUN TIME: 13.41.52

CITY OF CINCINNATI - DEPARTMENT OF FINANCE

DIVISION OF ACCOUNTS AND AUDITS

STATEMENT OF BALANCES APPROPRIATED FUNDS

AS OF 06 / 30 / 2020

PGM ID: CFSFA104

FY FND	AGY	ОВЈТ	ORIGINAL AUTHORIZATION	ADJUSTED AUTHORIZATION	EXPENDITURES AMOUNT	UNEXPENDED BALANCE	ENCUMBRANCE AMOUNT	UNENCUMBERED BALANCE	PRE-ENCUMBERED AMOUNT
109 Inter	nal A	udit							
2020 050	109	7100	294,430.00	254,365.00	253,239.67	1,125.33	.00	1,125.33	.00
2020 050	109	7200	11,050.00	5,516.00	3,479.55	2,036.45	2.08	2,034.37	.00
2020 050	109	7300	1,610.00	1,610.00	1,126.57	483.43	454.98	28.45	.00
2020 050	109	7400	1,040.00	2,074.00	1,802.97	271.03	.00	271.03	.00
2020 050 DIVISION			135,690.00 443,820.00	128,600.00 392,165.00	120,721.00 380,369.76	7,879.00 11,795.24	.00 457.06	7,879.00 11,338.18	.00 .00
DEPARTMEN PERCENT E				24,127,934.00 EXPENDED AND ENC		5,208,644.74	2,891,543.66 90.4	2,317,101.08	.00
				APENDED AND ENC	UMBERED:		30.4		
110 Depar 111 Civil		Of La	iw .						
2020 050		7100	2,847,170.00	2,785,879.00	2,777,811.12	8,067.88	.00	8,067.88	.00
2020 050			272,220.00	547,220.00	394,095.32	153,124.68	122,988.75	30,135.93	.00
2020 050	111	7300	32,990.00	36,990.00	21,826.22	15,163.78	12,949.14	2,214.64	.00
2020 050	111	7400	246,790.00	242,790.00	167,016.69	75,773.31	33,120.99	42,652.32	.00
2020 050	111	7500	991,950.00	1,120,205.00	1,120,204.95	.05	.00	.05	.00
DIVISION	TOTAL	s:	4,391,120.00	4,733,084.00	4,480,954.30	252,129.70	169,058.88	83,070.82	.00
			Tearings & Prose						
	112	7100	2,129,820.00	1,892,988.00	1,887,572.63	5,415.37	.00	5,415.37	.00
2020 050		7200	93,610.00	108,990.00	51,442.49	57,547.51	34,045.86	23,501.65	.00
2020 050		7300	11,510.00	16,510.00	14,361.58	2,148.42	2,033.15	115.27	.00
		7400	51,040.00	51,040.00	27,095.47	23,944.53	9,349.45	14,595.08	.00
2020 050 DIVISION		7500 .s:	692,560.00 2,978,540.00	692,798.00 2,762,326.00	690,632.48 2,671,104.65	2,165.52 91,221.35	.00 45,428.46	2,165.52 45,792.89	.00 .00
DEPARTMEN	ייי ייי	AT.C.	7,369,660.00	7,495,410.00	7,152,058.95	343,351.05	214,487.34	128,863.71	.00
				XPENDED AND ENC		343,331.03	98.3	120,003.71	•00
120 Depar	tment	of Hu	ıman Resources						
			ıman Resources						
2020 050	121	7100	1,244,690.00	1,221,218.00	1,103,388.45	117,829.55	.00	117,829.55	.00
2020 050	121	7200	420,540.00	310,790.00	204,194.28	106,595.72	93,246.17	13,349.55	.00
2020 050	121	7300	20,200.00	20,200.00	11,301.26	8,898.74	3,019.68	5,879.06	.00
2020 050	121	7400	14,610.00	34,360.00	32,765.12	1,594.88	1,312.08	282.80	.00
2020 050	121	7500	396,680.00	369,538.00	325,456.34	44,081.66	.00	44,081.66	.00
DIVISION	TOTAL	s:	2,096,720.00	1,956,106.00	1,677,105.45	279,000.55	97,577.93	181,422.62	.00
DEPARTMEN PERCENT E			2,096,720.00 85.7 PERCENT E	1,956,106.00 XPENDED AND ENC	1,677,105.45 UMBERED:	279,000.55	97,577.93 90.7	181,422.62	.00
130 Depar	tment	of Fi	nance						
			Of Director						
2020 050			258,050.00	243,285.00	242,371.88	913.12	.00	913.12	.00
2020 050			64,460.00	67,560.00	38,474.46	29,085.54	1,600.00	27,485.54	.00
		7300	3,490.00	1,390.00	835.51	554.49	.00	554.49	.00
		7400	5,010.00	4,010.00	886.14	3,123.86	71.97	3,051.89	.00
		7500	74,180.00	87,291.00	84,896.37	2,394.63	.00	2,394.63	.00
DIVISION	TOTAL	s:	405,190.00	403,536.00	367,464.36	36,071.64	1,671.97	34,399.67	.00

050 133 RUN DATE: 08/04/2020

RUN TIME: 13.41.52

CITY OF CINCINNATI - DEPARTMENT OF FINANCE

DIVISION OF ACCOUNTS AND AUDITS

STATEMENT OF BALANCES APPROPRIATED FUNDS

AS OF 06 / 30 / 2020

PGM ID: CFSFA104

FY FND AGY OBJT	ORIGINAL AUTHORIZATION	ADJUSTED AUTHORIZATION	EXPENDITURES AMOUNT	UNEXPENDED BALANCE	ENCUMBRANCE AMOUNT	UNENCUMBERED BALANCE	PRE-ENCUMBERED AMOUNT				
133 Finance, Accounts & Audits											
2020 050 133 7100	1,067,570.00	1,006,053.00	990,779.66	15,273.34	.00	15,273.34	.00				
2020 050 133 7200	21,160.00	28,268.00	26,873.12	1,394.88	101.84	1,293.04					
2020 050 133 7300	15,390.00	12,450.00	5,827.14	6,622.86	1,920.71	4,702.15	.00				
2020 050 133 7400	12,130.00	7,962.00	4,988.89	2,973.11	1,856.68	1,116.43	.00				
2020 050 133 7500	381,190.00	329,061.00	323,757.53	5,303.47	.00	5,303.47	.00				
DIVISION TOTALS:	1,497,440.00	1,383,794.00	1,352,226.34	31,567.66	3,879.23	27,688.43	.00				
134 Finance, Treasur	v										
2020 050 134 7100	564,780.00	341,606.00	219,734.48	121,871.52	.00	121,871.52	.00				
2020 050 134 7200	113,290.00	133,290.00	62,089.05	71,200.95	7,212.82	63,988.13	.00				
2020 050 134 7300	38,740.00	28,740.00	17,119.90	11,620.10	7,118.29	4,501.81					
2020 050 134 7400	1,690.00	11,690.00	4,569.33	7,120.67	698.15	6,422.52					
2020 050 134 7500	220,760.00	171,911.00	92,068.59	79,842.41	.00	79,842.41					
DIVISION TOTALS:	939,260.00	687,237.00	395,581.35	291,655.65	15,029.26	276,626.39	.00				
135 Finance, Risk Ma	nagement										
2020 050 135 7100	.00	296,131.00	.00	296,131.00	.00	296,131.00					
2020 050 135 7200	.00	40,000.00	.00	40,000.00	39,871.06	128.94					
2020 050 135 7400	153,670.00	171,065.00	171,065.00	.00	.00	.00					
DIVISION TOTALS:	153,670.00	507,196.00	171,065.00	336,131.00	39,871.06	296,259.94	.00				
136 Finance, Income	Tax										
2020 050 136 7100	2,136,000.00	1,941,971.00	1,870,519.92	71,451.08	.00	71,451.08					
2020 050 136 7200	211,260.00	211,260.00	35,587.56	175,672.44	76,070.72	99,601.72					
2020 050 136 7300	12,940.00	20,940.00	12,169.90	8,770.10	893.86	7,876.24					
2020 050 136 7400	163,410.00	155,410.00	107,334.00	48,076.00	21,574.68	26,501.32					
2020 050 136 7500	776,030.00	776,130.00	671,551.17	104,578.83	.00	104,578.83	.00				
DIVISION TOTALS:	3,299,640.00	3,105,711.00	2,697,162.55	408,548.45	98,539.26	310,009.19	.00				
137 Finance, Purchas											
2020 050 137 7100	727,100.00	462,076.00	440,451.04	21,624.96	.00	21,624.96					
2020 050 137 7200	24,630.00	24,630.00	2,669.93	21,960.07	21,458.27	501.80					
2020 050 137 7300	29,170.00	29,170.00	1,640.82	27,529.18	22,630.41	4,898.77					
2020 050 137 7400 2020 050 137 7500	95,760.00	95,760.00	86,689.29 198,932.50	9,070.71	9,038.48	32.23 78,310.50					
DIVISION TOTALS:	146,810.00 1,023,470.00	277,243.00 888,879.00	730,383.58	78,310.50 158,495.42	.00 53,127.16	105,368.26					
		•	•	•		•					
DEPARTMENT TOTALS: PERCENT EXPENDED: 8	7,318,670.00			1,262,469.82	212,117.94 84.9	1,050,351.88	.00				
TENCENT EXTENDED.	TERCENT E	MI BRUED MAD BROK	SHDERED:		01.5						
160 Community Develo											
161 Comm Dvlp, Offic 2020 050 161 7100	e Of The Direct 407,430.00	372,025.00	372,025.00	0.0	.00	.00	.00				
2020 050 161 7100	35,620.00	29,620.00	28,032.80	.00 1,587.20		347.84	.00				
2020 050 161 7200	5,900.00	4,900.00	20,032.80	4,601.92	139.53	4,462.39	.00				
2020 050 101 7300	5,313,320.00	4,503,090.00	3,960,942.52	542,147.48	541,159.22	988.26	.00				
2020 050 161 7500	117,060.00	110,030.00	110,029.71	.29			.00				
DIVISION TOTALS:	5,879,330.00	5,019,665.00	4,471,328.11	548,336.89	542,538.11	5,798.78	.00				
162 Comm Dvlp, Division Of Housing Devel											
2020 050 162 7100	116,350.00	115,840.00	115,394.13	445.87	.00	445.87	.00				
2020 050 162 7200	20,000.00	12,900.00	2,205.36	10,694.64		694.64					
2020 050 162 7400	1,105,860.00	720,360.00	572,982.45	147,377.55	137,753.82	9,623.73					
2020 050 162 7500	34,530.00	36,995.00	692.83	36,302.17	.00	36,302.17					
DIVISION TOTALS:	1,276,740.00	886,095.00	691,274.77	194,820.23	147,753.82	47,066.41	.00				

RUN DATE: 08/04/2020

RUN TIME: 13.41.52

CITY OF CINCINNATI - DEPARTMENT OF FINANCE

DIVISION OF ACCOUNTS AND AUDITS STATEMENT OF BALANCES

STATEMENT OF BALANCES APPROPRIATED FUNDS

AS OF 06 / 30 / 2020

PGM ID: CFSFA104

FY FND AGY	OBJT	ORIGINAL AUTHORIZATION	ADJUSTED AUTHORIZATION	EXPENDITURES AMOUNT	UNEXPENDED BALANCE	ENCUMBRANCE AMOUNT	UNENCUMBERED BALANCE	PRE-ENCUMBERED AMOUNT
164 Division Of	E Comm	unity Devel						
2020 050 164	7100	384,160.00	274,160.00	270,147.23	4,012.77	.00	4,012.77	.00
2020 050 164	7200	111,160.00	104,960.00	83,857.79	21,102.21	20,000.00	1,102.21	.00
2020 050 164	7300	.00	10,000.00	8,574.06	1,425.94	.00	1,425.94	.00
	7400	1,504,650.00	1,288,143.00	1,147,934.27	140,208.73	134,374.06	5,834.67	.00
2020 050 164	7500	235,910.00	169,234.00	138,758.77	30,475.23	.00	30,475.23	.00
DIVISION TOTALS		2,235,880.00	1,846,497.00	1,649,272.12	197,224.88	154,374.06	42,850.82	
DEPARTMENT TOTA PERCENT EXPENDE		9,391,950.00	7,752,257.00 XPENDED AND ENC	6,811,875.00 UMBERED:	940,382.00	844,665.99 98.8	95,716.01	.00
				, , , , , , , , , , , , , , , , , , ,		2010		
170 Department 171 City Planni		anning & Build						
2020 050 171		344,890.00	334,846.00	334,474.71	371.29	.00	371.29	.00
	7200	28,840.00	37,140.00	30,633.47	6,506.53	3,947.81	2,558.72	.00
	7300	3,990.00	5,090.00	3,030.83	2,059.17	973.49	1,085.68	.00
	7400	13,620.00	16,220.00	14,398.16	1,821.84	1,398.59	423.25	.00
2020 050 171		130,340.00	128,384.00	128,383.02	.98	.00	.98	.00
DIVISION TOTALS		521,680.00	521,680.00	510,920.19	10,759.81	6,319.89	4,439.92	
		-	-	-	-	-	•	
DEPARTMENT TOTA PERCENT EXPENDE		521,680.00	521,680.00 XPENDED AND ENC	510,920.19	10,759.81	6,319.89 99.1	4,439.92	.00
I BROBIVI BAI BIVDE	. J	,,, IERCENI E	AI BIOED AND BIVE	SHEEKED.		JJ.1		
180 Citizens' C	Compla	int Authority						
181 Citizens' C								
2020 050 181	7100	504,970.00	428,545.00	413,978.29	14,566.71	.00	14,566.71	.00
2020 050 181	7200	19,310.00	48,310.00	30,012.09	18,297.91	17,075.80	1,222.11	.00
2020 050 181	7300	6,660.00	12,660.00	4,848.55	7,811.45	3,913.01	3,898.44	.00
	7400	2,280.00	2,280.00	732.56	1,547.44	85.64	1,461.80	.00
2020 050 181		158,410.00	132,736.00	132,735.68	.32	.00	.32	
DIVISION TOTALS		691,630.00	624,531.00	582,307.17	42,223.83	21,074.45	21,149.38	
DEPARTMENT TOTA	AT.S:	691,630.00	624,531.00	582,307.17	42,223.83	21,074.45	21,149.38	.00
PERCENT EXPENDE			XPENDED AND ENC		,	96.6		
190 Dept Of Pul	blic R	recreation						
191 Recreation								
		1,919,140.00	1,800,214.00	1,799,686.51	527.49	.00	527.49	.00
	7200	382,850.00	400,850.00	380,351.49	20,498.51	6,684.27	13,814.24	.00
	7300	67,820.00	69,820.00	67,547.08	2,272.92	1,885.45	387.47	.00
	7400	9,850.00	9,850.00	7,558.02	2,291.98	.00	2,291.98	.00
2020 050 191		725,400.00	635,400.00	632,723.42	2,676.58	.00	2,676.58	.00
DIVISION TOTALS		3,105,060.00	2,916,134.00	2,887,866.52	28,267.48	8,569.72	19,697.76	.00
			,,	, ,		,		
192 Recreation								
	7100	1,340,300.00	1,340,300.00	1,339,570.05	729.95	.00	729.95	.00
	7200	301,920.00	311,920.00	291,246.22	20,673.78	14,166.48	6,507.30	.00
	7300	70,230.00	68,630.00	45,774.47	22,855.53	1,529.34	21,326.19	.00
	7400	10,910.00	12,510.00	11,498.78	1,011.22	71.33	939.89	.00
	7500	451,350.00	451,350.00	444,672.84	6,677.16	.00	6,677.16	.00
DIVISION TOTALS	3 :	2,174,710.00	2,184,710.00	2,132,762.36	51,947.64	15,767.15	36,180.49	.00

050 193 RUN DATE: 08/04/2020

RUN TIME: 13.41.52

CITY OF CINCINNATI - DEPARTMENT OF FINANCE

DIVISION OF ACCOUNTS AND AUDITS

STATEMENT OF BALANCES APPROPRIATED FUNDS

AS OF 06 / 30 / 2020

PGM ID: CFSFA104

FY FND AGY OBJT	ORIGINAL AUTHORIZATION	ADJUSTED AUTHORIZATION	EXPENDITURES AMOUNT	UNEXPENDED BALANCE	ENCUMBRANCE AMOUNT	UNENCUMBERED BALANCE	PRE-ENCUMBERED AMOUNT
193 Recreation Centra	al Region						
2020 050 193 7100	1,340,030.00	1,436,272.00	1,436,033.48	238.52	.00	238.52	.00
2020 050 193 7200	314,930.00	321,920.00	294,601.23	27,318.77	11,198.80	16,119.97	.00
2020 050 193 7300	60,930.00	57,960.00	57,413.76	546.24	.00	546.24	.00
2020 050 193 7400	7,400.00	13,380.00	12,510.15	869.85	.00	869.85	.00
2020 050 193 7500	466,590.00	370,348.00	370,347.19	.81	.00	.81	.00
DIVISION TOTALS:	2,189,880.00	2,199,880.00	2,170,905.81	28,974.19	11,198.80	17,775.39	.00
194 Recreation Mainte							
2020 050 194 7100	1,442,060.00	1,365,906.00	1,298,936.27	66,969.73	.00	66,969.73	.00
2020 050 194 7200	449,110.00	595,110.00	499,474.71	95,635.29	80,049.95	15,585.34	.00
2020 050 194 7300	520,340.00	455,340.00	381,624.34	73,715.66	73,030.59	685.07	.00
2020 050 194 7400	25,790.00	25,790.00	10,557.61	15,232.39	6,526.65	8,705.74	.00
2020 050 194 7500	605,630.00	508,677.00	508,084.41	592.59	.00	592.59	.00
DIVISION TOTALS:	3,042,930.00	2,950,823.00	2,698,677.34	252,145.66	159,607.19	92,538.47	.00
197 Recreation Athlet							
2020 050 197 7100	2,115,090.00	2,106,704.00	2,059,067.29	47,636.71	.00	47,636.71	.00
2020 050 197 7200	303,740.00	348,840.00	328,778.80	20,061.20	3,228.51	16,832.69	.00
2020 050 197 7300	57,470.00	32,370.00	26,294.36	6,075.64	311.50	5,764.14	.00
2020 050 197 7400	18,820.00	18,820.00	8,313.40	10,506.60	1,250.00	9,256.60	.00
2020 050 197 7500 DIVISION TOTALS:	486,220.00	491,220.00	487,994.70	3,225.30	.00	3,225.30	.00
DIVISION TOTALS:	2,981,340.00	2,997,954.00	2,910,448.55	87,505.45	4,790.01	82,715.44	.00
199 Recreation Admini							
2020 050 199 7100	1,744,030.00	1,447,758.00	1,444,028.81	3,729.19	.00	3,729.19	.00
2020 050 199 7200	113,310.00	121,110.00	95,941.94	25,168.06	16,302.66	8,865.40	.00
2020 050 199 7300	25,540.00	36,340.00	33,957.96	2,382.04	12.21	2,369.83	.00
2020 050 199 7400 2020 050 199 7500	31,900.00	41,300.00	36,173.65	5,126.35	.00	5,126.35	.00
2020 050 199 7500 2020 050 199 7600	578,350.00 25,330.00	493,555.00 25,330.00	491,655.04 9,469.75	1,899.96 15,860.25	.00 15,860.25	1,899.96	.00
DIVISION TOTALS:	2,518,460.00	2,165,393.00	2,111,227.15	54,165.85	32,175.12	21,990.73	.00 .00
	16 010 200 00	15 414 004 00	14 011 007 73	502.006.00	020 107 00	070 000 00	00
DEPARTMENT TOTALS: PERCENT EXPENDED: 96	16,012,380.00 5.7 PERCENT E	15,414,894.00 EXPENDED AND ENC		503,006.27	232,107.99 98.2	270,898.28	.00
	_						
200 Department Of Par 201 Parks, Office Of							
2020 050 201 7100	215,490.00	215,687.00	215,686.32	.68	.00	.68	.00
2020 050 201 7200	710.00	710.00	667.04	42.96	.00	42.96	.00
2020 050 201 7500	79,870.00	75,323.00	61,624.38	13,698.62	.00	13,698.62	.00
DIVISION TOTALS:	296,070.00	291,720.00	277,977.74	13,742.26	.00	13,742.26	.00
202 Parks, Operations	& Facility Mo	rmt					
2020 050 202 7100	2,447,960.00	2,398,624.00	2,398,623.02	.98	.00	.98	.00
2020 050 202 7200	1,212,930.00	1,140,469.00	996,705.66	143,763.34	109,514.59	34,248.75	.00
2020 050 202 7300	609,280.00	624,280.00	388,290.47	235,989.53	204,360.17	31,629.36	.00
2020 050 202 7400	617,380.00	661,659.00	605,846.67	55,812.33	21,416.28	34,396.05	.00
2020 050 202 7500	853,650.00	821,387.00	820,412.87	974.13	.00	974.13	.00
DIVISION TOTALS:	5,741,200.00	5,646,419.00	5,209,878.69	436,540.31	335,291.04	101,249.27	.00

050 203 RUN DATE: 08/04/2020 RUN TIME: 13.41.52 CITY OF CINCINNATI - DEPARTMENT OF FINANCE

DIVISION OF ACCOUNTS AND AUDITS

PGM ID: CFSFA104

PAGE: 40

STATEMENT OF BALANCES
APPROPRIATED FUNDS

AS OF 06 / 30 / 2020 ORIGINAL ADJUSTED EXPENDITURES UNEXPENDED ENCUMBRANCE UNENCUMBERED PRE-ENCUMBERED FY FND AGY OBJT AUTHORIZATION AUTHORIZATION AMOUNT BALANCE AMOUNT BALANCE AMOIINT 203 Parks, Adm & Program Services 2020 050 203 7300 1,739,560.00 1,592,772.00 1,522,853.91 69,918.09 00 2020 050 203 7200 631,240.00 616,925.00 492,329.14 124,595.86 38,314.05 2020 050 203 7300 100,750.00 115,065.00 84,603.52 30,461.48 26,135.35 2020 050 203 7400 15,380.00 15,380.00 12,065.35 3,314.65 00 2020 050 203 7500 546,050.00 532,504.00 526,362.98 6,141.02 00 DIVISION TOTALS: 3,032,980.00 2,872,646.00 2,638,214.90 234,431.10 64,449.40 69,918.09 86,281.81 0.0 4,326.13 .00 .00 6,141.02 .00 169,981.70 .00 DEPARTMENT TOTALS: 9,070,250.00 8,810,785.00 8,126,071.33 684,713.67 399,740.44 284,973.23 .00 PERCENT EXPENDED: 92.2 PERCENT EXPENDED AND ENCUMBERED: 96.8 210 Dept Of Bldgs & Inspections 211 Bldg & Inspections, Director 211 Bldg & Inspections, Director
2020 050 211 7100 4,862,770.00 4,874,766.00 4,874,765.66 .34 .00 .34
2020 050 211 7200 371,420.00 438,154.00 381,391.44 56,762.56 46,740.75 10,021.81
2020 050 211 7300 21,740.00 21,740.00 12,101.15 9,638.85 9,071.28 567.57
2020 050 211 7400 93,850.00 88,850.00 85,973.76 2,876.24 682.65 2,193.59
2020 050 211 7500 1,952,020.00 1,928,781.00 1,897,262.97 31,518.03
DIVISION TOTALS: 7,301,800.00 7,352,291.00 7,251,494.98 100,796.02 56,494.68 44,301.34 .00 .00 .00 .00 .00 212 Bldg & Inspections, Licenses & Permits 212 Bldg & Inspections, Licenses & Permits
2020 050 212 7100 1,399,400.00 1,499,315.00 1,499,314.93 .07 .00 .07
2020 050 212 7200 223,830.00 117,096.00 108,361.84 8,734.16 4,243.20 4,490.96
2020 050 212 7300 20,320.00 14,990.00 7,528.79 7,461.21 2,701.76 4,759.45
2020 050 212 7400 3,280.00 5,510.00 4,844.05 665.95 565.95 100.00
2020 050 212 7500 624,720.00 659,805.00 644,081.64 15,723.36
DIVISION TOTALS: 2,271,550.00 2,296,716.00 2,264,131.25 32,584.75 7,510.91 25,073.84 .00 .00 .00 .00 .00 .00 DEPARTMENT TOTALS: 9,573,350.00 9,649,007.00 9,515,626.23 133,380.77 64,005.59 69,375.18 .00 PERCENT EXPENDED: 98.6 PERCENT EXPENDED AND ENCUMBERED: 99.3 220 Open 222 Department Of Police 222 Department Of Police
2020 050 222 7100 67,433,970.00 73,843,313.00 73,784,624.26 58,688.74
2020 050 222 7200 3,984,900.00 4,339,430.00 3,914,332.08 425,097.92 419,847.01 5,250.91
2020 050 222 7300 2,349,080.00 2,259,080.00 2,074,079.57 185,000.43 183,989.88 1,010.55
2020 050 222 7400 273,720.00 298,190.00 295,882.03 2,307.97 2,299.55 8.42
2020 050 222 7500 27,343,530.00 28,165,065.00 28,164,213.81 851.19
DIVISION TOTALS: 101,385,200.00 108,905,078.00 108,233,131.75 671,946.25 606,136.44 65,809.81 .00 .00 .00 .00 .00 225 Police - Investigations 2020 050 225 7100 13,503,330.00 13,818,819.00 13,818,818.97 .03 .00 .03
2020 050 225 7200 1,512,580.00 1,198,644.00 1,100,851.53 97,792.47 95,048.01 2,744.46
2020 050 225 7300 70,680.00 125,680.00 108,378.36 17,301.64 957.02 16,344.62
2020 050 225 7400 96,580.00 95,516.00 95,085.95 430.05 429.97 .08
2020 050 225 7500 5,250,370.00 5,486,019.00 5,485,961.00 58.00 .00 58.00

DIVISION TOTALS: 20,433,540.00 20,724,678.00 20,609,095.81 115,582.19 96,435.00 19,147.19 .03 .00 .00 .00 .00 .00 226 Police - Support .00 .00 .00 .00 .00 .00

050 227 050 227 RUN DATE: 08/04/2020

RUN TIME: 13.41.52

CITY OF CINCINNATI - DEPARTMENT OF FINANCE

PGM ID: CFSFA104

PAGE: 41

DIVISION OF ACCOUNTS AND AUDITS

STATEMENT OF BALANCES APPROPRIATED FUNDS AS OF 06 / 30 / 2020

ORIGINAL ADJUSTED EXPENDITURES UNEXPENDED ENCUMBRANCE UNENCUMBERED PRE-ENCUMBERED FY FND AGY OBJT AUTHORIZATION AUTHORIZATION AMOUNT BALANCE AMOUNT BALANCE AMOUNT 227 Police - Administration 2020 050 227 7100 9,103,660.00 8,593,776.00 8,563,831.35 29,944.65 .00 29,944.65 2020 050 227 7200 1,847,120.00 1,143,472.00 1,005,167.13 138,304.87 124,679.95 13,624.92 2020 050 227 7300 153,110.00 253,110.00 241,021.04 12,088.96 1,000.00 11,088.96 2020 050 227 7400 728,640.00 905,288.00 878,078.05 27,209.95 27,194.43 15.52 2020 050 227 7500 3,702,930.00 2,964,265.00 2,964,264.78 .22 .00 .22 DIVISION TOTALS: 15,535,460.00 13,859,911.00 13,652,362.35 207,548.65 152,874.38 54,674.27 .00 .00 .00 .00 DEPARTMENT TOTALS: 151,955,200.00 158,415,101.00 156,726,163.23 1,688,937.77 1,534,830.08 154,107.69 .00 PERCENT EXPENDED: 98.9 PERCENT EXPENDED AND ENCUMBERED: 99.9 230 Dept Of Transportation & Engin 231 Trans & Eng, Director 231 Trans & Eng, Director
2020 050 231 7100 33,630.00 2,725.00 .00 2,725.00
2020 050 231 7200 29,100.00 29,100.00 29,058.84 41.16 .00 41.16
2020 050 231 7300 21,370.00 20,760.00 19,967.59 792.41 99.95 692.46
2020 050 231 7400 390.00 1,000.00 816.11 183.89 181.99 1.90
2020 050 231 7500 48,350.00 40,597.00 40,250.27 346.73
DIVISION TOTALS: 132,840.00 94,182.00 90,092.81 4,089.19 281.94 3,807.25 .00 .00 .00 .00 .00 232 Div Of Transportation Planning 2020 050 232 7100 151,650.00 205,453.00 202,539.68 2,913.32 .00 2,913.32 2020 050 232 7200 2,440.00 1,824.87 615.13 179.24 435.89 2020 050 232 7300 1,020.00 1,020.00 .00 1,020.00 .00 1,020.00 2020 050 232 7400 200.00 200.00 100.00 100.00 .00 100.00 2020 050 232 7500 68,090.00 38,095.00 38,094.94 .06 .00 .00 .06 DIVISION TOTALS: 223,400.00 247,208.00 242,559.49 4,648.51 179.24 4,469.27 .00 .00 .00 .00 .00 .00 233 Division Of Engineering 202 0 50 233 7100 300.00 300.00 15.77 284.23 .00 284.23 2020 050 233 7200 36,490.00 36,490.00 36,229.91 260.09 215.09 45.00 2020 050 233 7300 3,310.00 81.15 3,228.85 .00 3,228.85 2020 050 233 7400 8,590.00 8,590.00 4,852.06 3,737.94 1,067.94 2,670.00 2020 050 233 7500 760.00 760.00 339.66 420.34 .00 420.34 DIVISION TOTALS: 49,450.00 49,450.00 41,518.55 7,931.45 1,283.03 6,648.42 .00 .00 .00 .00 .00 239 Division Of Traffic Engineer 2020 050 239 7200 1,818,710.00 1,790,210.00 1,486,794.91 303,415.09 302,707.87 707.22 2020 050 239 7300 9,640.00 38,140.00 28,543.40 9,596.60 .00 9,596.60 2020 050 239 7400 980.00 980.00 .00 980.00 .00 980.00 2020 050 239 7500 42,860.00 6,695.00 4,463.27 2,231.73 .00 2,231.73 DIVISION TOTALS: 1,996,130.00 1,928,245.00 1,555,519.93 372,725.07 302,707.87 70,017.20 .00 .00 DEPARTMENT TOTALS: 2,401,820.00 2,319,085.00 1,929,690.78 389,394.22 304,452.08 84,942.14 .00 PERCENT EXPENDED: 83.2 PERCENT EXPENDED AND ENCUMBERED: 96.3 250 Dept Of Public Services 251 Office Of The Director 2020 050 251 7100 850,260.00 783,164.00 759,696.96 23,467.04 .00 23,467.04 2020 050 251 7200 31,380.00 55,934.00 44,634.02 11,299.98 11,296.18 3.80 2020 050 251 7300 49,800.00 30,246.00 27,301.71 2,944.29 2,506.84 437.45 2020 050 251 7400 23,580.00 20,580.00 15,421.16 5,158.84 4,819.19 339.65 2020 050 251 7500 282,200.00 262,000.00 248,722.99 13,277.01 DIVISION TOTALS: 1,237,220.00 1,151,924.00 1,095,776.84 56,147.16 18,622.21 37,524.95 .00 .00 .00 .00 .00 .00

CITY OF CINCINNATI - DEPARTMENT OF FINANCE DIVISION OF ACCOUNTS AND AUDITS

STATEMENT OF BALANCES APPROPRIATED FUNDS

AS OF 06 / 30 / 2020

PGM ID: CFSFA104

FY FND AGY OBJT	ORIGINAL AUTHORIZATION	ADJUSTED AUTHORIZATION	EXPENDITURES AMOUNT	UNEXPENDED BALANCE	ENCUMBRANCE AMOUNT	UNENCUMBERED BALANCE	PRE-ENCUMBERED AMOUNT
253 Div Of Neighbor	hood Operations						
2020 050 253 7100	3,916,330.00	4,084,936.00	3,779,383.43	305,552.57	3,315.00	302,237.57	.00
2020 050 253 7200	4,060,620.00	3,738,606.00	3,200,406.31	538,199.69	352,423.96	185,775.73	.00
2020 050 253 7300	612,530.00	507,544.00	484,207.34	23,336.66	9,989.22	13,347.44	.00
2020 050 253 7400	65,700.00	30,700.00	28,612.37	2,087.63	1,505.64	581.99	.00
2020 050 253 7500	1,687,090.00	1,734,849.00	1,725,889.63	8,959.37	1,971.00	6,988.37	.00
DIVISION TOTALS:	10,342,270.00	10,096,635.00	9,218,499.08	878,135.92	369,204.82	508,931.10	.00
255 Div Of City Fac	ility Mgmt						
2020 050 255 7100	73,490.00	73,490.00	67,726.26	5,763.74	.00	5,763.74	.00
2020 050 255 7200	1,737,890.00	2,364,390.00	2,198,555.49	165,834.51	165,273.31	561.20	.00
2020 050 255 7300	890.00	390.00	360.70	29.30	.00	29.30	.00
2020 050 255 7400	1,031,100.00	654,100.00	653,458.07	641.93	609.00	32.93	.00
2020 050 255 7500	34,670.00	34,670.00	32,090.29	2,579.71	.00	2,579.71	.00
DIVISION TOTALS:	2,878,040.00	3,127,040.00	2,952,190.81	174,849.19	165,882.31	8,966.88	.00
256 Fleet Services							
2020 050 256 7100	105,610.00	107,610.00	106,552.30	1,057.70	.00	1,057.70	.00
2020 050 256 7200		780.00	676.51	103.49	.00	103.49	.00
2020 050 256 7300		180.00	114.39	65.61	65.61	.00	.00
2020 050 256 7500		61,330.00	60,972.91	357.09	.00	357.09	.00
DIVISION TOTALS:	167,900.00	169,900.00	168,316.11	1,583.89	65.61	1,518.28	.00
DEPARTMENT TOTALS: PERCENT EXPENDED:	14,625,430.00	14,545,499.00 EXPENDED AND ENG	13,434,782.84	1,110,716.16	553,774.95 96.2	556,941.21	.00
					2012		
270 Department Of F 271 Fire - Response							
2020 050 271 7100		71,785,790.00	70,754,752.45	1,031,037.55	.00	1,031,037.55	.00
2020 050 271 7200	4,462,460.00	4,910,830.00	4,544,131.51	366,698.49	188,750.81	177,947.68	.00
2020 050 271 7300	1,984,780.00	1,911,513.00	1,642,182.38	269,330.62	235,839.02	33,491.60	.00
2020 050 271 7400		894,967.00	865,163.69	29,803.31	8,290.29	21,513.02	.00
2020 050 271 7500		31,612,070.00	31,150,708.89	461,361.11	.00	461,361.11	.00
DIVISION TOTALS:		111,115,170.00	108,956,938.92	2,158,231.08	432,880.12	1,725,350.96	.00
272 Fire - Support	Services						
2020 050 272 7100	7,056,930.00	7,113,135.00	6,997,311.94	115,823.06	.00	115,823.06	.00
2020 050 272 7200	1,068,420.00	811,604.00	707,071.00	104,533.00	29,741.31	74,791.69	.00
2020 050 272 7300		234,320.00	157,061.55	77,258.45	74,811.86	2,446.59	.00
2020 050 272 7400	. ,	275,876.00	266,841.79	9,034.21	6,118.21	2,916.00	.00
2020 050 272 7500		2,705,331.00	2,653,257.96	52,073.04	.00	52,073.04	.00
DIVISION TOTALS:	11,533,130.00	11,140,266.00	10,781,544.24	358,721.76	110,671.38	248,050.38	.00
DEPARTMENT TOTALS: PERCENT EXPENDED:		122,255,436.00 EXPENDED AND ENG		2,516,952.84	543,551.50 98.4	1,973,401.34	.00

RUN DATE: 08/04/2020

RUN TIME: 13.41.52

CITY OF CINCINNATI - DEPARTMENT OF FINANCE

DIVISION OF ACCOUNTS AND AUDITS

PGM ID: CFSFA104

43

PAGE:

STATEMENT OF BALANCES APPROPRIATED FUNDS AS OF 06 / 30 / 2020

ORIGINAL ADJUSTED EXPENDITURES UNEXPENDED ENCUMBRANCE UNENCUMBERED PRE-ENCUMBERED FY FND AGY OBJT AUTHORIZATION AUTHORIZATION AMOUNT BALANCE AMOUNT BALANCE AMOUNT 280 281 Economic Inclusion 2020 050 281 7100 568,380.00 574,188.00 574,188.00 .00 .00 .00 .00 2020 050 281 7200 18,230.00 18,373.00 14,379.91 3,993.09 3,952.00 41.09 .00 2020 050 281 7300 7,070.00 2,436.00 1,318.54 1,117.46 351.75 765.71 .00 2020 050 281 7400 62,320.00 59,516.00 58,882.48 633.52 251.52 382.00 .00 2020 050 281 7500 170,330.00 195,862.00 .00 195,861.64 .36 .00 .36 DIVISION TOTALS: 826,330.00 850,375.00 844,630.57 5,744.43 4,555.27 1,189.16 .00 DEPARTMENT TOTALS: 826,330.00 850,375.00 844,630.57 5,744.43 4,555.27 1,189.16 .00 PERCENT EXPENDED: 99.3 PERCENT EXPENDED AND ENCUMBERED: 99.9 910 Employee Benefits 919 Public Employee Assistance 2020 050 919 7500 315,000.00 317,710.00 315,000.00 2,710.00 .00 2,710.00 .00 DIVISION TOTALS: 315,000.00 317,710.00 315,000.00 2,710.00 .00 2,710.00 .00 DEPARTMENT TOTALS: 315,000.00 317,710.00 315,000.00 2,710,00 .00 2,710.00 .00 PERCENT EXPENDED: 99.1 PERCENT EXPENDED AND ENCUMBERED: 99.1 920 Employee Benefits (Cont) 921 Workers' Comp Insurance .95 2020 050 921 7500 3,234,200.00 3,794,020.00 .95 .00 3,794,019.05 .00 3,794,019.05 .95 DIVISION TOTALS: 3,234,200.00 3,794,020.00 .00 .95 .00 922 Police & Fire Fighter's Ins 2020 050 922 7400 10,000.00 300,000.00 325,000,00 315,000.00 .00 10,000.00 .00 DIVISION TOTALS: 300,000.00 325,000.00 315,000.00 10,000.00 10,000.00 .00 .00 923 State Unemployment Comp 2020 050 923 7500 150,000.00 2,363,311.00 617,520.33 1,745,790.67 1,595,790.67 150,000.00 .00 DIVISION TOTALS: 150,000.00 617,520.33 1,745,790.67 150,000.00 2,363,311.00 1,595,790.67 .00 924 Lump Sum Payment 2020 050 924 7100 2,993.93 705,570.00 705,570.00 702,576.07 2,993.93 .00 .00 DIVISION TOTALS: 702,576.07 705,570.00 705,570.00 2,993.93 2,993.93 .00 .00 DEPARTMENT TOTALS: 4,389,770.00 7,187,901.00 5,429,115.45 1,758,785.55 1,598,784.60 160,000.95 .00 PERCENT EXPENDED: 75.5 PERCENT EXPENDED AND ENCUMBERED: 97.8 940 Govt'Al & Prof'Al Services 941 Audit And Examiner's Fees .00 2020 050 941 7200 400,000.00 443,600.00 73,704.00 369,896.00 369,896.00 .00 8,371.50 2020 050 941 7400 .00 8,400.00 28.50 .00 28.50 .00 452,000.00 DIVISION TOTALS: 400,000.00 82,075.50 369,924.50 369,896.00 28.50 .00 942 Hamco Treasurer & Auditor Fees 2020 050 942 7200 525,000.00 525,000.00 102,048.07 .00 422,951.93 .00 102,048.07 .00 DIVISION TOTALS: 525,000.00 525,000.00 422,951.93 102,048.07 .00 102,048.07 943 County Clerk Fees 2020 050 943 7200 350,000.00 204,167.00 204,166.65 .35 .00 .35 .00 DIVISION TOTALS: 350,000.00 204,167.00 204,166.65 .35 .00 .35 .00

CITY OF CINCINNATI - DEPARTMENT OF FINANCE

PGM ID: CFSFA104

PAGE: 44

DIVISION OF ACCOUNTS AND AUDITS STATEMENT OF BALANCES

APPROPRIATED FUNDS
AS OF 06 / 30 / 2020

FY FND AGY OBJT	ORIGINAL AUTHORIZATION	ADJUSTED AUTHORIZATION	EXPENDITURES AMOUNT	UNEXPENDED BALANCE	ENCUMBRANCE AMOUNT	UNENCUMBERED BALANCE	PRE-ENCUMBERED AMOUNT
946 Election Expense 2020 050 946 7200	50,000.00	50,000.00	.00	50,000.00	.00	50,000.00	.00
2020 050 946 7400	200,000.00	200,000.00	145,233.76	54,766.24	.00	54,766.24	.00
DIVISION TOTALS:	250,000.00	250,000.00	145,233.76	104,766.24	.00	104,766.24	.00
DEPARTMENT TOTALS: PERCENT EXPENDED: 5	1,525,000.00 59.7 PERCENT E	1,431,167.00 EXPENDED AND ENC	854,427.84 UMBERED:	576,739.16	369,896.00 85.5	206,843.16	.00
950 Miscellaneous Ac							
951 Judgments Agains 2020 050 951 7400		000 000 00	E70 E00 22	220 410 77	207 040 06	22 270 01	.00
DIVISION TOTALS:	900,000.00 900,000.00	900,000.00 900,000.00	579,580.23 579,580.23	320,419.77 320,419.77	287,048.96 287,048.96	33,370.81 33,370.81	.00 .00
952 Enterprise Softw	vare and License	es					
2020 050 952 7200	1,480,670.00	1,897,070.00	1,359,013.93	538,056.07	538,055.20	.87	.00
2020 050 952 7300	417,450.00	50.00	.00	50.00	.00	50.00	.00
2020 050 952 7400	4,140,850.00	3,741,850.00	2,635,323.17	1,106,526.83	1,105,278.27	1,248.56	.00
DIVISION TOTALS:	6,038,970.00	5,638,970.00	3,994,337.10	1,644,632.90	1,643,333.47	1,299.43	.00
953 Memberships & Pu	ıblications						
2020 050 953 7200	168,870.00	168,870.00	118,298.47	50,571.53	24,952.53	25,619.00	.00
2020 050 953 7400	87,720.00	87,720.00	.00	87,720.00	.00	87,720.00	.00
DIVISION TOTALS:	256,590.00	256,590.00	118,298.47	138,291.53	24,952.53	113,339.00	.00
959 Manager's Office							
2020 050 959 7200	173,510.00	146,444.00	37,741.41	108,702.59	83,865.00	24,837.59	.00
2020 050 959 7300	.00	3,466.00	3,465.63	.37	.00	.37	
2020 050 959 7400	.00	23,600.00	23,402.48	197.52	.00	197.52	.00
DIVISION TOTALS:	173,510.00	173,510.00	64,609.52	108,900.48	83,865.00	25,035.48	.00
DEPARTMENT TOTALS: PERCENT EXPENDED: 6	7,369,070.00 8.3 PERCENT E	6,969,070.00 EXPENDED AND ENC	4,756,825.32 UMBERED:	2,212,244.68	2,039,199.96 97.5	173,044.72	.00
960 Miscellaneous Ac	counts (Cont)						
963 Downtown Specl I	mprov District						
2020 050 963 7200	45,000.00	45,000.00	.00	45,000.00	.00	45,000.00	.00
DIVISION TOTALS:	45,000.00	45,000.00	.00	45,000.00	.00	45,000.00	.00
968 Port Authority G	r Cinti Dev						
2020 050 968 7200	700,000.00	700,000.00	700,000.00	.00	.00	.00	.00
DIVISION TOTALS:	700,000.00	700,000.00	700,000.00	.00	.00	.00	.00
969 PIRAS							
2020 050 969 7200	18,000.00	18,000.00	18,000.00	.00	.00	.00	.00
DIVISION TOTALS:	18,000.00	18,000.00	18,000.00	.00	.00	.00	.00
DEPARTMENT TOTALS:	763,000.00	763,000.00	718,000.00	45,000.00	.00	45,000.00	.00
PERCENT EXPENDED: 9	94.1 PERCENT E	EXPENDED AND ENC	JMBERED:		94.1		

CITY OF CINCINNATI - DEPARTMENT OF FINANCE RUN DATE: 08/04/2020 RUN TIME: 13.41.52 DIVISION OF ACCOUNTS AND AUDITS STATEMENT OF BALANCES

APPROPRIATED FUNDS

AS OF 06 / 30 / 2020

PGM ID: CFSFA104

PAGE: 45

FY FND	AGY	OBJT	ORIGINAL AUTHORIZATION	ADJUSTED AUTHORIZATION	EXPENDITURES AMOUNT	UNEXPENDED BALANCE	ENCUMBRANCE AMOUNT	UNENCUMBERED BALANCE	PRE-ENCUMBERED AMOUNT
101 Wate	r Wor	ks FUN	D.						
			ter Works						
			iness Service						
2020 101	301	7100	6,631,900.00	6,308,450.00	5,940,616.40	367,833.60	.00	367,833.60	.00
2020 101	301	7200	1,613,530.00	1,535,999.00	773,920.88	762,078.12	516,421.59	245,656.53	.00
2020 101	301	7300	136,000.00	136,000.00	70,304.94	65,695.06	20,195.62	45,499.44	.00
2020 101	301	7400	857,610.00	935,141.00	698,986.88	236,154.12	190,482.72	45,671.40	.00
2020 101 DIVISION		7500 S:	2,454,300.00 11,693,340.00	2,450,155.00 11,365,745.00	2,059,393.45 9,543,222.55	390,761.55 1,822,522.45	.00 727,099.93	390,761.55 1,095,422.52	.00 .00
202 Water	Work	e Com	mercial Service	ng .					
2020 101	302	7100	6,885,360.00	6,585,360.00	5,745,276.88	840,083.12	.00	840,083.12	.00
2020 101	302	7200	4,723,940.00	4,791,580.00	4,175,221.50	616,358.50	599,045.12	17,313.38	.00
2020 101	302	7300	763,890.00	523,890.00	485,760.32	38,129.68	33,087.78	5,041.90	.00
2020 101	302	7400	725,380.00	897,740.00	853,534.65	44,205.35	29,304.61	14,900.74	.00
2020 101	302	7500	2,779,630.00	2,779,630.00	2,364,716.94	414,913.06	.00	414,913.06	.00
DIVISION	TOTAL	s:	15,878,200.00	15,578,200.00	13,624,510.29	1,953,689.71	661,437.51	1,292,252.20	.00
			Of Supply						
2020 101	303	7100	9,182,890.00	9,959,735.00	8,002,390.81	1,957,344.19	.00	1,957,344.19	.00
2020 101	303	7200	10,979,610.00	10,914,610.00	9,035,855.33	1,878,754.67	1,797,773.27	80,981.40	.00
2020 101	303	7300	1,504,540.00	1,619,540.00	1,155,736.16	463,803.84	334,244.92	129,558.92	.00
2020 101	303	7400	130,190.00	255,190.00	143,321.52	111,868.48	95,113.76	16,754.72	.00
2020 101		7500	3,919,570.00	3,915,473.00	3,137,558.76	777,914.24	.00	777,914.24	.00
DIVISION	TOTAL	S:	25,716,800.00	26,664,548.00	21,474,862.58	5,189,685.42	2,227,131.95	2,962,553.47	.00
			Of Distribution		7 050 060 04	265 560 06	0.0	265 560 06	0.0
2020 101	304	7100	8,135,270.00	8,324,637.00	7,959,068.94	365,568.06	.00	365,568.06	.00
2020 101 2020 101	304 304	7200 7300	4,113,800.00 2,146,980.00	4,688,800.00 1,999,980.00	3,231,110.09 1,852,430.26	1,457,689.91 147,549.74	1,456,971.62 146,492.71	718.29 1,057.03	.00
2020 101	304	7400	38,440.00	35,440.00	19,234.71	16,205.29	16,061.15	144.14	.00
	304		3,793,780.00	3,791,899.00	3,256,238.67	535,660.33	.00	535,660.33	.00
DIVISION			18,228,270.00	18,840,756.00	16,318,082.67	2,522,673.33	1,619,525.48	903,147.85	.00
305 Div O	f Wtr	Quali	ty & Treatment						
2020 101	305	7100	3,018,830.00	3,443,830.00	2,820,122.36	623,707.64	.00	623,707.64	.00
2020 101	305	7200	874,430.00	874,430.00	315,279.16	559,150.84	179,496.78	379,654.06	.00
2020 101	305	7300	4,914,210.00	4,914,210.00	4,390,562.11	523,647.89	173,373.34	350,274.55	.00
2020 101	305	7400	86,110.00	86,110.00	54,376.75	31,733.25	2,748.20	28,985.05	.00
2020 101		7500	1,167,610.00	1,242,610.00	1,059,467.51	183,142.49	.00	183,142.49	.00
DIVISION	TOTAL	S:	10,061,190.00	10,561,190.00	8,639,807.89	1,921,382.11	355,618.32	1,565,763.79	.00
			Of Engineering						
2020 101	306	7100	4,549,080.00	4,041,535.00	2,644,007.57	1,397,527.43	.00	1,397,527.43	.00
2020 101	306	7200	413,770.00	888,770.00	561,481.89	327,288.11	166,387.37	160,900.74	.00
2020 101	306	7300	117,590.00	117,590.00	72,335.38	45,254.62	9,103.50	36,151.12	.00
2020 101	306	7400	598,140.00	123,140.00	52,931.05	70,208.95	408.00	69,800.95	.00
2020 101 DIVISION	306	7500	2,135,490.00 7,814,070.00	1,934,155.00 7,105,190.00	1,208,087.31 4,538,843.20	726,067.69 2,566,346.80	.00 175,898.87	726,067.69 2,390,447.93	.00 .00
DIVIDION	TOTAL	٠.	,,014,0/0.00	,,103,130.00	4,330,043.20	2,300,340.00	1/3,030.0/	4,330,44/.33	.00

101 301

CITY OF CINCINNATI - DEPARTMENT OF FINANCE

DIVISION OF ACCOUNTS AND AUDITS STATEMENT OF BALANCES

STATEMENT OF BALANCES
APPROPRIATED FUNDS
AS OF 06 / 30 / 2020

OF BALANCES
ATED FINDS

PGM ID: CFSFA104

FY FND AGY OBJT	ORIGINAL AUTHORIZATION	ADJUSTED AUTHORIZATION	EXPENDITURES AMOUNT	UNEXPENDED BALANCE	ENCUMBRANCE AMOUNT	UNENCUMBERED BALANCE	PRE-ENCUMBERED AMOUNT
307 Water Works, Div	of Info Tech						
2020 101 307 7100	3,235,320.00	3,229,958.00	3,142,420.25	87,537.75	.00	87,537.75	.00
2020 101 307 7200	1,456,410.00	1,456,410.00	393,642.35	1,062,767.65	349,141.47	713,626.18	.00
2020 101 307 7300	62,810.00	62,810.00	27,896.25	34,913.75	18,708.09	16,205.66	.00
2020 101 307 7400	2,247,030.00	2,247,030.00	1,175,025.23	1,072,004.77	337,886.89	734,117.88	.00
2020 101 307 7500	1,145,060.00	1,144,111.00	1,110,540.26	33,570.74	.00	33,570.74	
DIVISION TOTALS:	8,146,630.00	8,140,319.00	5,849,524.34	2,290,794.66	705,736.45	1,585,058.21	.00
309 Water Works Debt							
2020 101 309 7700				6,517,244.83	109,496.82	6,407,748.01	.00
DIVISION TOTALS:	47,143,000.00	46,783,000.00	40,265,755.17	6,517,244.83	109,496.82	6,407,748.01	.00
DEPARTMENT TOTALS: PERCENT EXPENDED: 8		145,038,948.00 EXPENDED AND ENC		24,784,339.31	6,581,945.33 87.4	18,202,393.98	.00
910 Employee Benefit	s						
911 Contribution To							
2020 101 911 7700	342,600.00	342,600.00	342,594.25	5.75	.00	5.75	
DIVISION TOTALS:	342,600.00	342,600.00	342,594.25	5.75	.00	5.75	.00
919 Public Employee	Assistance						
2020 101 919 7500	44,000.00	44,000.00	41,989.24	2,010.76	.00	2,010.76	
DIVISION TOTALS:	44,000.00	44,000.00	41,989.24	2,010.76	.00	2,010.76	.00
DEPARTMENT TOTALS: PERCENT EXPENDED: 9	386,600.00 99.5 PERCENT 1	386,600.00 EXPENDED AND ENG	384,583.49 CUMBERED:	2,016.51	.00	2,016.51	.00
020 Elaves Banafit	(Gamb)						
920 Employee Benefit 921 Workers' Comp In							
2020 101 921 7500	683,050.00	543,050.00	541,676.00	1,374.00	.00	1,374.00	.00
DIVISION TOTALS:	683,050.00	543,050.00	541,676.00	1,374.00	.00	1,374.00	.00
DEPARTMENT TOTALS:	683,050.00	543,050.00	541,676.00	1,374.00	.00	1,374.00	.00
PERCENT EXPENDED: 9		EXPENDED AND ENG		_,0,100	99.7	_,0,,_000	
940 Govt'Al & Prof'A	N. Corrigos						
944 General Fund Ove							
2020 101 944 7200	3,662,820.00	3,362,820.00	3,358,994.35	3,825.65	.00	3,825.65	.00
DIVISION TOTALS:	3,662,820.00	3,362,820.00	3,358,994.35	3,825.65	.00	3,825.65	.00
DEPARTMENT TOTALS:	3,662,820.00	3,362,820.00	3,358,994.35	3,825.65	.00	3,825.65	.00
PERCENT EXPENDED: S	99.9 PERCENT I	EXPENDED AND ENC	:UMBERED:		99.9		
102 Parking System 130 Department Of Fi 134 Finance, Treasur	inance)					
2020 102 134 7100	17,600.00	18,350.00	18,350.00	.00	.00	.00	.00
2020 102 134 7200	27,500.00	27,500.00	5,786.46	21,713.54	9,213.54	12,500.00	.00
2020 102 134 7500	7,710.00	6,960.00	6,960.00	.00	.00	.00	.00
DIVISION TOTALS:	52,810.00	52,810.00	31,096.46	21,713.54	9,213.54	12,500.00	.00
DEPARTMENT TOTALS: PERCENT EXPENDED: 5	52,810.00 58.9 PERCENT 1	52,810.00 EXPENDED AND ENG	31,096.46 CUMBERED:	21,713.54	9,213.54 76.3	12,500.00	.00

CITY OF CINCINNATI - DEPARTMENT OF FINANCE DIVISION OF ACCOUNTS AND AUDITS

PGM ID: CFSFA104

PAGE: 47

STATEMENT OF BALANCES

APPROPRIATED FUNDS
AS OF 06 / 30 / 2020

ORIGINAL ADJUSTED EXPENDITURES UNEXPENDED ENCUMBRANCE UNENCUMBERED PRE-ENCUMBERED FY FND AGY OBJT AUTHORIZATION AUTHORIZATION AMOUNT AMOUNT BALANCE AMOUNT BALANCE 240 Dept. Of Enterprise Services 248 Div Of Parking Facilities 2020 102 248 7100 394,080.00 375,479.00 375,478.45 .55 .00 .55 .00 92,561.52 2020 102 248 7200 3,212,930.00 3,082,930.00 2,248,168.97 834,761.03 742,199.51 .00 2020 102 248 7300 23,000.00 23,000.00 2,205.30 20,794.70 285.97 20,508.73 .00 7400 1,117,350.00 23,398.46 2020 102 248 1,745,426.00 1,722,027.54 23,065.35 333.11 .00 2020 102 248 7500 156,290.00 225,147.00 203,445.00 21,702.00 21,702.00 .00 .00 2020 102 248 7700 2,093,370.00 2,265,970.00 2,143,461.13 122,508.87 .00 122,508.87 .00 DIVISION TOTALS: 6,997,020.00 7,717,952.00 6,694,786.39 1,023,165.61 765,550.83 257,614.78 .00 765,550.83 DEPARTMENT TOTALS: 6,997,020.00 7,717,952.00 6,694,786.39 1,023,165.61 257,614.78 .00 PERCENT EXPENDED: 86.7 PERCENT EXPENDED AND ENCUMBERED: 96.7 910 Employee Benefits 911 Contribution To City Pension 2020 102 911 7700 35,890.00 35,890.00 35,887.66 2.34 .00 2.34 .00 DIVISION TOTALS: 35,890.00 35,890.00 35,887.66 2.34 .00 2.34 .00 919 Public Employee Assistance 2020 102 919 7500 2,700.00 .00 2,700.00 .00 2,700.00 .00 2,700.00 DIVISION TOTALS: 2,700.00 2,700.00 2,700.00 .00 2,700.00 .00 .00 35,887.66 DEPARTMENT TOTALS: 38,590,00 38,590.00 2,702.34 .00 2,702.34 .00 PERCENT EXPENDED: 93.0 PERCENT EXPENDED AND ENCUMBERED: 93.0 920 Employee Benefits (Cont) 921 Workers' Comp Insurance 2020 102 921 7500 35,940.00 35,940.00 31,050.83 4,889.17 .00 4,889.17 .00 DIVISION TOTALS: 35,940.00 35,940.00 31,050.83 4,889.17 .00 4,889.17 .00 DEPARTMENT TOTALS: 35,940.00 35,940.00 31,050.83 4,889.17 .00 4,889.17 .00 PERCENT EXPENDED: 86.4 PERCENT EXPENDED AND ENCUMBERED: 86.4 940 Govt'Al & Prof'Al Services 944 General Fund Overhead 2020 102 944 7200 227,010.00 227,010.00 192,641.09 34,368.91 .00 34,368.91 .00 DIVISION TOTALS: 227,010.00 227,010.00 192,641.09 34,368.91 .00 34,368.91 -00 DEPARTMENT TOTALS: 227,010.00 227,010.00 192,641.09 34,368.91 .00 34,368.91 .00 PERCENT EXPENDED: 84.9 PERCENT EXPENDED AND ENCUMBERED: 84.9 960 Miscellaneous Accounts (Cont) 966 Cincinnati Music Hall 2020 102 966 7400 100,000.00 100,000.00 100,000.00 .00 .00 .00 .00 DIVISION TOTALS: 100,000.00 100,000.00 100,000.00 .00 .00 .00 .00 DEPARTMENT TOTALS: 100,000.00 100,000.00 100,000.00 .00 .00 .00 .00 PERCENT EXPENDED: 100.0 PERCENT EXPENDED AND ENCUMBERED: 100.0

RUN DATE: 08/04/2020

RUN TIME: 13.41.52

CITY OF CINCINNATI - DEPARTMENT OF FINANCE

PGM ID: CFSFA104

48

PAGE:

DIVISION OF ACCOUNTS AND AUDITS

STATEMENT OF BALANCES APPROPRIATED FUNDS AS OF 06 / 30 / 2020

PERCENT EXPENDED AND ENCUMBERED:

ORIGINAL ADJUSTED EXPENDITURES UNEXPENDED ENCUMBRANCE UNENCUMBERED PRE-ENCUMBERED FY FND AGY OBJT AUTHORIZATION AUTHORIZATION AMOUNT BALANCE AMOUNT BALANCE AMOUNT 103 Convention-Exposition Center FUND 240 Dept. Of Enterprise Services 243 Duke Energy Center 2020 103 243 7100 118,500.00 118,500.00 113,382.29 5,117.71 .00 5,117.71 .00 8,747,210.00 9,497,210.00 2020 103 243 7200 8,138,642.13 1,358,567.87 581,453.52 777,114.35 .00 7400 91,340.00 62,865.00 2020 103 243 91,340.00 28,475.00 .00 28,475.00 .00 2020 103 243 7500 50,440.00 50,440.00 47,437.60 3,002.40 .00 3,002.40 .00 2020 103 243 7700 329,660.00 329,660.00 305,606.49 24,053.51 24,053.51 .00 .00 DIVISION TOTALS: 9,337,150.00 10,087,150.00 8,667,933.51 581,453.52 837,762.97 .00 1,419,216.49 DEPARTMENT TOTALS: 9,337,150.00 10,087,150.00 8,667,933.51 581,453.52 837,762.97 .00 1,419,216.49 PERCENT EXPENDED: 85.9 PERCENT EXPENDED AND ENCUMBERED: 91.7 990 Reserve For Contingencies 990 Reserve For Contingencies 2020 103 990 7200 300,000.00 300,000.00 .00 300,000.00 .00 300,000.00 .00 DIVISION TOTALS: 300,000.00 300,000.00 .00 300,000.00 .00 300,000.00 .00 .00 .00 DEPARTMENT TOTALS: 300,000.00 300,000.00 300,000.00 300,000.00 .00 PERCENT EXPENDED: .0 PERCENT EXPENDED AND ENCUMBERED: .0 104 General Aviation FUND 230 Dept Of Transportation & Engin 234 Div Of Aviation 2020 104 234 7100 868,990.00 801,601.00 737,563.54 64,037.46 64,037.46 .00 . 00 2020 104 234 7200 525,490.00 652,890.00 527,330.78 125,559.22 109,835.56 15,723.66 .00 2020 104 234 7300 108,830.00 86,505.00 78,145.67 8,359.33 2,575.19 5,784.14 .00 2020 104 234 7400 91,960.00 291,885.00 202,921.23 88,963.77 1,202.13 87,761.64 .00 2020 104 234 7500 384,320.00 309,343.00 272,711.78 36,631,22 .00 36,631.22 .00 7600 47,780.00 19,462.49 89.51 2020 104 234 19,552.00 89.51 .00 .00 2020 104 234 7700 55,880.00 55,880.00 54,944.03 935.97 .00 935.97 .00 2,083,250.00 2,217,656.00 1,893,079.52 324,576.48 113,612.88 .00 DIVISION TOTALS: 210,963.60 2,083,250.00 DEPARTMENT TOTALS: 2,217,656.00 1,893,079.52 324,576.48 113,612.88 210,963.60 .00 PERCENT EXPENDED: 85.4 PERCENT EXPENDED AND ENCUMBERED: 90.5 910 Employee Benefits 919 Public Employee Assistance 2020 104 919 7500 1,000.00 1,000.00 964.56 35.44 .00 35.44 .00 DIVISION TOTALS: 1,000.00 1,000.00 964.56 35.44 .00 35.44 .00 DEPARTMENT TOTALS: 1,000.00 1,000.00 964.56 35.44 .00 35.44 .00 PERCENT EXPENDED: 96.5 PERCENT EXPENDED AND ENCUMBERED: 96.5 920 Employee Benefits (Cont) 921 Workers' Comp Insurance 2020 104 921 7500 18,360.00 18,360.00 13,344.91 5,015.09 . 00 5,015.09 . 00 DIVISION TOTALS: 18,360.00 18,360.00 13,344.91 5,015.09 .00 5,015.09 .00 DEPARTMENT TOTALS: 18,360.00 18,360.00 13,344.91 5,015.09 .00 5,015.09 .00

72.7

PERCENT EXPENDED: 72.7

104 944 RUN DATE: 08/04/2020

RUN TIME: 13.41.52

CITY OF CINCINNATI - DEPARTMENT OF FINANCE

DIVISION OF ACCOUNTS AND AUDITS

STATEMENT OF BALANCES APPROPRIATED FUNDS

AS OF 06 / 30 / 2020

PGM ID: CFSFA104

FY FND AGY OBJT	ORIGINAL AUTHORIZATION	ADJUSTED AUTHORIZATION	EXPENDITURES AMOUNT	UNEXPENDED BALANCE	ENCUMBRANCE AMOUNT	UNENCUMBERED BALANCE	PRE-ENCUMBERED AMOUNT
940 Govt'Al & Prof'Al 944 General Fund Over							
2020 104 944 7200	77,630.00	77,630.00	77,630.00	.00	.00	.00	.00
DIVISION TOTALS:	77,630.00	77,630.00	77,630.00	.00	.00 .00	.00	.00
	,	•	•				
DEPARTMENT TOTALS: PERCENT EXPENDED: 100	77,630.00 0.0 PERCENT E	77,630.00 EXPENDED AND ENC	77,630.00	.00	.00	.00	.00
105 Municipal Golf P							
190 Dept Of Public Re 195 Recreation Golf	ecreation						
2020 105 195 7100	151,920.00	151,920.00	117,175.04	34,744.96	.00	34,744.96	.00
2020 105 195 7200	4,662,740.00	5,012,740.00	4,793,315.58	219,424.42	14,475.79	204,948.63	.00
2020 105 195 7300	136,990.00	136,990.00	117,842.94	19,147.06	.00	19,147.06	.00
2020 105 195 7400	411,380.00	61,380.00	40,504.29	20,875.71	10,323.94	10,551.77	.00
2020 105 195 7500	52,730.00	52,730.00	26,347.13	26,382.87	.00	26,382.87	.00
2020 105 195 7700	40,630.00	40,630.00	40,625.00	5.00	.00	5.00	.00
DIVISION TOTALS:	5,456,390.00	5,456,390.00	5,135,809.98	320,580.02	24,799.73	295,780.29	.00
199 Recreation Admin	istration						
2020 105 199 7100	60,130.00	60,130.00	60,130.00	.00	.00	.00	.00
2020 105 199 7500	20,100.00	20,100.00	19,980.00	120.00	.00	120.00	.00
DIVISION TOTALS:	80,230.00	80,230.00	80,110.00	120.00	.00	120.00	.00
DEPARTMENT TOTALS:	5,536,620.00	5,536,620.00	5,215,919.98	320,700.02	24,799.73	295,900.29	.00
PERCENT EXPENDED: 94	4.2 PERCENT E	EXPENDED AND ENC	UMBERED:		94.7		
910 Employee Benefits							
919 Public Employee 2		200.00	04 55	005.05	0.0	005.05	0.0
2020 105 919 7500	300.00	300.00	94.75	205.25	.00	205.25	.00
DIVISION TOTALS:	300.00	300.00	94.75	205.25	.00	205.25	.00
DEPARTMENT TOTALS: PERCENT EXPENDED: 33	300.00	300.00	94.75	205.25	.00	205.25	.00
		EXPENDED AND ENC	UMBERED:		31.6		
920 Employee Benefits 921 Workers' Comp Ins							
2020 105 921 7500	4,560.00	4,560.00	2,332.32	2,227.68	.00	2,227.68	.00
DIVISION TOTALS:	4,560.00	4,560.00	2,332.32	2,227.68	.00	2,227.68	.00
DEPARTMENT TOTALS:	4,560.00	4,560.00	2,332.32	2,227.68	.00	2,227.68	.00
PERCENT EXPENDED: 5		XPENDED AND ENC		_,	51.1	_,	
940 Govt'Al & Prof'Al							
944 General Fund Over 2020 105 944 7200	rhead 19,280.00	19,280.00	14,437.15	4,842.85	.00	4,842.85	.00
DIVISION TOTALS:	19,280.00	19,280.00	14,437.15	4,842.85	.00	4,842.85	.00
DEPARTMENT TOTALS:	19,280.00	19,280.00	14,437.15	4,842.85	.00	4,842.85	.00
PERCENT EXPENDED: 74	4.9 PERCENT E	EXPENDED AND ENC	UMBERED:		74.9		

RUN DATE: 08/04/2020

RUN TIME: 13.41.52

CITY OF CINCINNATI - DEPARTMENT OF FINANCE

DIVISION OF ACCOUNTS AND AUDITS

STATEMENT OF BALANCES APPROPRIATED FUNDS AS OF 06 / 30 / 2020

PGM ID: CFSFA104 PAGE: 50

FY FND AGY OBJT A	ORIGINAL UTHORIZATION	ADJUSTED AUTHORIZATION	EXPENDITURES AMOUNT	UNEXPENDED BALANCE	ENCUMBRANCE AMOUNT	UNENCUMBERED BALANCE	PRE-ENCUMBERED AMOUNT
107 Stormwater Manages 100 Office Of The City 104 Office Of Environm 2020 107 104 7200 DIVISION TOTALS:	Manager	es 893,500.00 893,500.00	841,466.67 841,466.67	52,033.33 52,033.33	52,033.33 52,033.33	.00	.00 .00
DEPARTMENT TOTALS: PERCENT EXPENDED: 94	843,150.00	893,500.00 EXPENDED AND ENC	841,466.67	52,033.33	52,033.33 100.0	.00	.00
190 Dept Of Public Rec							
194 Recreation Mainten 2020 107 194 7100 2020 107 194 7500 DIVISION TOTALS:	ance 767,360.00 275,770.00 1,043,130.00	767,360.00 275,770.00 1,043,130.00	767,360.00 275,770.00 1,043,130.00	.00 .00 .00	.00 .00 .00	.00 .00 .00	.00 .00 .00
DEPARTMENT TOTALS: PERCENT EXPENDED: 100.	1,043,130.00 0 PERCENT E	1,043,130.00 EXPENDED AND ENC	1,043,130.00 UMBERED:	.00	.00 100.0	.00	.00
200 Department Of Park, 202 Parks, Operations		rmt					
	1,295,240.00 15,950.00	1,295,240.00 15,950.00	1,263,849.41 8,222.58	31,390.59 7,727.42	.00 3,242.63	31,390.59 4,484.79	.00
2020 107 202 7500	628,200.00	628,200.00	611,343.51	16,856.49	.00	16,856.49	.00
DIVISION TOTALS:	1,939,390.00	1,939,390.00	1,883,415.50	55,974.50	3,242.63	52,731.87	.00
DEPARTMENT TOTALS: PERCENT EXPENDED: 97.	1,939,390.00 1 PERCENT E	1,939,390.00 XPENDED AND ENC	1,883,415.50 UMBERED:	55,974.50	3,242.63 97.3	52,731.87	.00
250 Dept Of Public Ser							
253 Div Of Neighborhoo 2020 107 253 7100	3,967,490.00	3,967,490.00	3,873,327.43	94,162.57	.00	94,162.57	.00
	2,448,140.00	2,328,054.00	1,905,043.39	423,010.61	399,518.69	23,491.92	.00
2020 107 253 7300	138,550.00	407,536.00	384,934.80	22,601.20	7,468.82	15,132.38	.00
2020 107 253 7400	227,950.00	79,050.00	71,399.25	7,650.75	1,046.61	6,604.14	.00
2020 107 253 7500 1 2020 107 253 7600	1,386,390.00	1,386,390.00	1,369,579.65	16,810.35 76,191.83	.00 73,079.04	16,810.35	.00
	76,400.00 8,244,920.00	76,400.00 8,244,920.00	208.17 7,604,492.69	640,427.31	481,113.16	3,112.79 159,314.15	.00
DEPARTMENT TOTALS: PERCENT EXPENDED: 92.	8,244,920.00 2 PERCENT E	8,244,920.00 EXPENDED AND ENC	7,604,492.69	640,427.31	481,113.16 98.1	159,314.15	.00
	2 121(021(1 2				50.2		
310 Open 311 Stormwater Managem	ent Utility						
	2,809,120.00	2,759,120.00	2,473,108.95	286,011.05	55,000.00	231,011.05	.00
2020 107 311 7200	4,426,230.00	4,726,230.00	3,722,781.76	1,003,448.24	823,135.89	180,312.35	.00
2020 107 311 7300	261,250.00	261,250.00	152,102.36	109,147.64	13,208.87	95,938.77	.00
2020 107 311 7400	861,850.00	501,850.00	366,328.63	135,521.37	26,372.13	109,149.24	.00
	1,063,880.00	1,063,880.00	914,811.69	149,068.31	.00	149,068.31	.00
2020 107 311 7600 2020 107 311 7700	225,000.00 1,216,400.00	335,000.00 1,216,400.00	92,728.84 1,079,793.89	242,271.16 136,606.11	49,940.00 .00	192,331.16 136,606.11	.00
	0,863,730.00	10,863,730.00	8,801,656.12	2,062,073.88	967,656.89	1,094,416.99	.00
DEPARTMENT TOTALS: 1 PERCENT EXPENDED: 81.		10,863,730.00 EXPENDED AND ENC	8,801,656.12 UMBERED:	2,062,073.88	967,656.89 89.9	1,094,416.99	.00

CITY OF CINCINNATI - DEPARTMENT OF FINANCE

DIVISION OF ACCOUNTS AND AUDITS STATEMENT OF BALANCES

STATEMENT OF BALANCES APPROPRIATED FUNDS

PGM ID: CFSFA104 PAGE: 51

ΛC	$\cap \mathbb{F}$	06	/ 30	/	2020	
AS	Or	00	/ 30	/	2020	

ORIGINAL FY FND AGY OBJT AUTHORIZATION	ADJUSTED AUTHORIZATION	EXPENDITURES AMOUNT	UNEXPENDED BALANCE	ENCUMBRANCE AMOUNT	UNENCUMBERED BALANCE	PRE-ENCUMBERED AMOUNT
910 Employee Benefits						
911 Contribution To City Pension		0.500.00	2.1		0.5	
2020 107 911 7700 8,530.00 DIVISION TOTALS: 8,530.00	8,530.00 8,530.00	8,529.09 8,529.09	.91 .91	.00 .00	.91 .91	.00 .00
919 Public Employee Assistance						
2020 107 919 7500 7,000.00	7,000.00	5,051.23	1,948.77	.00	1,948.77	.00
DIVISION TOTALS: 7,000.00	7,000.00	5,051.23	1,948.77	.00	1,948.77	.00
DEPARTMENT TOTALS: 15,530.00 PERCENT EXPENDED: 87.4 PERCENT 1	15,530.00 EXPENDED AND ENC	13,580.32 UMBERED:	1,949.68	.00 87.4	1,949.68	.00
920 Employee Benefits (Cont) 921 Workers' Comp Insurance						
2020 107 921 7500 45,490.00	45,490.00	45,490.00	.00	.00	.00	.00
DIVISION TOTALS: 45,490.00	45,490.00	45,490.00	.00	.00	.00	.00
DEPARTMENT TOTALS: 45,490.00 PERCENT EXPENDED: 100.0 PERCENT 1	45,490.00 EXPENDED AND ENC	45,490.00 UMBERED:	.00	.00	.00	.00
940 Govt'Al & Prof'Al Services						
944 General Fund Overhead 2020 107 944 7200 791,770.00	791,770.00	753,429.37	38,340.63	.00	38,340.63	.00
DIVISION TOTALS: 791,770.00	791,770.00	753,429.37	38,340.63	.00	38,340.63	.00
DEPARTMENT TOTALS: 791,770.00 PERCENT EXPENDED: 95.2 PERCENT 1	791,770.00 EXPENDED AND ENC	753,429.37 UMBERED:	38,340.63	.00 95.2	38,340.63	.00
151 Bond Retirement - City FUND 130 Department Of Finance 131 Finance, Office Of Director 2020 151 131 7100 26,800.00 2020 151 131 7500 8,490.00	26,800.00 8,490.00	26,800.00 8,490.00	.00	.00	.00	.00
DIVISION TOTALS: 35,290.00	35,290.00	35,290.00	.00	.00	.00	.00
134 Finance, Treasury 2020 151 134 7100 277,980.00	277,980.00	215,009.03	62,970.97	.00	62,970.97	.00
2020 151 134 7200 3,211,460.00 2020 151 134 7300 18,330.00	3,211,460.00 18,330.00	1,821,201.60	1,390,258.40	208,724.49 3,648.03	1,181,533.91 14,681.97	.00
2020 151 134 7400 157,220.00	157,220.00	769.00	156,451.00	.00	156,451.00	.00
2020 151 134 7500 85,470.00 2020 151 134 7700 125,429,340.00	85,470.00 125,429,340.00	76,096.25 76,661,681.05	9,373.75 48,767,658.95	.00	9,373.75 48,767,658.95	.00
DIVISION TOTALS: 129,179,800.00	129,179,800.00	78,774,756.93	50,405,043.07	212,372.52	50,192,670.55	.00
DEPARTMENT TOTALS: 129,215,090.00 PERCENT EXPENDED: 61.0 PERCENT I			50,405,043.07	212,372.52 61.2	50,192,670.55	.00
910 Employee Benefits						
919 Public Employee Assistance	200 00	0.0	200 00	0.0	200 00	0.0
2020 151 919 7500 300.00 DIVISION TOTALS: 300.00	300.00 300.00	.00 .00	300.00 300.00	.00 .00	300.00 300.00	.00 .00
DEPARTMENT TOTALS: 300.00 PERCENT EXPENDED: .0 PERCENT 1	300.00 EXPENDED AND ENC	.00 UMBERED:	300.00	.00	300.00	.00

RUN DATE: 08/04/2020

RUN TIME: 13.41.52

CITY OF CINCINNATI - DEPARTMENT OF FINANCE

DIVISION OF ACCOUNTS AND AUDITS STATEMENT OF BALANCES

STATEMENT OF BALANCES APPROPRIATED FUNDS

AS OF 06 / 30 / 2020

PGM ID: CFSFA104

FY FND AGY OBJT	ORIGINAL AUTHORIZATION	ADJUSTED AUTHORIZATION	EXPENDITURES AMOUNT	UNEXPENDED BALANCE	ENCUMBRANCE AMOUNT	UNENCUMBERED BALANCE	PRE-ENCUMBERED AMOUNT
920 Employee Benefit							
921 Workers' Comp In 2020 151 921 7500	surance 5,160.00	5,160.00	3,503.08	1,656.92	.00	1,656.92	.00
DIVISION TOTALS:	5,160.00	5,160.00	3,503.08	1,656.92	.00	1,656.92	
DEPARTMENT TOTALS: PERCENT EXPENDED: 6	5,160.00 7.9 PERCENT E	5,160.00 XPENDED AND ENC	3,503.08 UMBERED:	1,656.92	.00	1,656.92	.00
301 Street Const Ma	intenance & Rep	FUND					
200 Department Of Pa 202 Parks, Operation	rks						
2020 301 202 7100	221,130.00	221,130.00	126,364.78	94,765.22	.00	94,765.22	.00
2020 301 202 7200	23,670.00	23,670.00	13,791.18	9,878.82	6,415.50	3,463.32	.00
2020 301 202 7300	93,920.00	89,320.00	52,155.40	37,164.60	36,495.98	668.62	.00
2020 301 202 7400	1,000.00	5,600.00	5,600.00	.00	.00	.00	.00
2020 301 202 7500	52,400.00	52,400.00	43,352.12	9,047.88	.00	9,047.88	.00
DIVISION TOTALS:	392,120.00	392,120.00	241,263.48	150,856.52	42,911.48	107,945.04	.00
DEPARTMENT TOTALS: PERCENT EXPENDED: 6	392,120.00	392,120.00 XPENDED AND ENC	241,263.48	150,856.52	42,911.48 72.5	107,945.04	.00
		AFENDED AND ENC	OMDERED:		72.5		
230 Dept Of Transpor 239 Division Of Traf							
2020 301 239 7100	.00	129,291.00	30,861.46	98,429.54	.00	98,429.54	.00
2020 301 239 7200	475,000.00	884,139.00	447,840.06	436,298.94	436,241.62	57.32	.00
2020 301 239 7300	.00	588,321.00	415,963.68	172,357.32	158,065.37	14,291.95	.00
2020 301 239 7400	.00	101,144.00	55,993.14	45,150.86	22,006.86	23,144.00	.00
2020 301 239 7500	.00	164,228.00	60,033.45	104,194.55	.00	104,194.55	.00
2020 301 239 7600	.00	125,000.00	.00	125,000.00	102,974.40	22,025.60	.00
DIVISION TOTALS:	475,000.00	1,992,123.00	1,010,691.79	981,431.21	719,288.25	262,142.96	.00
DEPARTMENT TOTALS: PERCENT EXPENDED: 5	475,000.00 0.7 PERCENT E	1,992,123.00 XPENDED AND ENC	1,010,691.79 UMBERED:	981,431.21	719,288.25 86.8	262,142.96	.00
			, , , , , , , , , , , , , , , , , , ,				
250 Dept Of Public S 252 Traffic And Road							
2020 301 252 7100	4,322,820.00	3,456,589.00	3,379,808.51	76,780.49	.00	76,780.49	.00
2020 301 252 7200	1,793,160.00	1,657,190.00	1,495,911.73	161,278.27	158,045.03	3,233.24	.00
2020 301 252 7300	2,544,160.00	1,516,880.00	659,485.19	857,394.81	133,904.82	723,489.99	.00
2020 301 252 7400	97,360.00	86,636.00	43,384.02	43,251.98	13,305.65	29,946.33	.00
2020 301 252 7500	1,983,080.00	1,656,162.00	1,609,221.71	46,940.29	.00	46,940.29	.00
2020 301 252 7600	18,570.00	18,570.00	10,000.00	8,570.00	.00	8,570.00	.00
DIVISION TOTALS:	10,759,150.00	8,392,027.00	7,197,811.16	1,194,215.84	305,255.50	888,960.34	.00
253 Div Of Neighborh		0 070 000 00	0 000 174 54	100 005 46	0.0	100 005 46	0.0
2020 301 253 7100	2,220,000.00	2,270,000.00	2,080,174.54	189,825.46	.00	189,825.46	.00
2020 301 253 7200 2020 301 253 7300	655,770.00	1,455,770.00	1,134,495.78	321,274.22	55,240.25	266,033.97	.00
	185,710.00 33,710.00	185,710.00 33,710.00	101,926.37	83,783.63	7,309.26 221.10	76,474.37 14,946.16	.00
2020 301 253 7400 2020 301 253 7500	1,000,460.00	1,000,460.00	18,542.74 845,094.10	15,167.26 155,365.90	.00	155,365.90	.00
DIVISION TOTALS:	4,095,650.00	4,945,650.00	4,180,233.53	765,416.47	62,770.61	702,645.86	.00
DEPARTMENT TOTALS:	14,854,800.00	13,337,677.00	11,378,044.69	1,959,632.31	368,026.11	1,591,606.20	.00
		XPENDED AND ENC		, ,	88.1	, ,	

RUN DATE: 08/04/2020

RUN TIME: 13.41.52

CITY OF CINCINNATI - DEPARTMENT OF FINANCE

PGM ID: CFSFA104

PAGE: 53

DIVISION OF ACCOUNTS AND AUDITS STATEMENT OF BALANCES

APPROPRIATED FUNDS
AS OF 06 / 30 / 2020

Page			Ab Or	00 / 30 / 2020				
919 Public Employee Assistance 2020 301 919 7500 7,500.00 7,696.00 7,500.00 196.00 .00 196.00 .00 DIVISION TOTALS: 7,500.00 7,696.00 7,500.00 196.00 .00 196.00 .00 DEPARTMENT TOTALS: 7,500.00 7,696.00 7,500.00 196.00 97.5 .00 196.00 .00 DEPARTMENT TOTALS: 7,500.00 7,696.00 7,500.00 196.00 97.5 .00 196.00 .00 DEPARTMENT EXPENDED: 97.5 PERCENT EXPENDED AND ENCUMBERED: 920 Employee Benefits (Cont) 921 Morkers' Comp Insurance 2020 301 921 7500 113,820.00 113,820.00 89,443.34 24,376.66 .00 24,376.66 .00 DIVISION TOTALS: 113,820.00 113,820.00 89,443.34 24,376.66 .00 24,376.66 .00 DEPARTMENT TOTALS: 113,820.00 113,820.00 89,443.34 24,376.66 .00 24,376.66 .00 DEPARTMENT TOTALS: 113,820.00 113,820.00 89,443.34 24,376.66 .00 24,376.66 .00 DEPARTMENT TOTALS: 113,820.00 882,130.00 89,443.34 24,376.66 .00 24,376.66 .00 DEPARTMENT TOTALS: 82,130.00 882,130.00 882,130.00 .00 .00 .00 .00 .00 DEPARTMENT SOURCE SEVEN SEVE	FY FND AGY OBJT							
196.00 1								
DEPARTMENT TOTALS: 7,500.00 7,696.00 7,500.00 196.00 97.5 .00 196.00 .00 DEPARTMENT TOTALS: 7,500.00 7,696.00 7,500.00 196.00 97.5 .00 196.00 .00 PERCENT EXPENDED: 97.5 PERCENT EXPENDED AND ENCUMBERED: 97.5 PERCENT EXPENDED 97.5 PERCENT EXP			7 (06 00	7 500 00	106.00	0.0	106.00	0.0
### REPENDED: 97.5 PERCENT EXPENDED AND ENCUMBERED: 97.5 ### SQ1 Employee Benefits (Cont) ### SQ1 Morkers' Comp Insurance ### 2020 301 921 7500 113,820.00 113,820.00 89,443.34 24,376.66 .00 24,376.66 .00 ### DIVISION TOTALS: 113,820.00 113,820.00 89,443.34 24,376.66 .00 24,376.66 .00 ### DIVISION TOTALS: 113,820.00 113,820.00 89,443.34 24,376.66 .00 24,376.66 .00 ### DEPARTMENT TOTALS: 113,820.00 113,820.00 89,443.34 24,376.66 .00 24,376.66 .00 ### DEPARTMENT TOTALS: 113,820.00 113,820.00 89,443.34 24,376.66 .00 24,376.66 .00 ### DEPARTMENT TOTALS: 113,820.00 113,820.00 89,443.34 24,376.66 .00 24,376.66 .00 ### DIVISION TOTALS: 113,820.00 113,820.00 882,130.00 882,130.00 .00 .00 .00 .00 .00 ### DIVISION TOTALS: 882,130.00 882,130.00 882,130.00 .00 .00 .00 .00 .00 .00 ### DIVISION TOTALS: 882,130.00 882,130.00 882,130.00 .00 .00 .00 .00 .00 .00 ### DEPARTMENT TOTALS: 882,130.00 882,130.00 882,130.00 .00 .00 .00 .00 .00 .00 .00 ### DEPARTMENT TOTALS: 882,130.00 882,130.00 882,130.00 .00				,				
Morkers' Comp Insurance 2020 3010 921 7500					196.00		196.00	.00
2020 301 921 7500 113,820.00 113,820.00 89,443.34 24,376.66 .00 24,376.66 .00								
DIVISION TOTALS: 113,820.00 113,820.00 89,443.34 24,376.66 .00 24,376.66 .00			112 000 00	00 442 24	04 256 66	0.0	04 256 66	0.0
### PERCENT EXPENDED: 78.6 PERCENT EXPENDED AND ENCUMBERED: 78.6 302 Income Tax Infrastructure FUND 090 Enterprise Technology Solution 092 ETS-CAGIS 202 302 092 720000 882,130.00 882,130.000000000000 202 302 092 7400 882,130.00 882,130.00000000000000 202 302 092 7400 882,130.00 882,130.00000000000000 202 302 092 7400 882,130.00 882,130.00 882,130.000000000000 202 302 092 7400 PERCENT EXPENDED AND ENCUMBERED: 100.0 ### 100 Office Of The City Manager 102 Office Of Budget & Evaluation 2020 302 102 7100 140,670.00 140,670.00 113,917.66 26,752.3400 26,752.3400 2020 302 102 7200 4,030.00 4,030.00 421.50 3,608.5000 3,608.5000 2020 302 102 7300 1,100.00 1,100.0000 1,100.0000 1,100.0000 2020 302 102 7400 960.00 960.00 219.09 740.91 88.91 660.0000 2020 302 102 7500 48,880.00 48,880.00 42,155.73 6,724.2700 6,724.2700 2020 302 102 7500 48,880.00 48,880.00 42,155.73 6,724.2700 6,724.2700 2020 302 102 7500 48,880.00 195,640.00 156,713.98 38,926.02 80.91 38,845.1100 #### PERCENT EXPENDED: 80.1 PERCENT EXPENDED AND ENCUMBERED: #### 110 Department Of Law ### 111 Civi1 100 Department Of Law ### 111 Civi1 100 2020 302 111 7100 150.650.00 151,502.00 151,501.297100010001 2020 302 111 7300 390.00 390.00 390.0000 390.000000 2020 302 111 7300 390.00 390.00 390.000000000000 2020 302 111 7300 390.00 390.00 390.00000000000000 2020 302 111 7300 390.00 390.00 350.0000000000000000 2020 302 111 7300 390.00 390.00 350.00 .			•	•	•		,	
302 Income Tax Infrastructure FUND 090 Enterprise Technology Solution 092 ETS-CAGIS 2020 302 092 7200		•	•		24,376.66		24,376.66	.00
### PERCENT EXPENDED: 100.0 PERCENT EXPENDED AND ENCUMBERED: 100.0 100 Office Of The City Manager 102 Office Of Budget & Evaluation 2020 302 102 7100 140,670.00 140,670.00 113,917.66 26,752.34 .00 26,752.34 .00 2020 302 102 7200 4,030.00 4,030.00 421.50 3,608.50 .00 3,608.50 .00 2020 302 102 7300 1,100.00 1,100.00 .00 1,100.00 .00 1,100.00 .00 2020 302 102 7400 960.00 960.00 219.09 740.91 80.91 660.00 .00 2020 302 102 7500 48,880.00 48,880.00 42,155.73 6,724.27 .00 6,	090 Enterprise Techno. 092 ETS-CAGIS 2020 302 092 7200 2020 302 092 7400	.00 882,130.00	882,130.00 .00	.00	.00	.00	.00	.00
102 Office Of Budget & Evaluation 2020 302 102 7100 140,670.00 140,670.00 113,917.66 26,752.34 .00 26,752.34 .00 2020 302 102 7200 4,030.00 4,030.00 421.50 3,608.50 .00 3,608.50 .00 2020 302 102 7300 1,100.00 1,100.00 .00 1,100.00 .00 1,100.00 .00 2020 302 102 7400 960.00 960.00 219.09 740.91 80.91 660.00 .00 2020 302 102 7500 48,880.00 48,880.00 42,155.73 6,724.27 .00 6,724.27 .00 DIVISION TOTALS: 195,640.00 195,640.00 156,713.98 38,926.02 80.91 38,845.11 .00 DEPARTMENT TOTALS: 195,640.00 195,640.00 156,713.98 38,926.02 80.91 38,845.11 .00 DEPARTMENT TOTALS: 80.1 PERCENT EXPENDED AND ENCUMBERED: 80.1 110 Department Of Law 111 Civil 2020 302 111 7100 150,650.00 151,502.00 151,501.29 .71 .00 .71 .00 2020 302 111 7300 2,070.00 2,070.00 1,408.55 661.45 .00 661.45 .00 2020 302 111 7300 390.00 390.00 .00 390.00 .00 390.00 .00 2020 302 111 7400 950.00 950.00 950.00 .00 950.00 .00 5,426.97 .00 2020 302 111 7500 41,710.00 40,858.00 35,431.03 5,426.97 .00 5,426.97 .00					.00		.00	.00
2020 302 102 7100 140,670.00 140,670.00 113,917.66 26,752.34 .00 26,752.34 .00 2020 302 102 7200 4,030.00 4,030.00 421.50 3,608.50 .00 3,608.50 .00 2020 302 102 7300 1,100.00 1,100.00 .00 1,100.00 .00 1,100.00 .00 2020 302 102 7400 960.00 960.00 219.09 740.91 80.91 660.00 .00 2020 302 102 7500 48,880.00 48,880.00 42,155.73 6,724.27 .00 6,724.27 .00 DIVISION TOTALS: 195,640.00 195,640.00 156,713.98 38,926.02 80.91 38,845.11 .00 DEPARTMENT TOTALS: 195,640.00 195,640.00 156,713.98 38,926.02 80.91 38,845.11 .00 PERCENT EXPENDED: 80.1 PERCENT EXPENDED AND ENCUMBERED: 80.1 110 Department Of Law 111 Civil 2020 302 111 7100 150,650.00 151,502.00 151,501.29 .71 .00 .71 .00 2020 302 111 7200 2,070.00 2,070.00 1,408.55 661.45 .00 661.45 .00 2020 302 111 7300 390.00 390.00 .00 390.00 .00 390.00 .00 2020 302 111 7400 950.00 950.00 .950.00 .00 950.00 .00 2020 302 111 7500 41,710.00 40,858.00 35,431.03 5,426.97 .00 5,426.97 .00								
2020 302 102 7200			140 670 00	112 017 66	26 752 24	0.0	26 752 24	0.0
2020 302 102 7300								
2020 302 102 7400 960.00 960.00 219.09 740.91 80.91 660.00 .00 2020 302 102 7500 48,880.00 48,880.00 42,155.73 6,724.27 .00 6,724.27 .00 DIVISION TOTALS: 195,640.00 195,640.00 156,713.98 38,926.02 80.91 38,845.11 .00 PERCENT EXPENDED: 80.1 PERCENT EXPENDED AND ENCUMBERED: 80.1 110 Department Of Law 111 Civil 2020 302 111 7100 150,650.00 151,502.00 151,501.29 .71 .00 .71 .00 2020 302 111 7200 2,070.00 2,070.00 1,408.55 661.45 .00 661.45 .00 2020 302 111 7300 390.00 .90 .90 .90 .90 .90 .90 .90 .90 .9								
2020 302 102 7500								
DIVISION TOTALS: 195,640.00 195,640.00 156,713.98 38,926.02 80.91 38,845.11 .00 DEPARTMENT TOTALS: 195,640.00 195,640.00 156,713.98 38,926.02 80.91 38,845.11 .00 PERCENT EXPENDED: 80.1 PERCENT EXPENDED AND ENCUMBERED: 80.1 110 Department Of Law 111 Civil 2020 302 111 7100 150,650.00 151,502.00 151,501.29 .71 .00 .71 .00 2020 302 111 7200 2,070.00 2,070.00 1,408.55 661.45 .00 661.45 .00 2020 302 111 7300 390.00 390.00 .00 390.00 .00 390.00 .00 2020 302 111 7400 950.00 950.00 950.00 .00 950.00 .00 2020 302 111 7500 41,710.00 40,858.00 35,431.03 5,426.97 .00 5,426.97 .00								
PERCENT EXPENDED: 80.1 PERCENT EXPENDED AND ENCUMBERED: 80.1 110 Department Of Law 111 Civil 2020 302 111 7100 150,650.00 151,502.00 151,501.29 .71 .00 .71 .00 2020 302 111 7200 2,070.00 2,070.00 1,408.55 661.45 .00 661.45 .00 2020 302 111 7300 390.00 .00 390.00 .00 390.00 .00 2020 302 111 7400 950.00 950.00 950.00 .00 950.00 .00 2020 302 111 7500 41,710.00 40,858.00 35,431.03 5,426.97 .00 5,426.97 .00	DIVISION TOTALS:	195,640.00	195,640.00			80.91		.00
111 civil 2020 302 111 7100 150,650.00 151,502.00 151,501.29 .71 .00 .71 .00 2020 302 111 7200 2,070.00 2,070.00 1,408.55 661.45 .00 661.45 .00 2020 302 111 7300 390.00 390.00 .00 390.00 .00 390.00 .00 2020 302 111 7400 950.00 950.00 .00 950.00 .00 950.00 .00 2020 302 111 7500 41,710.00 40,858.00 35,431.03 5,426.97 .00 5,426.97 .00					38,926.02		38,845.11	.00
2020 302 111 7100 150,650.00 151,502.00 151,501.29 .71 .00 .71 .00 2020 302 111 7200 2,070.00 2,070.00 1,408.55 661.45 .00 661.45 .00 2020 302 111 7300 390.00 .00 390.00 .00 390.00 .00 2020 302 111 7400 950.00 950.00 .00 950.00 .00 2020 302 111 7500 41,710.00 40,858.00 35,431.03 5,426.97 .00 5,426.97 .00								
2020 302 111 7200 2,070.00 2,070.00 1,408.55 661.45 .00 661.45 .00 2020 302 111 7300 390.00 390.00 .00 390.00 .00 390.00 .00 2020 302 111 7400 950.00 950.00 .00 950.00 .00 950.00 .00 2020 302 111 7500 41,710.00 40,858.00 35,431.03 5,426.97 .00 5,426.97 .00		150 650 00	151 500 00	151 501 00	71	0.0	71	0.0
2020 302 111 7300 390.00 390.00 .00 390.00 .00 2020 302 111 7400 950.00 950.00 .00 950.00 .00 2020 302 111 7500 41,710.00 40,858.00 35,431.03 5,426.97 .00 5,426.97 .00								
2020 302 111 7400 950.00 950.00 .00 950.00 .00 2020 302 111 7500 41,710.00 40,858.00 35,431.03 5,426.97 .00 5,426.97 .00								
2020 302 111 7500 41,710.00 40,858.00 35,431.03 5,426.97 .00 5,426.97 .00								
	DIVISION TOTALS:		•	•	•		,	

302 113 RUN DATE: 08/04/2020

RUN TIME: 13.41.52

CITY OF CINCINNATI - DEPARTMENT OF FINANCE

DIVISION OF ACCOUNTS AND AUDITS

STATEMENT OF BALANCES APPROPRIATED FUNDS

AS OF 06 / 30 / 2020

PGM ID: CFSFA104

FY FND AGY OBJT	ORIGINAL AUTHORIZATION	ADJUSTED AUTHORIZATION	EXPENDITURES AMOUNT	UNEXPENDED BALANCE	ENCUMBRANCE AMOUNT	UNENCUMBERED E	PRE-ENCUMBERED AMOUNT
113 Real Estate 2020 302 113 7100 2020 302 113 7200 2020 302 113 7300 2020 302 113 7400 2020 302 113 7500 DIVISION TOTALS:	38,430.00 1,930.00 390.00 940.00 11,590.00 53,280.00	14,430.00 1,930.00 390.00 940.00 35,590.00 53,280.00	12,241.68 331.50 .00 .00 28,506.46 41,079.64	2,188.32 1,598.50 390.00 940.00 7,083.54 12,200.36	.00 .00 .00 .00	2,188.32 1,598.50 390.00 940.00 7,083.54 12,200.36	.00 .00 .00 .00 .00
DEPARTMENT TOTALS: PERCENT EXPENDED:	249,050.00 92.1 PERCENT E	249,050.00 EXPENDED AND ENC	229,420.51 UMBERED:	19,629.49	.00 92.1	19,629.49	.00
120 Department Of H 121 Department Of H	uman Resources						
2020 302 121 7100 2020 302 121 7500 DIVISION TOTALS:	313,910.00 138,990.00 452,900.00	318,580.00 134,320.00 452,900.00	318,579.06 123,643.91 442,222.9 7	.94 10,676.09 10,677.03	.00 .00 .00	.94 10,676.09 10,677.03	.00 .00 .00
DEPARTMENT TOTALS: PERCENT EXPENDED:	452,900.00 97.6 PERCENT I	452,900.00 EXPENDED AND ENC	442,222.97 UMBERED:	10,677.03	.00	10,677.03	.00
130 Department Of F. 133 Finance, Accoun. 2020 302 133 7100 2020 302 133 7200 2020 302 133 7500	ts & Audits 140,160.00 3,710.00 57,220.00	157,901.00 3,710.00 54,331.00	157,901.00 753.00 54,330.45	.00 2,957.00 .55 2,957.55	.00 .00 .00	.00 2,957.00 .55 2,957.55	.00
DIVISION TOTALS: 137 Finance, Purcha 2020 302 137 7500 DIVISION TOTALS:	201,090.00 sing 118,650.00 56,870.00 175,520.00	215,942.00 118,848.00 56,672.00 175,520.00	212,984.45 118,840.27 53,431.73 172,272.00	7.73 3,240.27 3,248.00	.00	7.73 3,240.27 3,248.00	.00 .00 .00
DEPARTMENT TOTALS: PERCENT EXPENDED:	376,610.00	391,462.00	385,256.45	6,205.55	.00	6,205.55	.00
190 Dept Of Public 1 194 Recreation Main: 2020 302 194 7200 2020 302 194 7300 2020 302 194 7500 DIVISION TOTALS:		556,320.00 40,677.00 138,223.00 250,010.00 985,230.00	543,284.39 13,249.09 105,715.78 242,007.14 904,256.40	13,035.61 27,427.91 32,507.22 8,002.86 80,973.60	.00 26,427.91 32,506.36 .00 58,934.2 7	13,035.61 1,000.00 .86 8,002.86 22,039.33	.00 .00 .00 .00
DEPARTMENT TOTALS: PERCENT EXPENDED:	985,230.00 91.8 PERCENT B	985,230.00 EXPENDED AND ENC	904,256.40 UMBERED:	80,973.60	58,934.27 97.8	22,039.33	.00
200 Department Of Po 202 Parks, Operation 2020 302 202 7100 2020 302 202 7300 2020 302 202 7400 2020 302 202 7500 DIVISION TOTALS:		7mt 1,213,092.00 6,500.00 5,000.00 530,188.00 1,754,780.00	1,213,087.71 .00 .00 497,734.70 1,710,822.41	4.29 6,500.00 5,000.00 32,453.30 43,957.59	.00 .00 .00 .00	4.29 6,500.00 5,000.00 32,453.30 43,957.59	.00 .00 .00 .00

RUN DATE: 08/04/2020

RUN TIME: 13.41.52

CITY OF CINCINNATI - DEPARTMENT OF FINANCE

DIVISION OF ACCOUNTS AND AUDITS

STATEMENT OF BALANCES APPROPRIATED FUNDS

AS OF 06 / 30 / 2020

PGM ID: CFSFA104

FY FND AGY OBJT	ORIGINAL AUTHORIZATION	ADJUSTED AUTHORIZATION	EXPENDITURES AMOUNT	UNEXPENDED BALANCE	ENCUMBRANCE AMOUNT	UNENCUMBERED BALANCE	PRE-ENCUMBERED AMOUNT
203 Parks, Adm & Pro	gram Services						
2020 302 203 7100	45,470.00	41,982.00	37,228.35	4,753.65	.00	4,753.65	.00
2020 302 203 7500	23,270.00	22,653.00	14,405.79	8,247.21	.00	8,247.21	.00
DIVISION TOTALS:	68,740.00	64,635.00	51,634.14	13,000.86	.00	13,000.86	.00
DEPARTMENT TOTALS: PERCENT EXPENDED: 9		1,819,415.00		56,958.45	.00	56,958.45	.00
FERCENT EXFERDED: 9	0.9 FERCENT E	AFENDED AND ENC	OMBERED.		30.3		
210 Dept Of Bldgs & . 211 Bldg & Inspectio							
2020 302 211 7100	43,580.00	43,580.00	35,432.19	8,147.81	.00	8,147.81	.00
2020 302 211 7100	18,790.00	18,790.00	9,328.35	9,461.65	.00	9,461.65	.00
DIVISION TOTALS:	62,370.00	62,370.00	44,760.54	17,609.46	.00	17,609.46	.00
DEPARTMENT TOTALS:	62,370.00	62,370.00	44,760.54	17,609.46	.00	17,609.46	.00
PERCENT EXPENDED: 7				_,,,,,,,,,,,,,,,,,,,,,,,,,,,,,,,,,,,,,,	71.8	2/ /002020	
230 Dept Of Transpor	tation & Engin						
231 Trans & Eng, Dir							
2020 302 231 7100	981,320.00	1,183,229.00	1,125,202.79	58,026.21	.00	58,026.21	.00
2020 302 231 7200	3,260.00	3,260.00	2,800.78	459.22	.00	459.22	.00
2020 302 231 7300	35,460.00	34,900.00	6,506.34	28,393.66	11,827.54	16,566.12	.00
2020 302 231 7400	.00	560.00	560.00	.00	.00	.00	.00
2020 302 231 7500 DIVISION TOTALS:	397,970.00 1,418,010.00	307,002.00 1,528,951.00	307,002.00 1,442,071.91	.00 86,879.09	.00 11,827.54	.00 75,051.55	.00 .00
DIVISION TOTALS:	1,410,010.00	1,520,951.00	1,442,0/1.91	00,0/9.09	11,02/.54	75,051.55	.00
232 Div Of Transport	ation Planning						
2020 302 232 7100	1,023,700.00	1,216,671.00	1,142,721.66	73,949.34	.00	73,949.34	.00
2020 302 232 7200	9,570.00	9,570.00	3,734.59	5,835.41	.00	5,835.41	.00
2020 302 232 7300	4,440.00	4,440.00	354.77	4,085.23	.00	4,085.23	.00
2020 302 232 7400	90.00	90.00	.00	90.00		90.00	.00
2020 302 232 7500	601,880.00	547,680.00	542,093.22	5,586.78	.00	5,586.78	.00
DIVISION TOTALS:	1,639,680.00	1,778,451.00	1,688,904.24	89,546.76	.00	89,546.76	.00
233 Division Of Engi	neering						
2020 302 233 7100	958,880.00	615,558.00	598,780.58	16,777.42	.00	16,777.42	.00
2020 302 233 7200	674,200.00	711,120.00	543,071.20	168,048.80	158,488.86	9,559.94	.00
2020 302 233 7300	98,760.00	49,760.00	47,516.83	2,243.17	1,511.16	732.01	.00
2020 302 233 7400	430.00	12,510.00	1,498.97	11,011.03	11,000.00	11.03	.00
2020 302 233 7500	284,050.00	352,175.00	298,646.40	53,528.60	.00	53,528.60	.00
DIVISION TOTALS:	2,016,320.00	1,741,123.00	1,489,513.98	251,609.02	171,000.02	80,609.00	.00
239 Division Of Traf							
2020 302 239 7100	1,223,190.00	2,563,436.00	2,493,049.14	70,386.86	.00	70,386.86	.00
2020 302 239 7200	151,220.00	175,675.00	171,192.83	4,482.17	4,420.00	62.17	.00
2020 302 239 7300	22,070.00	140,229.00	99,699.33	40,529.67	21,623.45	18,906.22	.00
2020 302 239 7400	10,700.00	11,850.00	2,717.13	9,132.87	882.87	8,250.00	.00
2020 302 239 7500 DIVISION TOTALS:	423,630.00	922,923.00	904,757.23	18,165.77	.00	18,165.77	.00 .00
DIVISION TOTALS:	1,830,810.00	3,814,113.00	3,671,415.66	142,697.34	26,926.32	115,771.02	.00
DEPARTMENT TOTALS:	6,904,820.00	8,862,638.00	8,291,905.79	570,732.21	209,753.88	360,978.33	.00
PERCENT EXPENDED: 9	3.6 PERCENT E	EXPENDED AND ENC	UMBERED:		95.9		

302 251 RUN DATE: 08/04/2020

RUN TIME: 13.41.52

CITY OF CINCINNATI - DEPARTMENT OF FINANCE

PGM ID: CFSFA104

PAGE: 56

DIVISION OF ACCOUNTS AND AUDITS STATEMENT OF BALANCES

APPROPRIATED FUNDS
AS OF 06 / 30 / 2020

				AS OF	06 / 30 / 2020				
FY FND	AGY	OBJT	ORIGINAL AUTHORIZATION	ADJUSTED AUTHORIZATION	EXPENDITURES AMOUNT	UNEXPENDED BALANCE	ENCUMBRANCE AMOUNT	UNENCUMBERED BALANCE	PRE-ENCUMBERED AMOUNT
250 Dept									
251 Offic				0.4 450 00	0				
2020 302			95,470.00	94,470.00	87,282.69	7,187.31	.00	7,187.31	.00
2020 302		7200	35,440.00	33,440.00	15,401.18	18,038.82		17,858.82	.00
2020 302			11,660.00	12,660.00	12,385.72	274.28	272.15	2.13	.00
2020 302			3,490.00	5,490.00 38,250.00	5,105.44	384.56	86.91	297.65	.00
2020 302			38,250.00		36,166.08	2,083.92	.00	2,083.92	.00
DIVISION	TOTAL	s:	184,310.00	184,310.00	156,341.11	27,968.89	539.06	27,429.83	.00
252 Traff	ic An	d Road	Operations						
2020 302	252	7100	1,762,630.00	497,706.00	476,140.65	21,565.35	.00	21,565.35	.00
2020 302	252	7200	248,320.00	156,835.00	143,509.99	13,325.01	12,415.16	909.85	.00
2020 302	252	7300	229,780.00	172,321.00	96,591.68	75,729.32	63,279.51	12,449.81	
2020 302	252	7400	1,150.00	6,330.00	4,660.41	1,669.59	.00	1,669.59	.00
2020 302			733,720.00	229,548.00	222,782.88	6,765.12	.00	6,765.12	.00
2020 302			12,160.00	12,160.00	.00	12,160.00		6,765.12 12,160.00	.00
DIVISION			2,987,760.00		943,685.61	131,214.39	75,694.67	55,519.72	.00
255 Div (of air	ur Fagi	lity Mgmt						
2020 302			1,604,650.00	1,569,650.00	1,550,470.38	19,179.62	.00	19,179.62	.00
2020 302		7200	857,380.00	908,280.00	796,988.56	111,291.44	106,414.94	4,876.50	.00
2020 302			240,790.00		265,243.79	25,746.21			.00
2020 302		7400	59,550.00	290,990.00 52,450.00	F2 227 F0	212 41		4,585.22 129.23	.00
2020 302			59,550.00	52,450.00	52,237.59	212.41	03.10	129.23	.00
				634,830.00	028,222.83	6,607.17 163,036.85	.00	6,607.17 35,377.74	.00
DIVISION	TOTAL	iS:	3,456,200.00	3,456,200.00	628,222.83 3,293,163.15	163,036.85	127,659.11	35,377.74	.00
DEPARTMEN	T TOT	ALS:	6,628,270.00	4,715,410.00	4,393,189.87			118,327.29	.00
PERCENT E	SXPEND	ED: 9	3.2 PERCENT E	XPENDED AND ENC	IMBERED:		97.5		
280	_								
281 Econo 2020 302			on 256,600.00	223,062.00	202,597.97	20,464.03	.00	20,464.03	.00
2020 302			88,640.00	79,913.00	79,909.88	3.12	.00	3.12	.00
DIVISION				302,975.00	282,507.85	20,467.15		20,467.15	
JIVISION	TOTAL	io:	345,240.00	302,975.00	282,507.85	20,407.15	.00	20,467.15	.00
DEPARTMEN PERCENT E			345,240.00 3.2 PERCENT E	302,975.00 EXPENDED AND ENC	282,507.85 IMBERED:	20,467.15	.00 93.2	20,467.15	.00
		enefit	s						
310 Emplo	vee R		~						
910 Emplo 919 Publi		loyee	Assistance						
	c Emp			14,000.00	13,829.47	170.53	.00	170.53	.00
919 Publi 2020 302	i c Emp 919	7500	Assistance 14,000.00 14,000.00	14,000.00 14,000.00	13,829.47 13,829.47	170.53 170.53	.00 .00	170.53 170.53	
919 Publi 2020 302 DIVISION	ic Emp 919 TOTAL	7500 .s:	14,000.00 14,000.00	,	13,829.47	170.53	.00	170.53	.00
919 Publi 2020 302 DIVISION DEPARTMEN	IC Emp 919 TOTAL	7500 S: 'ALS:	14,000.00 14,000.00 14,000.00	14,000.00	13,829.47 13,829.47		.00		.00
919 Publi 2020 302 DIVISION DEPARTMEN	IC Emp 919 TOTAL	7500 S: 'ALS:	14,000.00 14,000.00 14,000.00	,	13,829.47 13,829.47	170.53	.00	170.53	.00
919 Publi 2020 302 DIVISION DEPARTMEN PERCENT E	C Emp 919 TOTAL T TOT EXPEND	7500 S: ALS: DED: 9	14,000.00 14,000.00 14,000.00 8.8 PERCENT E	14,000.00	13,829.47 13,829.47	170.53	.00	170.53	.00
919 Publi 2020 302 DIVISION DEPARTMEN PERCENT E 920 Emplo 921 Worke	TOTAL TOTAL TYPEND Dyee Bers' C	7500 S: ALS: ED: 9 Senefit	14,000.00 14,000.00 14,000.00 8.8 PERCENT E s (Cont) surance	14,000.00 EXPENDED AND ENC	13,829.47 13,829.47 IMBERED:	170.53 170.53	.00	170.53 170.53	.00
919 Publi 2020 302 DIVISION DEPARTMEN PERCENT E 920 Emplo 921 Worke 2020 302	TOTAL TOTAL TYPEND Pyee Bers' C 921	7500 S: ALS: ED: 9 Senefit omp In 7500	14,000.00 14,000.00 14,000.00 8.8 PERCENT E s (Cont) surance	14,000.00	13,829.47 13,829.47	170.53	.00	170.53	.00

RUN DATE: 08/04/2020

RUN TIME: 13.41.52

CITY OF CINCINNATI - DEPARTMENT OF FINANCE

DIVISION OF ACCOUNTS AND AUDITS
STATEMENT OF BALANCES

PGM ID: CFSFA104

57

PAGE:

STATEMENT OF BALANCES
APPROPRIATED FUNDS
AS OF 06 / 30 / 2020

ORIGINAL ADJUSTED EXPENDITURES UNEXPENDED ENCUMBRANCE UNENCUMBERED PRE-ENCUMBERED FY FND AGY OBJT AUTHORIZATION AUTHORIZATION AMOUNT AMOUNT BALANCE BALANCE AMOUNT 924 Lump Sum Payment 2020 302 924 7100 200,000.00 400,000.00 400,000.00 .00 .00 .00 .00 DIVISION TOTALS: 200,000.00 400,000.00 400,000.00 .00 .00 .00 .00 DEPARTMENT TOTALS: 399,200.00 599,200.00 558,200.99 40,999.01 .00 40,999.01 .00 PERCENT EXPENDED: 93.2 PERCENT EXPENDED AND ENCUMBERED: 93.2 940 Govt'Al & Prof'Al Services 944 General Fund Overhead 2020 302 944 7200 1,059,190.00 1,059,190.00 990,217.50 68,972.50 .00 68,972.50 .00 DIVISION TOTALS: 1,059,190.00 1,059,190.00 990,217.50 68,972.50 .00 68,972.50 .00 DEPARTMENT TOTALS: 1,059,190.00 1,059,190.00 990,217.50 68,972.50 .00 68,972.50 .00 PERCENT EXPENDED: 93.5 PERCENT EXPENDED AND ENCUMBERED: 93.5 303 Parking Meter FUND 130 Department Of Finance 134 Finance, Treasury 4,400.00 4,400.00 4,400.00 2020 303 134 7100 .00 .00 . 00 .00 40,000.00 40,000.00 40,000.00 40,000.00 2020 303 134 7200 .00 .00 .00 2020 303 134 7500 1,930.00 1,930.00 1,930.00 .00 .00 .00 .00 DIVISION TOTALS: 46,330.00 46,330.00 6,330.00 40,000.00 .00 40,000.00 .00 DEPARTMENT TOTALS: 46,330.00 46,330.00 6,330.00 40,000.00 .00 40,000.00 .00 PERCENT EXPENDED: 13.7 PERCENT EXPENDED AND ENCUMBERED: 13.7 240 Dept. Of Enterprise Services 248 Div Of Parking Facilities 2020 303 248 7100 1,653,630.00 1,653,630.00 1,293,052.26 360,577.74 .00 360,577.74 .00 123,212.20 2020 303 248 7200 1,904,310.00 1,904,310.00 1,773,048.77 131,261.23 8,049.03 .00 131,740.00 131,740.00 88,875.15 42,864.85 24,906.33 17,958.52 2020 303 248 7300 .00 61,660.00 2020 303 248 7400 61,660.00 52,044.17 9,615.83 353.34 9,262.49 .00 695,770.00 695,770.00 2020 303 248 7500 599,621.06 .00 96,148.94 . 00 96,148.94 DIVISION TOTALS: 4,447,110.00 4,447,110.00 3,806,641.41 640,468.59 148,471.87 491,996.72 .00 4,447,110.00 4,447,110.00 3,806,641.41 640,468.59 148,471.87 491,996.72 -00 DEPARTMENT TOTALS: PERCENT EXPENDED: 85.6 PERCENT EXPENDED AND ENCUMBERED: 88.9 306 Municipal Motor Vehicle Lic Tx FUND 230 Dept Of Transportation & Engin 239 Division Of Traffic Engineer 2020 306 239 7100 .00 92,206.00 89,568.79 2,637.21 .00 2,637.21 .00 1,500.00 2020 306 239 7200 .00 711.93 788.07 .00 788.07 .00 .00 2020 306 239 7300 16,815.00 .00 16,815.00 .00 16,815.00 .00 2020 306 239 7500 .00 31,047.00 31,038.76 8.24 .00 8.24 .00 DIVISION TOTALS: .00 141,568.00 121,319.48 20,248.52 .00 20,248.52 .00 .00 DEPARTMENT TOTALS: 141,568.00 121,319.48 20,248.52 .00 20,248.52 .00 PERCENT EXPENDED: 85.7 PERCENT EXPENDED AND ENCUMBERED: 85.7

RUN DATE: 08/04/2020

RUN TIME: 13.41.52

CITY OF CINCINNATI - DEPARTMENT OF FINANCE

PGM ID: CFSFA104

58

PAGE:

DIVISION OF ACCOUNTS AND AUDITS
STATEMENT OF BALANCES

APPROPRIATED FUNDS
AS OF 06 / 30 / 2020

ORIGINAL ADJUSTED EXPENDITURES UNEXPENDED ENCUMBRANCE UNENCUMBERED PRE-ENCUMBERED FY FND AGY OBJT AUTHORIZATION AUTHORIZATION AMOUNT BALANCE AMOUNT BALANCE AMOUNT 250 Dept Of Public Services 252 Traffic And Road Operations 2020 306 252 7100 1,458,770.00 1,384,120.00 1,243,699.90 140,420.10 .00 140,420.10 .00 2020 306 252 7200 391,240.00 385,240.00 302,789.26 82,450.74 19,780.49 62,670.25 .00 2020 306 252 7300 1,015,220.00 978,465.00 657,095.92 321,369.08 5,793.12 315,575.96 .00 2020 306 252 7400 10,200.00 18,200.00 12,618.06 5,581.94 .00 5,581.94 .00 2020 306 252 7500 651,378.00 53,178.45 .00 683,600.00 598,199.55 53,178.45 .00 DIVISION TOTALS: 3,559,030.00 3,417,403.00 2,814,402.69 603,000.31 25,573.61 577,426.70 .00 DEPARTMENT TOTALS: 3,559,030.00 3,417,403.00 2,814,402.69 603,000.31 25,573.61 577,426.70 .00 PERCENT EXPENDED: 82.4 PERCENT EXPENDED AND ENCUMBERED: 83.1 910 Employee Benefits 919 Public Employee Assistance 2020 306 919 7500 1,800.00 1,859.00 1,800.00 59.00 .00 59.00 .00 DIVISION TOTALS: 1,800.00 1,859.00 1,800.00 59.00 .00 59.00 .00 DEPARTMENT TOTALS: 1,800,00 1.859.00 1,800.00 59.00 .00 59.00 .00 PERCENT EXPENDED: 96.8 PERCENT EXPENDED AND ENCUMBERED: 96.8 920 Employee Benefits (Cont) 921 Workers' Comp Insurance 2020 306 921 7500 29,220.00 21,889.68 7.330.32 .00 29,220.00 .00 7,330.32 DIVISION TOTALS: 29,220.00 29,220.00 21,889.68 7,330.32 .00 7,330.32 .00 21.889.68 7.330.32 DEPARTMENT TOTALS: 29,220,00 29,220,00 .00 7,330,32 .00 PERCENT EXPENDED: 74.9 PERCENT EXPENDED AND ENCUMBERED: 74.9 940 Govt'Al & Prof'Al Services 944 General Fund Overhead 2020 306 944 7200 131,760.00 131,760.00 131,760.00 .00 .00 .00 .00 DIVISION TOTALS: 131,760.00 131,760.00 131,760.00 .00 .00 .00 .00 131,760.00 131,760.00 131,760.00 .00 -00 .00 DEPARTMENT TOTALS: -00 PERCENT EXPENDED: 100.0 PERCENT EXPENDED AND ENCUMBERED: 100.0 318 Sawyer Point FUND 200 Department Of Parks 202 Parks, Operations & Facility Mgmt 2020 318 202 7100 491,950.00 483,351.00 474,489.07 8,861.93 .00 8,861.93 .00 2020 318 202 7200 525,410.00 525,410.00 115,355.29 410,054.71 58,402.56 351,652.15 .00 2020 318 202 7300 169,120.00 169,120.00 89,968.30 79,151.70 16,275.26 62,876.44 .00 44,580.00 56,791.00 2020 318 202 7400 12,979.48 43,811.52 22,377.38 21,434.14 .00 2020 318 202 7500 279,240.00 275,628.00 248,355.56 27,272.44 .00 27,272.44 .00 97,055.20 DIVISION TOTALS: 1,510,300.00 1,510,300.00 941,147.70 569,152.30 472,097.10 .00

941,147.70

569,152.30

97,055.20

68.7

472,097.10

.00

DEPARTMENT TOTALS:

1,510,300.00 1,510,300.00

PERCENT EXPENDED: 62.3 PERCENT EXPENDED AND ENCUMBERED:

318 919 RUN DATE: 08/04/2020

RUN TIME: 13.41.52

CITY OF CINCINNATI - DEPARTMENT OF FINANCE

DIVISION OF ACCOUNTS AND AUDITS

STATEMENT OF BALANCES APPROPRIATED FUNDS

AS OF 06 / 30 / 2020

PGM ID: CFSFA104

FY FND AGY OBJT	ORIGINAL AUTHORIZATION	ADJUSTED AUTHORIZATION	EXPENDITURES AMOUNT	UNEXPENDED BALANCE	ENCUMBRANCE AMOUNT	UNENCUMBERED BALANCE	PRE-ENCUMBERED AMOUNT
910 Employee Benefit							
919 Public Employee		400.00		050.00		050.00	
2020 318 919 7500	420.00	420.00	161.62	258.38	.00	258.38	.00
DIVISION TOTALS:	420.00	420.00	161.62	258.38	.00	258.38	.00
DEPARTMENT TOTALS: PERCENT EXPENDED: 3	420.00 8.5 PERCENT E	420.00 XPENDED AND ENC	161.62 UMBERED:	258.38	.00 38.5	258.38	.00
920 Employee Benefit 921 Workers' Comp In							
2020 318 921 7500	4,760.00	4,760.00	4,760.00	.00	.00	.00	.00
DIVISION TOTALS:	4,760.00	4,760.00	4,760.00	.00	.00	.00	.00
21122011 1011221	-	-	-				
DEPARTMENT TOTALS: PERCENT EXPENDED: 10	4,760.00 0.0 PERCENT E	4,760.00 XPENDED AND ENC	4,760.00 UMBERED:	.00	.00	.00	.00
940 Govt'Al & Prof'A 944 General Fund Ove							
2020 318 944 7200	61,160.00	61,160.00	38,542.25	22,617.75	.00	22,617.75	.00
DIVISION TOTALS:	61,160.00	61,160.00	38,542.25	22,617.75	.00	22,617.75	.00
	·	·	•	•		•	
DEPARTMENT TOTALS: PERCENT EXPENDED: 6	61,160.00 3.0 PERCENT E	61,160.00 XPENDED AND ENC	38,542.25	22,617.75	63.0	22,617.75	.00
323 Recreation Spec. 190 Dept Of Public Re		FUND					
191 Recreation West							
2020 323 191 7100	856,400.00	766,400.00	566,701.23	199,698.77	.00	199,698.77	.00
2020 323 191 7200	109,480.00	139,480.00	61,037.72	78,442.28	1,234.17	77,208.11	.00
2020 323 191 7300	66,270.00	65,770.00	41,840.31	23,929.69	972.03	22,957.66	.00
2020 323 191 7400	560.00	1,060.00	888.82	171.18	.00	171.18	.00
2020 323 191 7500	38,120.00	38,120.00	32,927.15	5,192.85	.00	5,192.85	.00
DIVISION TOTALS:	1,070,830.00	1,010,830.00	703,395.23	307,434.77	2,206.20	305,228.57	.00
192 Recreation East							
2020 323 192 7100	1,266,440.00	1,266,440.00	876,215.43	390,224.57	.00	390,224.57	.00
2020 323 192 7200	170,050.00	200,050.00	82,015.58	118,034.42	1,738.19	116,296.23	.00
2020 323 192 7300	67,810.00	67,810.00	41,186.92	26,623.08	1,593.28	25,029.80	.00
2020 323 192 7400	8,820.00	8,820.00	8,053.58	766.42	.00	766.42	.00
2020 323 192 7500	116,420.00	116,420.00	61,620.96	54,799.04	.00	54,799.04	.00
DIVISION TOTALS:	1,629,540.00	1,659,540.00	1,069,092.47	590,447.53	3,331.47	587,116.06	.00
193 Recreation Centra	•						
2020 323 193 7100	1,447,260.00	1,447,260.00	1,149,599.53	297,660.47	.00	297,660.47	.00
2020 323 193 7200	135,310.00	180,310.00	114,459.30	65,850.70	2,030.79	63,819.91	.00
2020 323 193 7300	89,490.00	89,490.00	76,424.92	13,065.08	1,815.50	11,249.58	.00
2020 323 193 7400 2020 323 193 7500	10,830.00 236,400.00	10,830.00 236,400.00	4,592.11 216,723.74	6,237.89 19,676.26	.00	6,237.89 19,676.26	.00
DIVISION TOTALS:	1,919,290.00	1,964,290.00	1,561,799.60	402,490.40	3,846.29	398,644.11	.00 .00
DIVIDION TOTALD:	1,313,230.00	1,304,230.00	1,301,799.00	402,430.40	3,040.23	330,044.11	.00

323 197 RUN DATE: 08/04/2020

RUN TIME: 13.41.52

CITY OF CINCINNATI - DEPARTMENT OF FINANCE

DIVISION OF ACCOUNTS AND AUDITS

STATEMENT OF BALANCES APPROPRIATED FUNDS

AS OF 06 / 30 / 2020

PGM ID: CFSFA104

FY FND	AGY	OBJT	ORIGINAL AUTHORIZATION	ADJUSTED AUTHORIZATION	EXPENDITURES AMOUNT	UNEXPENDED BALANCE	ENCUMBRANCE AMOUNT	UNENCUMBERED BALANCE	PRE-ENCUMBERED AMOUNT
197 Recre	ation	Athle	tics						
2020 323	197	7100	433,600.00	373,600.00	307,737.14	65,862.86	.00	65,862.86	.00
2020 323	197	7200	272,100.00	287,100.00	169,605.65	117,494.35	50,277.26	67,217.09	.00
2020 323	197	7300	182,040.00	181,640.00	84,283.47	97,356.53	8,080.89	89,275.64	.00
2020 323	197	7400	63,970.00	64,370.00	62,094.51	2,275.49	2,077.39	198.10	.00
2020 323	197	7500	36,360.00	36,360.00	30,387.35	5,972.65	.00	5,972.65	.00
DIVISION	TOTAL	s:	988,070.00	943,070.00	654,108.12	288,961.88	60,435.54	228,526.34	.00
.99 Recre	ation	Admin	istration						
2020 323	199	7100	69,700.00	72,700.00	71,880.55	819.45	.00	819.45	.00
2020 323	199	7200	32,580.00	9,080.00	5,845.86	3,234.14	3,200.00	34.14	.00
2020 323	199	7300	2,320.00	2,320.00	1,896.08	423.92	.00	423.92	.00
2020 323	199	7400	99,400.00	99,400.00	84,144.97	15,255.03	.00	15,255.03	.00
2020 323	199	7500	19,300.00	19,800.00	19,400.19	399.81	.00	399.81	.0
2020 323	199	7600	13,290.00	63,290.00	3,880.00	59,410.00	59,410.00	.00	.0
DIVISION			236,590.00	266,590.00	187,047.65	79,542.35	62,610.00	16,932.35	.0
EPARTMEN	т тот	ALS:	5,844,320.00	5,844,320.00	4,175,443.07	1,668,876.93	132,429.50	1,536,447.43	.00
PERCENT E				XPENDED AND ENC		, ,	73.7	, ,	
910 Emplo	wee R	enefit	a						
919 Publi	c Emp	loyee	Assistance						
2020 323	919	7500	4,500.00	4,500.00	2,990.54	1,509.46	.00	1,509.46	.00
DIVISION	TOTAL	s:	4,500.00	4,500.00	2,990.54	1,509.46	.00	1,509.46	.00
EPARTMEN	T TOT	ALS:	4,500.00	4,500.00	2,990.54	1,509.46	.00	1,509.46	.00
PERCENT E	XPEND	ED: 6	6.5 PERCENT E	EXPENDED AND ENC	UMBERED:		66.5		
920 Emplo									
921 Worke									
2020 323	921	7500	58,590.00	58,590.00	48,223.77	10,366.23	.00	10,366.23	.00
DIVISION	TOTAL	s:	58,590.00	58,590.00	48,223.77	10,366.23	.00	10,366.23	.00
DEPARTMEN	T TOT	ALS:	58,590.00	58,590.00	48,223.77	10,366.23	.00	10,366.23	.00
PERCENT E	XPEND	ED: 8	2.3 PERCENT E	XPENDED AND ENCU	JMBERED:		82.3		
940 Govrt !	Al &	Prof'A	l Services						
	al Fu	nd Ove	rhead						
944 Gener		7200	306,080.00	306,080.00	298,506.06	7,573.94	.00	7,573.94	.00
944 Gener 2020 323	944								
	944		306,080.00	306,080.00	298,506.06	7,573.94	.00	7,573.94	.0
944 Gener 2020 323	944 TOTAL	S:	306,080.00 306,080.00	306,080.00 306,080.00	298,506.06 298,506.06	7,573.94 7,573.94	.00	7,573.94 7,573.94	.0

RUN DATE: 08/04/2020

RUN TIME: 13.41.52

CITY OF CINCINNATI - DEPARTMENT OF FINANCE

DIVISION OF ACCOUNTS AND AUDITS

STATEMENT OF BALANCES APPROPRIATED FUNDS

AS OF 06 / 30 / 2020

PGM ID: CFSFA104

FY FND AGY OBJT	ORIGINAL AUTHORIZATION	ADJUSTED AUTHORIZATION	EXPENDITURES AMOUNT	UNEXPENDED BALANCE	ENCUMBRANCE AMOUNT	UNENCUMBERED BALANCE	PRE-ENCUMBERED AMOUNT
329 Cincinnati Rive	erfront Park FUI	VD					
200 Department Of Pa	arks						
202 Parks, Operation	ns & Facility Mg	gmt					
2020 329 202 7100	248,690.00	270,598.00	261,107.35	9,490.65	.00	9,490.65	.00
2020 329 202 7200	418,360.00	108,860.00	81,422.88	27,437.12	23,915.02	3,522.10	.00
2020 329 202 7300	200,000.00	123,125.00	71,308.95	51,816.05	46,941.17	4,874.88	.00
2020 329 202 7400	.00	357,816.00	349,114.36	8,701.64	760.00	7,941.64	.00
2020 329 202 7500	125,360.00	132,011.00	97,509.59	34,501.41	.00	34,501.41	.00
DIVISION TOTALS:	992,410.00	992,410.00	860,463.13	131,946.87	71,616.19	60,330.68	.00
DEPARTMENT TOTALS: PERCENT EXPENDED: 8	992,410.00 86.7 PERCENT 1	992,410.00 EXPENDED AND ENC	860,463.13 UMBERED:	131,946.87	71,616.19 93.9	60,330.68	.00
910 Employee Benefit	t <i>s</i>						
919 Public Employee							
2020 329 919 7500	.00	60.00	.00	60.00	.00	60.00	.00
DIVISION TOTALS:	.00	60.00	.00	60.00	.00	60.00	.00
DEPARTMENT TOTALS: PERCENT EXPENDED:	.00	60.00 EXPENDED AND ENC	.00 UMBERED:	60.00	.00	60.00	.00
			·				
920 Employee Benefit							
921 Workers' Comp II		2 060 00	602 60	0 176 20	0.0	0 176 20	0.0
2020 329 921 7500 DIVISION TOTALS:	2,860.00 2,860.00	2,860.00 2,860.00	683.68 683.68	2,176.32 2,176.32	.00 .00	2,176.32 2,176.32	.00 .00
DIVISION TOTALS:	2,800.00	2,800.00	083.08	2,170.32	.00	2,170.32	.00
DEPARTMENT TOTALS: PERCENT EXPENDED: 2	2,860.00 23.9 PERCENT 1	2,860.00 EXPENDED AND ENC	683.68 UMBERED:	2,176.32	.00 23.9	2,176.32	.00
940 Govt'Al & Prof'A	Al Services						
944 General Fund Ove							
2020 329 944 7200	18,550.00	18,550.00	4,231.97	14,318.03	.00	14,318.03	.00
DIVISION TOTALS:	18,550.00	18,550.00	4,231.97	14,318.03	.00	14,318.03	.00
DEPARTMENT TOTALS: PERCENT EXPENDED: 2	18,550.00	18,550.00 EXPENDED AND ENC	4,231.97	14,318.03	.00	14,318.03	.00
347 Hazard Abatemen	nt Fund FUND						
210 Dept Of Bldgs &							
212 Bldg & Inspection			100 104 27	050 705 60	0.0	050 705 60	2.2
2020 347 212 7100	130,390.00	378,890.00	128,184.37	250,705.63	.00	250,705.63	.00
2020 347 212 7200	847,700.00	847,700.00	18,000.23	829,699.77	169,768.82	659,930.95	.00
2020 347 212 7300 2020 347 212 7500	.00 55,520.00	46,600.00 55,520.00	.00 41,673.05	46,600.00 13,846.95	.00	46,600.00 13,846.95	.00
DIVISION TOTALS:	1,033,610.00	1,328,710.00	187,857.65	1,140,852.35	169,768.82	971,083.53	.00 .00
			-		-	-	
DEPARTMENT TOTALS: PERCENT EXPENDED:	1,033,610.00 14.1 PERCENT	1,328,710.00 EXPENDED AND ENC	187,857.65 UMBERED:	1,140,852.35	169,768.82 26.9	971,083.53	.00

RUN DATE: 08/04/2020

RUN TIME: 13.41.52

CITY OF CINCINNATI - DEPARTMENT OF FINANCE

DIVISION OF ACCOUNTS AND AUDITS

STATEMENT OF BALANCES APPROPRIATED FUNDS

AS OF 06 / 30 / 2020

PGM ID: CFSFA104

FY FND AGY OBJT	ORIGINAL AUTHORIZATION	ADJUSTED AUTHORIZATION	EXPENDITURES AMOUNT	UNEXPENDED BALANCE	ENCUMBRANCE AMOUNT	UNENCUMBERED BALANCE	PRE-ENCUMBERED AMOUNT
358 Bond Hill Rosela 160 Community Develor		on & Revitaliza	tion Operations i	FUND			
164 Division Of Commu							
2020 358 164 7400 DIVISION TOTALS:	200,000.00 200,000.00	200,000.00 200,000.00	122,140.36 122,140.36	77,859.64 77,859.64	27,859.64 27,859.64	50,000.00 50,000.00	.00 .00
DEPARTMENT TOTALS:	200,000.00	200,000.00	122,140.36	77,859.64	27,859.64	50,000.00	.00
PERCENT EXPENDED: 61	•	•	•	77,839.04	75.0	30,000.00	.00
364 911 Cell Phone E							
090 Enterprise Techno 091 Enterprise Techno							
2020 364 091 7200	20,000.00	39,000.00	38,990.84	9.16	.00	9.16	.00
2020 364 091 7300	86,440.00	140.00	.00	140.00	.00	140.00	.00
2020 364 091 7400	281,790.00	349,090.00	174,075.30	175,014.70	174,438.16	576.54	.00
OIVISION TOTALS:	388,230.00	388,230.00	213,066.14	175,163.86	174,438.16	725.70	.00
EPARTMENT TOTALS: PERCENT EXPENDED: 54	388,230.00	388,230.00 XPENDED AND ENC	213,066.14	175,163.86	174,438.16 99.8	725.70	.00
			,,,,,,,,,,,,,,,,,,,,,,,,,,,,,,,,,,,,,,,		2210		
100 Office Of The Cit 103 Emergency Communi							
2020 364 103 7100	720,000.00	587,000.00	585,985.08	1,014.92	.00	1,014.92	.00
020 364 103 7200	203,510.00	157,280.00	80,548.40	76,731.60	74,975.00	1,756.60	.00
020 364 103 7300	35,350.00	46,580.00	2,648.25	43,931.75	43,926.00	5.75	.00
020 364 103 7400	.00	35,000.00	34,999.00	1.00	.00	1.00	.00
020 364 103 7500	.00	133,000.00	131,312.51	1,687.49	.00	1,687.49	.00
IVISION TOTALS:	958,860.00	958,860.00	835,493.24	123,366.76	118,901.00	4,465.76	.00
EPARTMENT TOTALS:	958,860.00	958,860.00	835,493.24	123,366.76	118,901.00	4,465.76	.00
ERCENT EXPENDED: 87	7.1 PERCENT E	XPENDED AND ENC	JMBERED:		99.5		
377 Citizen Safety F	TUND						
250 Dept Of Public Se	ervices						
/5 { 137 NAIGHE	ood Operations						.00
2020 377 253 7200	50,500.00 50,500.00	50,500.00 50,500.00	10,575.56 10,575.56	39,924.44 39,924.44	39,924.44 39,924.44	.00 .00	
2020 377 253 7200 DIVISION TOTALS:	50,500.00	50,500.00	10,575.56	39,924.44	39,924.44	.00	.00
2020 377 253 7200 DIVISION TOTALS: DEPARTMENT TOTALS: PERCENT EXPENDED: 20	50,500.00 50,500.00	50,500.00 50,500.00	10,575.56 10,575.56	39,924.44 39,924.44			
2020 377 253 7200 DIVISION TOTALS: DEPARTMENT TOTALS: PERCENT EXPENDED: 20	50,500.00 50,500.00 0.9 PERCENT E	50,500.00 50,500.00	10,575.56 10,575.56	39,924.44 39,924.44	39,924.44 39,924.44	.00	.00
2020 377 253 7200 DIVISION TOTALS: DEPARTMENT TOTALS: PERCENT EXPENDED: 20 395 Community Health 260 Department Of Puk	50,500.00 50,500.00 0.9 PERCENT E	50,500.00 50,500.00	10,575.56 10,575.56	39,924.44 39,924.44	39,924.44 39,924.44	.00	.00
2020 377 253 7200 DIVISION TOTALS: DEPARTMENT TOTALS: PERCENT EXPENDED: 20 395 Community Health 260 Department Of Pub 264 Primary Health Ca	50,500.00 50,500.00 0.9 PERCENT E 1 Center FUND blic Health hre - S.P.	50,500.00 50,500.00 XPENDED AND ENCO	10,575.56 10,575.56 JMBERED:	39,924.44 39,924.44	39,924.44 39,924.44 100.0	.00	.00
2020 377 253 7200 DIVISION TOTALS: DEPARTMENT TOTALS: DERCENT EXPENDED: 20 395 Community Health 260 Department Of Puk 264 Primary Health Ca 2020 395 264 7100	50,500.00 50,500.00 0.9 PERCENT E in Center FUND colic Health are - S.P. 418,630.00	50,500.00 50,500.00 XPENDED AND ENCO 418,630.00	10,575.56 10,575.56 UMBERED: 328,765.01	39,924.44 39,924.44 89,864.99	39,924.44 39,924.44 100.0	.00 .00	.00
2020 377 253 7200 DIVISION TOTALS: DEPARTMENT TOTALS: ERCENT EXPENDED: 20 DEPARTMENT TOTALS: DEPARTMENT Health DEPARTMENT Health Ca	50,500.00 50,500.00 0.9 PERCENT E 1 Center FUND blic Health hre - S.P.	50,500.00 50,500.00 XPENDED AND ENCO	10,575.56 10,575.56 JMBERED:	39,924.44 39,924.44	39,924.44 39,924.44 100.0	.00	.00
1020 377 253 7200 DIVISION TOTALS: DEPARTMENT TOTALS: DEPARTMENT TOTALS: DEPARTMENT TOTALS: DEPARTMENT TOTALS: 195 Community Health 160 Department of Pulk 164 Primary Health Ca 1020 395 264 7100 1020 395 264 7200	50,500.00 50,500.00 0.9 PERCENT E 1 Center FUND colic Health are - S.P. 418,630.00 710.00	50,500.00 50,500.00 XPENDED AND ENCO 418,630.00 710.00	10,575.56 10,575.56 JMBERED: 328,765.01 692.02	39,924.44 39,924.44 89,864.99 17.98	39,924.44 39,924.44 100.0	.00 .00 89,864.99 17.98	.00

RUN DATE: 08/04/2020

RUN TIME: 13.41.52

CITY OF CINCINNATI - DEPARTMENT OF FINANCE

DIVISION OF ACCOUNTS AND AUDITS

STATEMENT OF BALANCES APPROPRIATED FUNDS

AS OF 06 / 30 / 2020

PGM ID: CFSFA104

FY FND AGY OBJT	ORIGINAL AUTHORIZATION	ADJUSTED AUTHORIZATION	EXPENDITURES AMOUNT	UNEXPENDED BALANCE	ENCUMBRANCE AMOUNT	UNENCUMBERED BALANCE	PRE-ENCUMBERED AMOUNT
265 Primary Health C	laro - H C						
2020 395 265 7100 2020 395 265 7200 2020 395 265 7300 2020 395 265 7400	7,199,410.00 2,369,620.00 2,034,490.00 1,003,500.00	6,686,761.00 3,472,655.00 1,548,490.00 1,123,000.00	6,175,994.18 3,068,008.70 1,348,959.93 1,067,674.01	510,766.82 404,646.30 199,530.07 55,325.99	.00 374,835.99 192,948.39 47,307.26	510,766.82 29,810.31 6,581.68 8,018.73	.00 .00 .00
2020 395 265 7500	3,016,490.00	2,725,929.00	2,419,350.02	306,578.98	.00	306,578.98	.00 .00
DIVISION TOTALS:	15,623,510.00	15,556,835.00	14,079,986.84	1,476,848.16	615,091.64	861,756.52	.00
266 School & Adolesc	ent Health						
2020 395 266 7100	4,982,010.00	4,481,170.00	3,869,944.62	611,225.38	.00	611,225.38	.00
2020 395 266 7200 2020 395 266 7300	78,120.00 143,430.00	395,220.00	342,003.49	53,216.51	42,603.54	10,612.97	.00
2020 395 266 7300	75,960.00	302,330.00 189,960.00	201,592.62 174,883.83	100,737.38 15,076.17	81,856.82 8,803.15	18,880.56 6,273.02	.00
2020 395 266 7400	1,913,230.00	1,890,230.00	1,589,982.51	300,247.49	.00	300,247.49	.00
DIVISION TOTALS:	7,192,750.00	7,258,910.00	6,178,407.07	1,080,502.93	133,263.51	947,239.42	.00
	,,132,,30.00	,,230,310.00	0,2,0,10,10,	1,000,302.33	100,100.01	J17 /233 · 12	
DEPARTMENT TOTALS: PERCENT EXPENDED: 8	23,381,920.00 8.5 PERCENT E	23,381,405.00 EXPENDED AND ENC		2,685,555.10	748,791.93 91.7	1,936,763.17	.00
910 Employee Benefit	s						
919 Public Employee	Assistance						
2020 395 919 7500	12,000.00	12,515.00	12,000.00	515.00	.00	515.00	.00
DIVISION TOTALS:	12,000.00	12,515.00	12,000.00	515.00	.00	515.00	.00
DEPARTMENT TOTALS: PERCENT EXPENDED: 9	12,000.00 5.9 PERCENT E	12,515.00 EXPENDED AND ENC	12,000.00 UMBERED:	515.00	.00 95.9	515.00	.00
920 Employee Benefit	s (Cont)						
921 Workers' Comp In							
2020 395 921 7500	113,640.00	113,640.00	113,640.00	.00	.00	.00	.00
DIVISION TOTALS:	113,640.00	113,640.00	113,640.00	.00	.00	.00	.00
DEPARTMENT TOTALS:	113,640.00	113,640.00	113,640.00	.00	.00	.00	.00
PERCENT EXPENDED: 10		EXPENDED AND ENC		.00	100.0	.00	.00
940 Govt'Al & Prof'A 944 General Fund Ove							
2020 395 944 7200	1,071,840.00	1,071,840.00	1,001,597.17	70,242.83	.00	70,242.83	.00
DIVISION TOTALS:	1,071,840.00	1,071,840.00	1,001,597.17	70,242.83	.00	70,242.83	.00
_							
DEPARTMENT TOTALS: PERCENT EXPENDED: 9	1,071,840.00	1,071,840.00 EXPENDED AND ENC	1,001,597.17	70,242.83	.00 93.4	70,242.83	.00
FERCENI EXFERDED.	J.4 PERCENT E	AFENDED AND ENC	OHDERED.		JJ. 1		
416 CIncinnati Heal		TD .					
260 Department Of Pu							
261 Health, Office O 2020 416 261 7100	1,287,600.00		1,283,242.91	454.09	.00	454.09	.00
2020 416 261 7100	98,270.00	1,283,697.00 154,050.43	1,283,242.91	24,360.28	20,320.77	4,039.51	.00
2020 416 261 7200	29,540.00	44,317.67	35,712.49	8,605.18	8,567.84	37.34	.00
2020 416 261 7400	39,650.00	50,276.63	34,330.61	15,946.02	8,447.80	7,498.22	.00
2020 416 261 7500	417,950.00	417,950.00	417,780.22	169.78	.00	169.78	.00
2020 416 261 7600	2,920.00	2,920.00	.00	2,920.00	.00	2,920.00	.00
DIVISION TOTALS:	1,875,930.00	1,953,211.73	1,900,756.38	52,455.35	37,336.41	15,118.94	.00

RUN DATE: 08/04/2020

ORIGINAL

RUN TIME: 13.41.52

CITY OF CINCINNATI - DEPARTMENT OF FINANCE

DIVISION OF ACCOUNTS AND AUDITS STATEMENT OF BALANCES

APPROPRIATED FUNDS

AS OF 06 / 30 / 2020 ADJUSTED EXPENDITURES UNEXPENDED ENCUMBRANCE UNENCUMBERED PRE-ENCUMBERED EV END ACV ORTH ATTHUODIZATION ATTHUODIZATION A MOTTATO DATAMOR A MOTTATO DATAMOR

69.7

PGM ID: CFSFA104

PAGE: 64

FY FND AGY OBJT	AUTHORIZATION	AUTHORIZATION	AMOUNT	BALANCE	AMOUNT	BALANCE	AMOUNT
262 Health, Technica	1 Pesources						
2020 416 262 7100	1,376,920.00	1,376,920.00	1,336,467.75	40,452.25	.00	40,452.25	.00
2020 416 262 7200	373,490.00	426,110.52	376,125.36	49,985.16	49,379.38	605.78	.00
2020 416 262 7300	39,240.00	79,326.30	73,127.47	6,198.83	6,198.83	.00	.00
2020 416 262 7400	3,410.00	13,415.15	12,369.91	1,045.24	791.72	253.52	.00
2020 416 262 7500	581,740.00	581,740.00	581,740.00	.00	.00	.00	.00
DIVISION TOTALS:	2,374,800.00	2,477,511.97	2,379,830.49	97,681.48	56,369.93	41,311.55	.00
263 Div Of Community							
2020 416 263 7100	2,588,080.00	3,238,080.00	3,238,080.00	.00	.00	.00	.00
2020 416 263 7200	245,480.00	254,483.06	236,236.34	18,246.72	17,120.80	1,125.92	.00
2020 416 263 7300 2020 416 263 7400	37,620.00 970.00	50,656.10 5,231.68	49,914.84 5,011.18	741.26 220.50	558.90 .00	182.36 220.50	.00
2020 416 263 7400	1,250,100.00	1,250,100.00	1,250,100.00	.00	.00	.00	.00
DIVISION TOTALS:	4,122,250.00	4,798,550.84	4,779,342.36	19,208.48	17,679.70	1,528.78	.00
DIVIDION TOTALS.	1,122,230.00	1,7,50,550.01	1,,,,,,,12.30	23,200.10	27,073.70	2,520.70	•••
264 Primary Health C		1 401 202 00	1 401 000 06	150 74	0.0	150 74	0.0
2020 416 264 7100 2020 416 264 7200	1,562,730.00 42,080.00	1,491,392.00 16,580.00	1,491,233.26 15,087.69	158.74 1,492.31	.00 1,492.31	158.74 .00	.00
2020 416 264 7200	2,760.00	2,895.60	2,248.11	647.49	547.90	99.59	.00
2020 416 264 7400	80,000.00	105,500.00	105,035.00	465.00	.00	465.00	.00
2020 416 264 7500	702,220.00	602,220.00	602,220.00	.00	.00	.00	.00
DIVISION TOTALS:	2,389,790.00	2,218,587.60	2,215,824.06	2,763.54	2,040.21	723.33	.00
255 - 1 1.1							
265 Primary Health C 2020 416 265 7100	3,874,170.00	3,884,170.00	3,884,170.00	.00	.00	.00	.00
2020 416 265 7200	7,110.00	15,110.00	15,110.00	.00	.00	.00	.00
2020 416 265 7500	1,350,070.00	1,270,070.00	1,246,074.53	23,995.47	.00	23,995.47	.00
DIVISION TOTALS:	5,231,350.00	5,169,350.00	5,145,354.53	23,995.47	.00	23,995.47	.00
266 School & Adolesc	ent Health						
2020 416 266 7100	904,910.00	1,011,248.00	1,011,248.00	.00	.00	.00	.00
2020 416 266 7200	24,450.00	4,632.54	4,442.98	189.56	.00	189.56	.00
2020 416 266 7300	.00	13,330.00	.00	13,330.00	13,330.00	.00	.00
2020 416 266 7500	399,560.00	399,560.00	383,416.96	16,143.04	.00	16,143.04	.00
DIVISION TOTALS:	1,328,920.00	1,428,770.54	1,399,107.94	29,662.60	13,330.00	16,332.60	.00
DEPARTMENT TOTALS: PERCENT EXPENDED: 9		18,045,982.68		225,766.92	126,756.25 99.5	99,010.67	.00
I DACENT BAFBNUBU: 3	O., PERCENT E	יייי שווא שניטווני ביייי			<i></i>		
449 Cinti Area Geog	ranhia Info Cuc	· FIIND					
090 Enterprise Techn		FOND					
092 ETS-CAGIS							
2020 449 092 7100	1,836,490.00	1,836,490.00	1,546,892.93	289,597.07	.00	289,597.07	.00
2020 449 092 7200 2020 449 092 7300	1,108,190.00 51,440.00	755,190.00 51,440.00	323,900.70 33,133.82	431,289.30 18,306.18	45,198.75 1,349.90	386,090.55 16,956.28	.00
2020 449 092 7300	812,580.00	1,165,580.00	587,879.39	577,700.61	69,267.86	508,432.75	.00
2020 449 092 7400	605,710.00	605,710.00	496,726.48	108,983.52	.00	108,983.52	.00
2020 449 092 7600	75,000.00	75,000.00	24,814.56	50,185.44	.00	50,185.44	.00
DIVISION TOTALS:	4,489,410.00	4,489,410.00	3,013,347.88	1,476,062.12	115,816.51	1,360,245.61	.00
DEDARTMENT TOTALC.	4 480 410 00	4 489 410 00	2 012 247 88	1 476 062 12	115 916 51	1 360 245 61	00

092 ETS-CAGIS							
2020 449 092 710	1,836,490.00	1,836,490.00	1,546,892.93	289,597.07	.00	289,597.07	.00
2020 449 092 720	1,108,190.00	755,190.00	323,900.70	431,289.30	45,198.75	386,090.55	.00
2020 449 092 730	51,440.00	51,440.00	33,133.82	18,306.18	1,349.90	16,956.28	.00
2020 449 092 740	812,580.00	1,165,580.00	587,879.39	577,700.61	69,267.86	508,432.75	.00
2020 449 092 750	605,710.00	605,710.00	496,726.48	108,983.52	.00	108,983.52	.00
2020 449 092 760	75,000.00	75,000.00	24,814.56	50,185.44	.00	50,185.44	.00
DIVISION TOTALS:	4,489,410.00	4,489,410.00	3,013,347.88	1,476,062.12	115,816.51	1,360,245.61	.00
DEPARTMENT TOTALS:	4,489,410.00	4,489,410.00	3,013,347.88	1,476,062.12	115,816.51	1,360,245.61	.00

DEPARTMENT TOTALS: 4,489,410.00 4,489,410.00 3,013,347.88 1,476,062.12
PERCENT EXPENDED: 67.1 PERCENT EXPENDED AND ENCUMBERED:

RUN DATE: 08/04/2020

RUN TIME: 13.41.52

CITY OF CINCINNATI - DEPARTMENT OF FINANCE

DIVISION OF ACCOUNTS AND AUDITS STATEMENT OF BALANCES

APPROPRIATED FUNDS

AS OF 06 / 30 / 2020

PGM ID: CFSFA104

FY FND AGY OBJT	ORIGINAL AUTHORIZATION	ADJUSTED AUTHORIZATION	EXPENDITURES AMOUNT	UNEXPENDED BALANCE	ENCUMBRANCE AMOUNT	UNENCUMBERED BALANCE	PRE-ENCUMBERED AMOUNT
910 Employee Benefit	s						
919 Public Employee							
2020 449 919 7500	2,200.00	2,200.00	.00	2,200.00	.00	2,200.00	.00
DIVISION TOTALS:	2,200.00	2,200.00	.00	2,200.00	.00	2,200.00	.00
DEPARTMENT TOTALS:	2,200.00	2,200.00	.00	2,200.00	.00	2,200.00	.00
PERCENT EXPENDED:	.0 PERCENT E	XPENDED AND ENC	UMBERED:		.0		
920 Employee Benefit	s (Cont)						
921 Workers' Comp In							
2020 449 921 7500	41,310.00	41,310.00	24,850.71	16,459.29	.00	16,459.29	.00
DIVISION TOTALS:	41,310.00	41,310.00	24,850.71	16,459.29	.00	16,459.29	.00
DEPARTMENT TOTALS:	41,310.00	41,310.00	24,850.71	16,459.29	.00	16,459.29	.00
PERCENT EXPENDED: 6	0.2 PERCENT E	XPENDED AND ENC	UMBERED:		60.2		
940 Govt'Al & Prof'A	l Services						
944 General Fund Ove							
2020 449 944 7200	167,860.00	167,860.00	153,826.36	14,033.64	.00	14,033.64	.00
DIVISION TOTALS:	167,860.00	167,860.00	153,826.36	14,033.64	.00	14,033.64	.00
DEPARTMENT TOTALS:	167,860.00	167,860.00	153,826.36	14,033.64	.00	14,033.64	.00
PERCENT EXPENDED: 9	1.6 PERCENT E	XPENDED AND ENC	UMBERED:		91.6		
455 Streetcar Opera	tions FUND						
080 SORTA 081 SORTA Operations							
2020 455 081 7200	3,008,880.00	3,008,880.00	2,424,719.65	584,160.35	329,490.78	254,669.57	.00
DIVISION TOTALS:	3,008,880.00	3,008,880.00	2,424,719.65	584,160.35	329,490.78	254,669.57	.00
DEPARTMENT TOTALS:	3,008,880.00	3,008,880.00	2,424,719.65	584,160.35	329,490.78	254,669.57	.00
PERCENT EXPENDED: 8		XPENDED AND ENC		301/100.33	91.5	231,003.37	
110 Department Of La 111 Civil	W						
2020 455 111 7100	.00	29,000.00	17,593.59	11,406.41	.00	11,406.41	.00
2020 455 111 7200	.00	230,000.00	125,072.44	104,927.56	104,927.56	.00	.00
2020 455 111 7500	.00	6,000.00	5,049.85	950.15	.00	950.15	.00
DIVISION TOTALS:	.00	265,000.00	147,715.88	117,284.12	104,927.56	12,356.56	.00
DEPARTMENT TOTALS:	.00	265,000.00	147,715.88	117,284.12	104,927.56	12,356.56	.00
PERCENT EXPENDED: 5	5.7 PERCENT E	XPENDED AND ENC		·	95.3	•	
230 Dept Of Transpor	tation & Engin						
230 Dept Of Hanspor 231 Trans & Eng, Dir							
2020 455 231 7100	218,110.00	318,110.00	249,658.09	68,451.91	.00	68,451.91	.00
2020 455 231 7200	6,150.00	170,260.00	47,862.98	122,397.02	87,658.15	34,738.87	.00
2020 455 231 7300	6,000.00	6,000.00	5,902.51	97.49	.00	97.49	.00
2020 455 231 7400	.00	6,890.00	4,195.00	2,695.00	2,684.00	11.00	.00
2020 455 231 7500	69,890.00	69,890.00	53,834.54	16,055.46	.00	16,055.46	.00
DIVISION TOTALS:	300,150.00	571,150.00	361,453.12	209,696.88	90,342.15	119,354.73	.00

RUN DATE: 08/04/2020

RUN TIME: 13.41.52

CITY OF CINCINNATI - DEPARTMENT OF FINANCE

DIVISION OF ACCOUNTS AND AUDITS

STATEMENT OF BALANCES APPROPRIATED FUNDS

AS OF 06 / 30 / 2020

PGM ID: CFSFA104

FY FND AGY OBJT	ORIGINAL AUTHORIZATION	ADJUSTED AUTHORIZATION	EXPENDITURES AMOUNT	UNEXPENDED BALANCE	ENCUMBRANCE AMOUNT	UNENCUMBERED BALANCE	PRE-ENCUMBERED AMOUNT
239 Division Of Traft	fic Engineer						
2020 455 239 7100	.00	75,225.00	71,644.00	3,581.00	.00	3,581.00	.00
2020 455 239 7200	.00	29,720.00	576.27	29,143.73	.00	29,143.73	.00
2020 455 239 7300	.00	220.00	.00	220.00	.00	220.00	.00
2020 455 239 7500	.00	23,054.00	22,747.43	306.57	.00	306.57	.00
DIVISION TOTALS:	.00	128,219.00	94,967.70	33,251.30	.00	33,251.30	.00
DEPARTMENT TOTALS:	300,150.00	699,369.00	456,420.82	242,948.18	90,342.15	152,606.03	.00
PERCENT EXPENDED: 65	5.3 PERCENT E	XPENDED AND ENC	JMBERED:		78.2		
250 Dept Of Public Se	ervices						
252 Traffic And Road							
2020 455 252 7100	115,050.00	27,370.00	24,681.26	2,688.74	.00	2,688.74	.00
2020 455 252 7200	29,720.00	.00	.00	.00	.00	.00	.00
2020 455 252 7300	580.00	360.00	349.99	10.01	10.01	.00	.00
2020 455 252 7500	27,230.00	16,631.00	13,511.69	3,119.31	.00	3,119.31	.00
DIVISION TOTALS:	172,580.00	44,361.00	38,542.94	5,818.06	10.01	5,808.05	.00
DEPARTMENT TOTALS: PERCENT EXPENDED: 86	172,580.00 5.9 PERCENT E	44,361.00 XPENDED AND ENC	38,542.94 UMBERED:	5,818.06	10.01	5,808.05	.00
940 Govt'Al & Prof'Al	l Cerrides						
944 General Fund Over							
2020 455 944 7200	20,060.00	20,060.00	20,060.00	.00	.00	.00	.00
DIVISION TOTALS:	20,060.00	20,060.00	20,060.00	.00	.00	.00	.00
DEPARTMENT TOTALS: PERCENT EXPENDED: 100	20,060.00	20,060.00	20,060.00	.00	.00	.00	.00
PERCENT EXPENDED. 100	7.0 PERCENT E	AFENDED AND ENC	OMBERED:		100.0		
457 CLEAR FUND 090 Enterprise Techno	ology Solution						
093 ETS-CLEAR							
2020 457 093 7100	1,487,300.00	1,487,300.00	1,035,672.82	451,627.18	.00	451,627.18	.00
2020 457 093 7200	2,150,340.00	2,150,340.00	1,244,033.15	906,306.85	149,817.06	756,489.79	.00
2020 457 093 7300	341,940.00	341,940.00	5,953.64	335,986.36	3,497.50	332,488.86	.00
2020 457 093 7400	766,830.00	766,830.00	623,277.35	143,552.65	56,238.50	87,314.15	.00
2020 457 093 7500 DIVISION TOTALS:	440,640.00 5,187,050.00	440,640.00 5,187,050.00	322,300.45 3,231,237.41	118,339.55 1,955,812.59	.00 209,553.06	118,339.55 1,746,259.53	.00 .00
		5 105 050 00	2 021 025 41	1 055 010 50			
DEPARTMENT TOTALS: PERCENT EXPENDED: 62	5,187,050.00 2.3 PERCENT E	5,187,050.00 XPENDED AND ENC	3,231,237.41 UMBERED:	1,955,812.59	209,553.06 66.3	1,746,259.53	.00
910 Employee Benefits	-						
910 Employee Benefits 919 Public Employee A							
2020 457 919 7500	1,400.00	1,400.00	.00	1,400.00	.00	1,400.00	.00
DIVISION TOTALS:	1,400.00	1,400.00	.00	1,400.00	.00	1,400.00	.00
DEPARTMENT TOTALS:	1,400.00	1,400.00	.00	1,400.00	.00	1,400.00	.00
PERCENT EXPENDED:		XPENDED AND ENC		1,400.00	.0	1,400.00	.00

RUN DATE: 08/04/2020

RUN TIME: 13.41.52

CITY OF CINCINNATI - DEPARTMENT OF FINANCE

DIVISION OF ACCOUNTS AND AUDITS

STATEMENT OF BALANCES APPROPRIATED FUNDS

AS OF 06 / 30 / 2020

PGM ID: CFSFA104

ORIGII FY FND AGY OBJT AUTHORIZZ		EXPENDITURES AMOUNT	UNEXPENDED BALANCE	ENCUMBRANCE AMOUNT	UNENCUMBERED BALANCE	PRE-ENCUMBERED AMOUNT
920 Employee Benefits (Cont)						
921 Workers' Comp Insurance						
	20.00 31,820.00	16,183.85	15,636.15	.00	15,636.15	.00
DIVISION TOTALS: 31,8	20.00 31,820.00	16,183.85	15,636.15	.00	15,636.15	.00
	20.00 31,820.00 CENT EXPENDED AND ENC	16,183.85 CUMBERED:	15,636.15	.00	15,636.15	.00
940 Govt'Al & Prof'Al Service: 944 General Fund Overhead	s					
2020 457 944 7200 133,8	70.00 133,870.00	100,178.35	33,691.65	.00	33,691.65	.00
DIVISION TOTALS: 133,85	70.00 133,870.00	100,178.35	33,691.65	.00	33,691.65	.00
DEPARTMENT TOTALS: 133,8		100,178.35	33,691.65	.00	33,691.65	.00
PERCENT EXPENDED: 74.8 PER	CENT EXPENDED AND ENC	CUMBERED:		74.8		
701 Metropolitan Sewer Distr.	i mm					
410 Dept. of Sewers Director's						
410 Dept. of Sewers Director's						
2020 701 410 7100 1,703,1		700,705.23	1,002,423.77	.00	1,002,423.77	.00
2020 701 410 7200 620,9		52,909.81	568,030.19	285,196.85	282,833.34	.00
2020 701 410 7300 20,22 2020 701 410 7400 374,20	95.00 20,295.00 66.00 374,266.00	3,715.81 149,613.88	16,579.19 224,652.12	6,149.52 25,000.00	10,429.67 199,652.12	.00
2020 701 410 7400 374,20		266,819.66	386,161.34	.00	386,161.34	.00
DIVISION TOTALS: 3,371,6		1,173,764.39	2,197,846.61	316,346.37	1,881,500.24	.00
DEPARTMENT TOTALS: 3,371,6 PERCENT EXPENDED: 34.8 PER	11.00 3,371,611.00 CENT EXPENDED AND ENC	1,173,764.39 TUMBERED:	2,197,846.61	316,346.37 44.2	1,881,500.24	.00
420 MSD Div Of Wastewater Eng. 420 MSD Div Of Wastewater Eng.						
2020 701 420 7100 5,383,2		1,360,888.22	4,022,341.78	.00	4,022,341.78	.00
2020 701 420 7200 482,0		107,535.37	374,516.63	145,691.94	228,824.69	.00
	94.00 68,494.00	13,577.74	54,916.26	23,986.66	30,929.60	.00
2020 701 420 7400 178,3		82,214.70	96,166.30	33,213.16	62,953.14	.00
2020 701 420 7500 2,346,7		568,076.08	1,778,680.92	.00	1,778,680.92	.00
DIVISION TOTALS: 8,458,9	14.00 8,458,914.00	2,132,292.11	6,326,621.89	202,891.76	6,123,730.13	.00
DEPARTMENT TOTALS: 8,458,9 PERCENT EXPENDED: 25.2 PER	14.00 8,458,914.00 CENT EXPENDED AND ENC	2,132,292.11 CUMBERED:	6,326,621.89	202,891.76 27.6	6,123,730.13	.00
430 MSD Div Of Wastewater Adm.						
430 MSD Div Of Wastewater Adm.						
2020 701 430 7100 3,404,4		1,502,861.03	1,901,548.97	.00	1,901,548.97	.00
2020 701 430 7200 6,759,7		2,836,091.89	3,923,696.11	3,914,825.72	8,870.39	.00
	88.00 27,088.00 08.00 70,108.00	5,343.88 13,072.10	21,744.12 57,035.90	5,499.17 6,000.00	16,244.95 51,035.90	.00
2020 701 430 7400 70,1		495,078.03	732,592.97	.00	732,592.97	.00
DIVISION TOTALS: 11,489,00		4,852,446.93	6,636,618.07	3,926,324.89	2,710,293.18	.00

CITY OF CINCINNATI - DEPARTMENT OF FINANCE

DIVISION OF ACCOUNTS AND AUDITS STATEMENT OF BALANCES

STATEMENT OF BALANCES APPROPRIATED FUNDS

AS OF 06 / 30 / 2020

PGM ID: CFSFA104

FY FND AGY OBJT	ORIGINAL AUTHORIZATION	ADJUSTED AUTHORIZATION	EXPENDITURES AMOUNT	UNEXPENDED BALANCE	ENCUMBRANCE AMOUNT	UNENCUMBERED BALANCE	PRE-ENCUMBERED AMOUNT
431 MSD Division of	Information Tec	hnology					
2020 701 431 7100	1,694,012.00	1,694,012.00	833,834.26	860,177.74	.00	860,177.74	.00
2020 701 431 7200	1,374,219.00	1,374,219.00	411,078.62	963,140.38	65,643.36	897,497.02	.00
2020 701 431 7300	233,065.00	233,065.00	34,134.07	198,930.93	9,448.47	189,482.46	.00
2020 701 431 7400	2,549,993.00	2,549,993.00	950,425.72	1,599,567.28	157,379.07	1,442,188.21	.00
2020 701 431 7500	637,234.00	637,234.00	290,630.17	346,603.83	.00	346,603.83	.00
DIVISION TOTALS:	6,488,523.00	6,488,523.00	2,520,102.84	3,968,420.16	232,470.90	3,735,949.26	.00
DEPARTMENT TOTALS: PERCENT EXPENDED: 4	17,977,588.00 11.0 PERCENT E	17,977,588.00 EXPENDED AND ENC	7,372,549.77 UMBERED:	10,605,038.23	4,158,795.79 64.1	6,446,242.44	.00
440 MSD Div Of Waste	water Treatmen						
441 MSD Office Of Su							
2020 701 441 7100	1,562,082.00	1,562,082.00	740,838.06	821,243.94	.00	821,243.94	.00
2020 701 441 7200	32,335.00	32,335.00	6,164.62	26,170.38	15,501.19	10,669.19	.00
2020 701 441 7300	10,434.00	10,434.00	2,174.36	8,259.64	2,809.57	5,450.07	.00
2020 701 441 7400	357,149.00	277,149.00	550.00	276,599.00	.00	276,599.00	.00
2020 701 441 7500	658,551.00	658,551.00	296,680.86	361,870.14	.00	361,870.14	.00
DIVISION TOTALS:	2,620,551.00	2,540,551.00	1,046,407.90	1,494,143.10	18,310.76	1,475,832.34	.00
442 MSD Millcreek Se	ection						
2020 701 442 7100	4,352,887.00	4,352,887.00	1,785,126.80	2,567,760.20	.00	2,567,760.20	.00
2020 701 442 7200	7,735,000.00	7,706,000.00	2,611,385.27	5,094,614.73	4,122,288.30	972,326.43	.00
2020 701 442 7300	5,449,184.00	5,329,184.00	1,681,222.90	3,647,961.10	1,929,872.98	1,718,088.12	.00
2020 701 442 7400	178,481.00	178,481.00	114,452.83	64,028.17	16,848.50	47,179.67	.00
2020 701 442 7500	1,702,304.00	1,702,304.00	687,092.17	1,015,211.83	.00	1,015,211.83	.00
DIVISION TOTALS:	19,417,856.00	19,268,856.00	6,879,279.97	12,389,576.03	6,069,009.78	6,320,566.25	.00
443 MSD Little Miami	Section						
2020 701 443 7100	1,571,367.00	1,571,367.00	746,777.58	824,589.42	.00	824,589.42	.00
2020 701 443 7200	4,105,318.00	4,105,318.00	1,463,548.24	2,641,769.76	2,152,846.82	488,922.94	.00
2020 701 443 7300	757,143.00	757,143.00	324,503.32	432,639.68	346,312.04	86,327.64	.00
2020 701 443 7400	109,274.00	109,274.00	108,296.01	977.99	885.34	92.65	.00
2020 701 113 7100	627,646.00	627,646.00	321,684.02	305,961.98	.00	305,961.98	.00
DIVISION TOTALS:	7,170,748.00	7,170,748.00	2,964,809.17	4,205,938.83	2,500,044.20	1,705,894.63	.00
444 MSD Muddy Creek	Section						
2020 701 444 7100	1,172,211.00	1,172,211.00	515,991.53	656,219.47	.00	656,219.47	.00
2020 701 444 7200	1,632,121.00	1,632,121.00	516,067.81	1,116,053.19	824,784.79	291,268.40	.00
2020 701 111 7200	500,218.00	500,218.00	215,333.95	284,884.05	232,229.44	52,654.61	.00
2020 701 111 7300	32,002.00	32,002.00	25,124.94	6,877.06	375.01	6,502.05	.00
2020 701 444 7500	499,423.00	499,423.00	239,506.64	259,916.36	.00	259,916.36	.00
DIVISION TOTALS:	3,835,975.00	3,835,975.00	1,512,024.87	2,323,950.13	1,057,389.24	1,266,560.89	.00
		.,,	, , , ,	, ,	, , 	,,	
445 MSD Sycamore Sec							
2020 701 445 7100	959,609.00	959,609.00	427,774.36	531,834.64	.00	531,834.64	.00
2020 701 445 7200	1,020,911.00	1,020,911.00	325,399.56	695,511.44	532,630.69	162,880.75	.00
2020 701 445 7300	339,445.00	339,445.00	51,065.89	288,379.11	189,716.62	98,662.49	.00
2020 701 445 7400	18,725.00	18,725.00	15,128.44	3,596.56	400.56	3,196.00	.00
2020 701 445 7500	477,181.00	477,181.00	201,068.13	276,112.87	.00	276,112.87	.00
DIVISION TOTALS:	2,815,871.00	2,815,871.00	1,020,436.38	1,795,434.62	722,747.87	1,072,686.75	.00

701 446 RUN DATE: 08/04/2020

RUN TIME: 13.41.52

CITY OF CINCINNATI - DEPARTMENT OF FINANCE DIVISION OF ACCOUNTS AND AUDITS

PGM ID: CFSFA104

PAGE: 69

STATEMENT OF BALANCES

APPROPRIATED FUNDS
AS OF 06 / 30 / 2020

ORIGINAL ADJUSTED EXPENDITURES UNEXPENDED ENCUMBRANCE UNENCUMBERED PRE-ENCUMBERED BALANCE FY FND AGY OBJT AUTHORIZATION AUTHORIZATION AMOUNT AMOUNT BALANCE AMOUNT 446 MSD Taylor Creek Section 357,627.21 517,186.40 2020 701 446 7100 608,120.00 608,120.00 250,492.79 .00 357,627.21 2020 701 446 7200 876,203.00 876,203.00 359,016.60 432,331.25 84,855.15 .00 2020 701 446 7300 243,753.00 243,753.00 71,381.79 172,371.21 75,944.65 96,426.56 .00 814.37 2020 701 446 7400 9,600.00 9,600.00 8,700.63 899.37 85.00 .00 2020 701 446 7500 233,553.00 233,553.00 91,939.04 141,613.96 .00 141,613.96 .00 DIVISION TOTALS: 1,971,229.00 1,971,229.00 781,530.85 1,189,698.15 509,090.27 680,607.88 .00 447 MSD Polk Run Section .00 2020 701 447 7100 548,105.00 548,105.00 260,327.26 287,777.74 287,777.74 .00 .00 2020 701 447 7200 644,974.00 644,974.00 189,000.43 455,973.57 327,804.59 128,168.98 .00 2020 701 447 7300 162,084.00 162,084.00 42,631.32 119,452.68 97,571.52 21,881.16 303.78 2020 701 447 7400 10,556.00 10,556.00 6,496.22 4,059.78 3,756.00 .00 126,310.44 2020 701 447 7500 243,895.00 243,895.00 117,584.56 .00 126,310.44 .00 DIVISION TOTALS: 1,609,614.00 1,609,614.00 616,039.79 993,574.21 425,679.89 567,894.32 .00 449 MSD Maintenance Section 2020 701 449 7100 4,299,537.00 4,299,537.00 1,871,441.95 2,428,095.05 .00 2,428,095.05 .00 99,346.81 46,761.52 2020 701 449 7200 805,573.00 805,573.00 706,226.19 659,464.67 .00 2020 701 449 7300 424,359.00 424,359.00 81,052.49 343,306.51 108,100.65 235,205.86 .00 383,702.69 983,580.58 2020 701 449 7400 1,000,793.00 1,229,793.00 846,090.31 347,389.71 36,312.98 .00 2020 701 449 7500 1,743,870.00 1,743,870.00 760,289.42 .00 .00 983,580.58 DIVISION TOTALS: 8,274,132.00 8,503,132.00 3,658,220.98 4,844,911.02 191,175.15 4,653,735.87 .00 DEPARTMENT TOTALS: 47,715,976.00 47,715,976.00 18,478,749.91 29,237,226.09 11,493,447.16 17,743,778.93 .00 PERCENT EXPENDED: 38.7 PERCENT EXPENDED AND ENCUMBERED: 62.8 450 MSD Div Of Wastewater Collecti 450 MSD Div Of Wastewater Collection .00 4,063,628.20 1,001,571.22 .00 942,253.93 2,083,436.07 1,652,732.09 2,525,690.00 3,025,690.00 430,703.98 2020 701 450 7300 .00 46,775.38 15,844.57 2020 701 450 7400 171,327.00 171,327.00 124,551.62 108,707.05 .00 2020 701 450 7500 3,826,228.00 3,826,228.00 1,701,446.71 2,124,781.29 .00 2,124,781.29 .00 DIVISION TOTALS: 20,886,768.00 20,886,768.00 8,332,798.98 12,553,969.02 4,824,577.28 7,729,391.74 .00 .00 DEPARTMENT TOTALS: 20,886,768.00 20,886,768.00 8,332,798.98 12,553,969.02 4,824,577.28 7,729,391.74 PERCENT EXPENDED: 39.9 PERCENT EXPENDED AND ENCUMBERED: 63.0 460 MSD Div Of Industrial Waste 460 MSD Div Of Industrial Waste 2020 701 460 7100 3,832,206.00 3,832,206.00 1,652,635.77 2,179,570.23 .00 2,179,570.23 241,228.79 2020 701 460 7200 1,035,330.00 1,030,845.00 82,896.80 947,948.20 706,719.41 .00 787,407.00 2020 701 460 7300 787,407.00 205,452.10 581,954.90 210,746.37 371,208.53 .00 7,671.61 2020 701 460 7400 7,706.82 34,526.00 39,011.00 31,304.18 35.21 .00 903,667.36 2020 701 460 7500 1,595,484.00 1,595,484.00 691,816.64 903,667.36 .00 DIVISION TOTALS: 7,284,953.00 7,284,953.00 2,664,105.49 4,620,847.51 459,646.77 4,161,200.74 .00 .00 DEPARTMENT TOTALS: 7,284,953.00 7,284,953.00 2,664,105.49 4,620,847.51 459,646.77 4,161,200.74 PERCENT EXPENDED: 36.6 PERCENT EXPENDED AND ENCUMBERED: 42.9

RUN DATE: 08/04/2020

RUN TIME: 13.41.52

CITY OF CINCINNATI - DEPARTMENT OF FINANCE

PGM ID: CFSFA104

70

PAGE:

DIVISION OF ACCOUNTS AND AUDITS

STATEMENT OF BALANCES APPROPRIATED FUNDS AS OF 06 / 30 / 2020

ORIGINAL ADJUSTED EXPENDITURES UNEXPENDED ENCUMBRANCE UNENCUMBERED PRE-ENCUMBERED FY FND AGY OBJT AUTHORIZATION AUTHORIZATION AMOUNT BALANCE AMOUNT BALANCE AMOUNT 470 MSD Watershed Operations 470 MSD Watershed Operations 2020 701 470 7100 2,305,287.00 2,305,287.00 1,010,724.60 1,294,562.40 1,294,562.40 .00 .00 2020 701 470 7200 5,326,006.00 5,191,130.00 1,159,912.67 4,031,217.33 3,507,985.28 523,232.05 .00 2020 701 470 7300 677,147.00 812,023.00 322,739.69 489,283.31 108,553.91 380,729.40 .00 2020 701 470 7400 330,500.00 330,500.00 215,687.94 114,812.06 66,130.37 48,681.69 .00 2020 701 470 7500 968,230.00 968,230.00 415,257.92 552,972.08 552,972.08 .00 .00 DIVISION TOTALS: 9,607,170.00 9,607,170.00 3,124,322.82 6,482,847.18 3,682,669.56 2,800,177.62 .00 DEPARTMENT TOTALS: 9,607,170.00 9,607,170.00 3,124,322.82 6,482,847.18 3,682,669.56 2,800,177.62 .00 PERCENT EXPENDED: 32.5 PERCENT EXPENDED AND ENCUMBERED: 70.9 480 MSD SBU Program 480 MSD SBU Program 2020 701 480 7100 646,435.00 646,435.00 205,944.27 440,490.73 .00 440,490.73 .00 2020 701 480 7200 8,672,706.00 8,672,706.00 1,954,130.74 6,718,575.26 4,658,743.61 2,059,831.65 .00 2020 701 480 7300 73,287.00 73,287.00 .00 73,287.00 .00 73,287.00 .00 2020 701 480 7400 954,007.00 954,007.00 14,842.90 939,164.10 .00 939,164.10 .00 251,124.00 251,124.00 96,594.89 154,529.11 .00 2020 701 480 7500 .00 154,529.11 DIVISION TOTALS: 10,597,559.00 10,597,559.00 2,271,512.80 8,326,046.20 4,658,743.61 3,667,302.59 .00 DEPARTMENT TOTALS: 10,597,559.00 10,597,559.00 2,271,512.80 8,326,046.20 4,658,743.61 3,667,302.59 .00 PERCENT EXPENDED: 21.4 PERCENT EXPENDED AND ENCUMBERED: 65.4 490 MSD Debt Service 490 MSD Debt Service 2020 701 490 7700 86,400,900.00 86,400,900.00 40,038,728.32 46,362,171.68 .00 46,362,171.68 .00 86,400,900.00 86,400,900.00 40,038,728.32 46,362,171.68 46,362,171.68 DIVISION TOTALS: .00 .00 DEPARTMENT TOTALS: 86,400,900.00 86,400,900.00 40,038,728.32 46,362,171.68 .00 46,362,171.68 .00 PERCENT EXPENDED: 46.3 PERCENT EXPENDED AND ENCUMBERED: 46.3 940 Govt'Al & Prof'Al Services 944 General Fund Overhead 2020 701 944 7200 2,941,761.00 2,941,761.00 .00 2,941,761.00 .00 . 00 2,941,761.00 DIVISION TOTALS: .00 2,941,761.00 2,941,761.00 2,941,761.00 .00 2,941,761.00 .00 2,941,761.00 DEPARTMENT TOTALS: 2,941,761.00 .00 2,941,761.00 .00 2,941,761.00 .00 PERCENT EXPENDED: .0 PERCENT EXPENDED AND ENCUMBERED: .0 980 Capital Outlay Accounts 981 Motorized & Construction Equip 2020 701 981 7600 1,101,000.00 1,101,000.00 .00 1,101,000.00 1,078,024.46 22,975.54 .00 DIVISION TOTALS: 1,101,000.00 1,101,000.00 .00 1,101,000.00 1,078,024.46 22,975.54 .00 982 Office & Technical Equip 2020 701 982 7600 1,355,800.00 1,355,800.00 112,910.88 1,242,889.12 244,628.92 998,260.20 .00 DIVISION TOTALS: 1,355,800.00 1,355,800.00 112,910.88 1,242,889.12 244,628.92 998,260.20 .00 DEPARTMENT TOTALS: 2,456,800.00 2,456,800.00 112,910.88 2,343,889.12 1,322,653.38 1,021,235.74 .00 PERCENT EXPENDED: 4.6 PERCENT EXPENDED AND ENCUMBERED: 58.4

RUN DATE: 08/04/2020

RUN TIME: 13.41.52

CITY OF CINCINNATI - DEPARTMENT OF FINANCE

DIVISION OF ACCOUNTS AND AUDITS

STATEMENT OF BALANCES APPROPRIATED FUNDS

AS OF 06 / 30 / 2020

PGM ID: CFSFA104

	IGINAL ADJU RIZATION AUTHOR:		EXPENDITURES AMOUNT	UNEXPENDED BALANCE	ENCUMBRANCE AMOUNT	UNENCUMBERED BALANCE	PRE-ENCUMBERED AMOUNT			
759 Income Tax Transit FUND										
080 SORTA 081 SORTA Operations										
	6,070.00 55,096	,070.00 5	5,096,062.00	8.00	.00	8.00	.00			
•	6,070.00 55,096		5,096,062.00	8.00	.00	8.00	.00			
	6,070.00 55,096 PERCENT EXPENDED			8.00	.00	8.00	.00			
110 Department Of Law 111 Civil										
	3,930.00 83	,930.00	64,682.81	19,247.19	.00	19,247.19	.00			
		,780.00	18,086.81	4,693.19	.00	4,693.19	.00			
DIVISION TOTALS: 10	6,710.00 106	,710.00	82,769.62	23,940.38	.00	23,940.38	.00			
	6,710.00 106 PERCENT EXPENDED	,710.00 AND ENCUM	82,769.62 BERED:	23,940.38	.00 77.6	23,940.38	.00			
200 Department Of Parks										
202 Parks, Operations & Fa	cility Mgmt									
		,980.00	24,519.00	6,461.00	.00	6,461.00	.00			
DIVISION TOTALS: 3	0,980.00 30	,980.00	24,519.00	6,461.00	.00	6,461.00	.00			
	0,980.00 30 PERCENT EXPENDED	,980.00 AND ENCUM	24,519.00 BERED:	6,461.00	.00 79.1	6,461.00	.00			
230 Dept Of Transportation	& Engin									
231 Trans & Eng, Director	C 070 00 40	F70 00	40 560 15	C 007 0F	0.0	C 007 0F	0.0			
		,570.00 ,880.00	42,562.15 3,986.47	6,007.85 1,893.53	.00	6,007.85 1,893.53	.00			
	1,100.00	220.00	220.00	.00	.00	.00	.00			
		,890.00	23,860.39	29.61	.00	29.61	.00			
DIVISION TOTALS: 7	8,560.00 78	,560.00	70,629.01	7,930.99	.00	7,930.99	.00			
232 Div Of Transportation Planning										
		,530.00	75,864.14	24,665.86	.00	24,665.86	.00			
		,000.00 ,620.00	36,000.00 20,898.96	14,000.00 3,721.04	4,500.00 .00	9,500.00 3,721.04	.00			
		,150.00	132,763.10	42,386.90	4,500.00	37,886.90	.00			
DEPARTMENT TOTALS: 25	3,710.00 253	,710.00	203,392.11	50,317.89	4,500.00	45,817.89	.00			
	PERCENT EXPENDED			30,31,.03	81.9	13,017.03	.00			
910 Employee Benefits										
919 Public Employee Assist		100 00	100 00	.00	0.0	.00	0.0			
2020 759 919 7500 DIVISION TOTALS:	180.00 180.00	180.00 180.00	180.00 180.00	.00 .00	.00 .00	.00 .00	.00 .00			
DEDARTMENT TOTALC.	100 00	180.00	180.00	.00	.00	.00	.00			
DEPARTMENT TOTALS: PERCENT EXPENDED: 100.0	180.00 PERCENT EXPENDED				100.0	.00	.00			

CITY OF CINCINNATI - DEPARTMENT OF FINANCE

DIVISION OF ACCOUNTS AND AUDITS STATEMENT OF BALANCES

APPROPRIATED FUNDS

AS OF 06 / 30 / 2020

FY FND AGY OBJT	ORIGINAL AUTHORIZATION	ADJUSTED AUTHORIZATION	EXPENDITURES AMOUNT	UNEXPENDED BALANCE	ENCUMBRANCE AMOUNT	UNENCUMBERED BALANCE	PRE-ENCUMBERED AMOUNT
920 Employee Benefits 921 Workers' Comp Ins	•						
2020 759 921 7500	1,690.00	1,690.00	1,690.00	.00	.00	.00	.00
DIVISION TOTALS:	1,690.00	1,690.00	1,690.00	.00	.00	.00	.00
DEPARTMENT TOTALS: PERCENT EXPENDED: 100	1,690.00 .0 PERCENT E	1,690.00 XPENDED AND ENCL	1,690.00 IMBERED:	.00	.00	.00	.00
940 Govt'Al & Prof'Al	Services						
944 General Fund Over	head						
2020 759 944 7200	500,000.00	500,000.00	431,714.12	68,285.88	.00	68,285.88	.00
DIVISION TOTALS:	500,000.00	500,000.00	431,714.12	68,285.88	.00	68,285.88	.00
DEPARTMENT TOTALS:	500,000.00	500,000.00	431,714.12	68,285.88	.00	68,285.88	.00
PERCENT EXPENDED: 86	.3 PERCENT E	XPENDED AND ENCU	IMBERED:		86.3		

PGM ID: CFSFA104

CITY OF CINCINNATI - DEPARTMENT OF FINANCE DIVISION OF ACCOUNTS AND AUDITS

STATEMENT OF BALANCES RESTRICTED FUNDS

AS OF 06 / 30 / 2020

ORIGINAL ADJUSTED EXPENDITURES UNEXPENDED ENCUMBRANCE UNENCUMBERED PRE-ENCUMBERED AUTHORIZATION AUTHORIZATION FND DEPT AMOUNT BALANCE AMOUNT BALANCE AMOUNT 010 City Treasurer FUND 010 000 33,551,909.00 71,525,475.99 .00 71,525,475.99 .00 71,525,475.99 .00 154 Vernon Manor Trust FUND 154 000 .00 9,471.62 9,471.62 .00 .00 .00 .00 155 Eco Dev Rev Bonds-USquare Tr FUND .00 155 000 .00 44.18 44.18 .00 .00 .00 156 Eco Dev Rev Bonds-FSW-Tr FUND 156 000 819,841.02 836,678.87 .00 836,678.87 .00 836,678.87 .00 157 Eco Dev Rev Bds-Conv Pl Truste FUND 157 000 120,303.12 122,773.89 .00 122,773.89 .00 122,773.89 .00 158 Series 2018 Revenue Bonds FUND 158 000 46,246.13 46,246.13 .00 .00 .00 .00 159 Eco Dev Rev Bonds-Convergys Tr FUND 159 000 .00 1.11 1.11 .00 .00 .00 .00 161 MSD Debt Serv Multi Series FUND 161 000 78,692.63 78,692.63 .00 .00 .00 .00 .00 164 Madison Circle Trust FUND 164 11,150.49 11,158.61 8.12 11,150.49 .00 11,150.49 .00 165 Elsinore Prop. Aquisition - Tr FUND 165 000 8,206,217.73 8,575,858.19 .00 8,575,858.19 .00 8,575,858.19 .00 166 Graeters Bonds FUND 166 000 286,895.81 1,071,553.13 777,731.26 293,821.87 .00 293,821.87 .00 167 Columbia Square Trust FUND 167 000 .00 10.00 10.00 .00 .00 .00 .00 168 Baldwin Trust FUND 168 000 .00 38.44 38.44 .00 .00 .00 .00 169 Keystone Trust FUND 169 000 .00 12,485.59 12,485.59 .00 .00 .00 .00 201 Reproduction And Printing FUND 201 000 521,916.80 2,276,095.20 1,588,871.41 687,223.79 412,817.97 274,405.82 .00 202 Fleet Services FUND 000 2,122,037.29 16,105,222.4913,080,614.71 3,024,607.78 2,211,053.14 .00 202 813,554.64 204 Water Works Stores -Materials FUND 961,106.19 204 000 770,296.94 .00 770,296.94 326,490.10 443,806.84 .00 205 Fuel System FUND 205 000 2,680,745.23 7,651,003.35 5,056,390.37 2,594,612.98 637,884.98 1,956,728.00 .00 Recreation Stores FUND 207 000 30,655.09 54,278.63 .00 54,278.63 2,444.17 51,834.46 .00

CFSFA105

1

CITY OF CINCINNATI - DEPARTMENT OF FINANCE DIVISION OF ACCOUNTS AND AUDITS STATEMENT OF BALANCES

RESTRICTED FUNDS

AS OF 06 / 30 / 2020

ORIGINAL ADJUSTED EXPENDITURES UNEXPENDED ENCUMBRANCE UNENCUMBERED PRE-ENCUMBERED AUTHORIZATION FND DEPT AUTHORIZATION AMOUNT BALANCE AMOUNT AMOUNT BALANCE 209 Property Management Unit FUND 209 3,708,925.84 3,505,124.66 924,970.20 2,580,154.46 10,853.98 2,569,300.48 .00 210 Highway Maintenance Stores FUND 210 316,869.39 591,041.07 .00 591,041.07 49,194.13 541,846.94 .00 212 Employee Safety & Risk Mangmt FUND 3,921,024.40 2,847,296.18 1,073,728.22 .00 212 000 1,121,701.07 108,802.35 964,925.87 213 Employee Workers' Comp FUND 17,268,514.71 21,419,066.55 3,961,121.29 17,457,945.26 41,095.92 17,416,849.34 .00 213 000 214 Water Works Stores -Chemicals FUND .00 214 000 630,466.59 1,025,181.47 1,025,181.47 3,768,188.77 -2,743,007.30 .00 304 Community Dev Block Grant FUND 167,626.67 12,259,769.3012,153,990.44 105,778.86 3,413,305.59 -3,307,526.73 .00 304 000 305 CDBG Section 108 Loan Fund FUND 305 000 .00 294,224.25 294,224.25 .00 .00 .00 .00 307 Convention Center Expansn Tax FUND 537,435.53 4,350,912.08 4,089,991.33 260,920.75 260,920.75 .00 307 000 .00 308 Citizens Summer Jobs FUND 308 000 161,299.19 173,347.50 7,856.70 165,490.80 .00 165,490.80 .00 310 Employee Relations FUND 310 000 1,986.91 2,191.51 1,825.95 365.56 .00 365.56 .00 311 Water Works Activity FUND 311 000 1,728.90 3,631.27 2,880.56 750.71 353.60 397.11 .00 312 Water Works Private Lead Service Line Replacement FUND 000 5,677,297.45 10,801,814.44 2,335,188.24 8,466,626.20 2,006,769.62 6,459,856.58 .00 312 313 Recreation Activity Fund FUND 313 000 10,174.30 18,229.85 .00 18,229.85 .00 18,229.85 .00 314 Special Events FUND 314 000 625,495.01 629,834.51 252,811.91 377,022.60 4.35 377,018.25 .00 315 Fountain Square Pavilion FUND 315 15,314.50 15,629.03 .00 15,629.03 .00 15,629.03 .00 317 Urban Dev Property Operations FUND 295,789.13 776,706.86 111,980.96 664,725.90 132,859.71 .00 317 000 531,866.19 319 Contributions For Recreation FUND 267,027.37 319 333,864.54 168,385.86 165,478.68 14,053.30 151,425.38 .00 320 Crosley Field Trust FUND 320 000 270,929.41 301,704.57 12,150.00 289,554.57 .00 289,554.57 .00 321 Kroger Trust FUND 321 000 81,383.23 82,997.94 2,893.39 80,104.55 20,000.00 60,104.55 .00

CFSFA105

CITY OF CINCINNATI - DEPARTMENT OF FINANCE DIVISION OF ACCOUNTS AND AUDITS STATEMENT OF BALANCES

RESTRICTED FUNDS

AS OF 06 / 30 / 2020

FND	DEPT	ORIGINAL AUTHORIZATION	ADJUSTED AUTHORIZATION	EXPENDITURES AMOUNT	UNEXPENDED BALANCE	ENCUMBRANCE AMOUNT	UNENCUMBERED BALANCE	PRE-ENCUMBERED AMOUNT
324 324	Recreation Fed Grant	: Project FUND 147,551.30	408,368.31	151,517.53	256,850.78	.00	256,850.78	.00
326 326	Park Miscellaneous R	Revenue and Speci 1,285,009.36	ial Activities FU 2,020,814.32	IND 560,857.57	1,459,956.75	134,943.36	1,325,013.39	.00
327 327	W.M. Ampt Free Conce	erts FUND 53,528.35	62,766.50	15,401.50	47,365.00	200.00	47,165.00	.00
328 328	Groesbeck Endowments	FUND 136,332.83	151,457.13	5,871.35	145,585.78	.00	145,585.78	.00
330 330	Park Lodge/ Pavilion	1,275,035.81	1,572,562.64	374,482.85	1,198,079.79	1,000.00	1,197,079.79	.00
331 331	Police Education FUN	D 25,730.27	25,730.27	269.00	25,461.27	3,382.32	22,078.95	.00
332 332	Krohn Conservatory F	UND 1,521,412.04	2,183,922.16	1,138,713.33	1,045,208.83	43,355.85	1,001,852.98	.00
334 334	Columbia Parkway Gre	e enway FUND 35,870.93	36,607.65	.00	36,607.65	.00	36,607.65	.00
336 336	Telecommunications S	Gervices FUND 75,786.53	75,536.61	7,820.90	67,715.71	2,211.92	65,503.79	.00
340 340	Centennial Operation	s FUND 856,586.01	2,520,692.81	1,662,140.01	858,552.80	931,676.89	-73,124.09	.00
342 342	New City Building Op	perations FUND 2,503.35	19,003.35	18,636.45	366.90	23,731.03	-23,364.13	.00
343 343	Fire Safety Education 000	n FUND 12,965.42	12,965.42	.00	12,965.42	.00	12,965.42	.00
348 348	Western Corridor Saf	Te City FUND 123,574.28	123,574.28	31,755.23	91,819.05	48,060.11	43,758.94	.00
349 349	<i>Urban Renewal Debt R</i>	Retirement FUND 30,589,473.64	39,197,849.64	4,823,646.18	34,374,203.46	.00	34,374,203.46	.00
350 350	Public Health Resear	ech FUND 83,892.35	2,161,919.23	2,141,135.02	20,784.21	668,512.27	-647,728.06	.00
353 353	Home Health Services	* FUND 457,562.81	2,689,415.45	2,688,307.25	1,108.20	283,506.48	-282,398.28	.00
354 354	Household Sewage Tre	eatment System Fe 88,883.32	ees FUND 136,620.72	449.75	136,170.97	.00	136,170.97	.00
356 356	Continuing Profession 000	onal Training FUN 650,447.84	7 D 650,447.84	.00	650,447.84	.00	650,447.84	.00
359 359	Blue Ash Property Ac	quisition FUND 39,567.88	39,567.88	.00	39,567.88	.00	39,567.88	.00

CFSFA105 PAGE: 3

CITY OF CINCINNATI - DEPARTMENT OF FINANCE DIVISION OF ACCOUNTS AND AUDITS STATEMENT OF BALANCES

STATEMENT OF BALANCES
RESTRICTED FUNDS
AS OF 06 / 30 / 2020

FND	DEPT	ORIGINAL AUTHORIZATION	ADJUSTED AUTHORIZATION	EXPENDITURES AMOUNT	UNEXPENDED BALANCE	ENCUMBRANCE AMOUNT	UNENCUMBERED BALANCE	PRE-ENCUMBERED AMOUNT
				_	<u> </u>			
360 360	Blue Ash Property Op	eration FUND 81,205.88	81,205.88	.00	81,205.88	.00	81,205.88	.00
363 363	Solid Waste Disposal	Control FUND 18,334.92	124,232.23	82,323.59	41,908.64	.00	41,908.64	.00
366 366	Federal Asset Forfei	ture - Treasury Ft 270,950.23	UND 285,527.04	64,785.67	220,741.37	.00	220,741.37	.00
367 367	Federal Asset Forfei	ture - Justice FUI 386,813.14	ND 1,445,476.97	226,866.80	1,218,610.17	338,592.08	880,018.09	.00
368 368	Law Enforcement Gran	t FUND 128,047.52	2,156,082.63	2,041,593.78	114,488.85	240,956.26	-126,467.41	.00
369 369	Criminal Actv Forfei	ture State FUND 1,010,140.23	1,460,152.62	734,510.12	725,642.50	432,035.01	293,607.49	.00
370 370	Drug Offender Fines	Forfeiture FUND 125,279.52	154,191.75	105,459.07	48,732.68	8,738.00	39,994.68	.00
372 372	DUI Enforcement FUND 000	91,585.37	101,864.57	4,809.58	97,054.99	18,268.58	78,786.41	.00
373 373	IRS Forfeiture FUND	24,431.69	24,933.47	.00	24,933.47	7,910.31	17,023.16	.00
376 376	Anti-Prostitution Fu	nd FUND 57,496.57	83,756.57	.00	83,756.57	.00	83,756.57	.00
381 381	Cincinnati Abatement	Project FUND 47,881.65	94,873.60	94,846.63	26.97	1,300,130.18	-1,300,103.21	.00
384 384	Sewers - Activity FU	ND 566.05	780.99	.00	780.99	.00	780.99	.00
386 386	Empowerment Zone FUN	D 482,382.64	489,625.57	113,632.00	375,993.57	86,368.00	289,625.57	.00
387 387	Lead Hazard Control	FUND -88,601.39	9,426.51	169,436.01	-160,009.50	835,594.47	-995,603.97	.00
389 389	Communications & Mar	keting Actv FUND 208,633.93	208,633.93	7,260.65	201,373.28	41,639.35	159,733.93	.00
390 390	Fire Education FUND	67,588.98	73,238.11	7,644.09	65,594.02	.00	65,594.02	.00
391 391	Women & Infants Food	# Grnt Prog FUND 211,342.93	2,997,462.19	2,997,112.54	349.65	36,349.98	-36,000.33	.00
393 393	Metropolitan Medical	Response-Contract	t Funds FUND 68,134.64	.00	68,134.64	.00	68,134.64	.00
396 396	Council Lobbying FUN	D 1,924.00	1,924.00	.00	1,924.00	.00	1,924.00	.00

CFSFA105

CITY OF CINCINNATI - DEPARTMENT OF FINANCE DIVISION OF ACCOUNTS AND AUDITS STATEMENT OF BALANCES

RESTRICTED FUNDS

AS	OF	06	/	30	/	2020

ORIGINAL ADJUSTED EXPENDITURES UNEXPENDED ENCUMBRANCE UNENCUMBERED PRE-ENCUMBERED AUTHORIZATION FND DEPT AUTHORIZATION AMOUNT BALANCE AMOUNT BALANCE AMOUNT 403 Yeatman's Cove Park Trust FUND 403 000 686,962.70 701,071.50 .00 701,071.50 .00 701,071.50 .00 405 Vending Program FUND 405 000 79,128.46 92,573.96 .00 92,573.96 .00 92,573.96 .00 411 Home Investment Trust FUND 4,161,662.00 1,999,308.18 .00 411 000 2,466,463.32 2,162,353.82 4,317,558.39 -2,155,204.57 412 Food Service License Fees FUND 402,749.81 1,644,200.71 1,033,503.01 610,697.70 3,459.00 607,238.70 .00 412 000 413 Swimming Pool License Fees FUND 413 000 41,072.03 101,561.51 61,520.66 40,040.85 .00 40,040.85 .00 414 Infectious Waste FUND 414 000 456.08 456.08 .00 456.08 .00 456.08 .00 415 Immunization Action Plan FUND 122,840.88 363,105.98 233,230.01 129,875.97 1,492.45 128,383.52 .00 420 Public Employee Assistance Pro FUND 420 000 269,988.89 793,684.69 325,342.95 .00 468,341.74 7,461.40 317,881.55 425 Heart Health In Ham County FUND 425 000 3,741.23 86,607.00 86,517.41 89.59 20,000.00 -19,910.41.00 428 Urban Forestry FUND 428 000 174,894.99 198,179.07 964.91 197,214.16 31,066.30 166,147.86 .00 430 Parks Private Endowment FUND 430 000 762,027.98 1,026,676.37 580,521.80 446,154.57 331,822.22 114,332.35 .00 435 Human Relations FUND 000 1,000.00 1,000.00 .00 1,000.00 .00 1,000.00 .00 435 436 Environmental Studies FUND 436 000 17,732.98 267,880.98 37,447.23 230,433.75 126,736.45 103,697.30 .00 438 Neighborhood Stabilization FUND 438 000 617,303.65 617,907.01 77.91 617,829.10 .00 617,829.10 .00 439 Affordable Housting Trust Fund FUND 439 000 1,000.00 1,300.00 .00 1,300.00 .00 1,300.00 .00 444 Armleder Projects FUND 1,711,976.13 1,747,143.19 1,747,143.19 .00 444 000 .00 .00 1,747,143.19 445 Emergency Shelter FUND 445 000 .00 1,092,499.80 892,499.80 200,000.00 110,123.64 89,876.36 .00 446 Health Network FUND 446 000 22,290.63 5,794,074.76 5,678,012.16 116,062.60 332,251.41 -216,188.81 .00 448 Health Care For The Homeless FUND 448 000 58,105.72 452,160.65 286,695.21 165,465.44 3,617.04 161,848.40 .00

CFSFA105

CITY OF CINCINNATI - DEPARTMENT OF FINANCE DIVISION OF ACCOUNTS AND AUDITS

STATEMENT OF BALANCES
RESTRICTED FUNDS

AS OF 06 / 30 / 2020

FND	DEPT	ORIGINAL AUTHORIZATION	ADJUSTED AUTHORIZATION	EXPENDITURES AMOUNT	UNEXPENDED BALANCE	ENCUMBRANCE AMOUNT	UNENCUMBERED BALANCE	PRE-ENCUMBERED AMOUNT
456 456	Public Safety Specia	al Projects FUND 24,165.13	26,215.13	1,684.00	24,531.13	8,807.26	15,723.87	.00
465 465	Housing Opp People W	•	981,730.91	981,730.91	.00	443,222.15	-443,222.15	.00
468 468	Avondale Equiv FUND	434,385.14	1,089,791.80	339,002.09	750,789.71	.00	750,789.71	.00
472 472	Fire Grants FUND	22,138.01	2,763,312.29	2,422,477.84	340,834.45	449,262.70	-108,428.25	.00
473 473	COVID-19 FUND 000	.00	15,498,196.47	.00	15,498,196.47	.00	15,498,196.47	.00
476 476	UASI Grant FUND	10,563.95	10,563.95	.00	10,563.95	.00	10,563.95	.00
478 478	Justice Assistance 6	Frant FUND 344,865.61	641,420.62	268,027.54	373,393.08	53,396.69	319,996.39	.00
479 479	FEMA - Flood 2018 F U	.00	248,206.19	248,206.19	.00	.00	.00	.00
480 480	Queensgate South Dis	st Equiv FUND 614,332.29	1,123,628.76	233,471.44	890,157.32	.00	890,157.32	.00
481 481	Downtown South/River	front Equivalent 3,876,844.65	FUND 10,441,624.53	6,370,599.16	4,071,025.37	1,000,957.59	3,070,067.78	.00
482 482	Downtown/OTR West Eq	quivalent FUND 4,107,206.28	7,508,459.99	2,393,185.09	5,115,274.90	66,358.00	5,048,916.90	.00
483 483	Downtown/OTR East Eq	guivalent FUND 8,358,162.88	18,128,673.17	6,823,489.38	11,305,183.79	.00	11,305,183.79	.00
484 484	Center Hill-Carthage	270,035.16	Equivalent FUND 301,728.28	9,171.89	292,556.39	.00	292,556.39	.00
485 485	Walnut Hills Equival	lent FUND 1,503,291.04	2,812,307.06	1,269,690.62	1,542,616.44	.00	1,542,616.44	.00
486 486	East Walnut Hills Eq	ruivalent FUND 1,749,408.39	2,806,821.75	521,322.42	2,285,499.33	.00	2,285,499.33	.00
487 487	CUF/Heights Equivale	ent FUND 3,773,871.94	6,622,052.90	2,245,891.32	4,376,161.58	1,050,000.00	3,326,161.58	.00
488 488	Corryville Equivaler	nt FUND 1,972,279.88	4,930,541.01	2,069,989.49	2,860,551.52	149,284.00	2,711,267.52	.00
489 489	Bond Hill Equivalent	371,296.70	703,473.71	96,926.80	606,546.91	.00	606,546.91	.00
490 490	Evanston Equivalent 000	FUND 800,033.96	1,079,975.56	192,975.88	886,999.68	.00	886,999.68	.00

CFSFA105 PAGE: 6

CITY OF CINCINNATI - DEPARTMENT OF FINANCE DIVISION OF ACCOUNTS AND AUDITS STATEMENT OF BALANCES

RESTRICTED FUNDS

AS OF 06 / 30 / 2020

ORIGINAL ADJUSTED EXPENDITURES UNEXPENDED ENCUMBRANCE UNENCUMBERED PRE-ENCUMBERED AUTHORIZATION FND DEPT AUTHORIZATION AMOUNT BALANCE AMOUNT AMOUNT BALANCE 491 Municipal Public Improvt Equiv FUND 491 000 3,262,527.39 10,276,565.01 5,975,624.94 4,300,940.07 236.06 4,300,704.01 .00 492 West Price Hill Equiv FUND 492 000 54,373.74 139,909.50 80,910.46 58,999.04 .00 58,999.04 .00 493 Price Hill Equiv FUND 94,060.64 .00 493 000 137,350.36 15,356.21 121,994.15 .00 121,994.15 494 East Price Hill Equiv FUND 309,360.45 278,801.75 523,722.26 214,361.81 .00 309,360.45 .00 494 000 495 Lower Price Hill Equiv FUND 495 338,653.27 405,583.11 19,479.80 386,103.31 .00 386,103.31 .00 496 Westwood 1 Equiv FUND 496 000 113,451.65 172,256.67 17,179.89 155,076.78 155,076.78 .00 .00 497 Westwood 2 Equiv FUND 21,946.77 000 57,448.32 53,269.26 4,179.06 .00 4,179.06 .00 498 Madisonville Equiv FUND 1,037,256.30 2,921,248.29 1,278,879.79 .00 498 000 1,642,368.50 .00 1,642,368.50 499 Oakley Equiv FUND .00 .00 499 000 1,173,924.51 2,341,082.33 525,519.85 1,815,562.48 1,815,562.48 601 Prepaid Property Settlement FUND 601 224,333.85 389,466.72 .00 389,466.72 .00 389,466.72 .00 604 Unclassified Receipts FUND 604 000 105,183.01 13,058.09 .00 13,058.09 .00 13,058.09 .00 605 Undistributed City Income Tax FUND 000 6,539,594.50 7,939,594.50 .00 7,939,594.50 .00 7,939,594.50 .00 605 608 Federal Taxes W/H FUND 608 000 67,584.84 36,294.93 .00 36,294.93 .00 36,294.93 .00 610 United Way Withholding FUND 610 000 19,255.03 19,255.03 .00 19,255.03 .00 19,255.03 .00 611 Union Dues Withholding FUND 611 000 20,700.71 37,664.77 .00 37,664.77 .00 37,664.77 .00 612 State Pension Systems W/H FUND 1,847,986.81 .00 612 000 3,324,162.58 1,847,986.81 .00 .00 1,847,986.81 614 Employee Salary W/H FUND 614 000 54,972.93 65,730.47 .00 65,730.47 .00 65,730.47 .00 615 Ohio Sales Tax Deposits FUND 615 000 49,352.88 69,639.37 .00 69,639.37 .00 69,639.37 .00 616 Fire Insurance Escrow FUND 616 000 1,022,574.41 1,232,182.23 .00 1,232,182.23 20,000.00 1,212,182.23 .00

CFSFA105

7

PAGE:

CITY OF CINCINNATI - DEPARTMENT OF FINANCE DIVISION OF ACCOUNTS AND AUDITS

STATEMENT OF BALANCES RESTRICTED FUNDS

AS OF 06 / 30 / 2020

FND	DEPT	ORIGINAL AUTHORIZATION	ADJUSTED AUTHORIZATION	EXPENDITURES AMOUNT	UNEXPENDED BALANCE	ENCUMBRANCE AMOUNT	UNENCUMBERED BALANCE	PRE-ENCUMBERED AMOUNT
617 617	Admissions Tax Bonds	FUND 39,029.16	41,174.16	.00	41,174.16	.00	41,174.16	.00
618 618	Towing Charges Priva	te Operatr FUND 81,068.44	124,814.59	.00	124,814.59	342,859.59	-218,045.00	.00
619 619	State Food Service D	eposits FUND 41,941.42	41,883.21	.00	41,883.21	.00	41,883.21	.00
621 621	State Vital Statisti	cs Deposit FUND 770,163.41	757,207.59	.00	757,207.59	.00	757,207.59	.00
622 622	State Swimming Pool	Deposits FUND 1,911.52	6,401.52	.00	6,401.52	.00	6,401.52	.00
623 623	Street Restoration F	UND 1,585,215.69	2,093,666.03	.00	2,093,666.03	.00	2,093,666.03	.00
625 625	Inspection Private S	t And Sewe FUND 394,043.39	240,717.25	.00	240,717.25	.00	240,717.25	.00
626 626	Unclaimed Wages & Ot.	her Pay FUND 307,923.89	306,934.20	.00	306,934.20	.00	306,934.20	.00
627 627	Deferred Compensation	n W/H FUND 24,383.29	34,814.71	.00	34,814.71	.00	34,814.71	.00
628 628	State Income Tax W/H	FUND 32,667.88	37,366.47	.00	37,366.47	.00	37,366.47	.00
630 630	Cable Access Managem	ent FUND 655,225.56	592,107.92	.00	592,107.92	13,670.11	578,437.81	.00
632 632	Local And School Wit	hholding FUND 36,243.67	38,445.56	.00	38,445.56	.00	38,445.56	.00
634 634	Buildings Escrow Dep	osits FUND 158,325.22	138,845.91	.00	138,845.91	.00	138,845.91	.00
635 635	Buildings State Surc.		17,898.93	.00	17,898.93	.00	17,898.93	.00
636	Flexible Benefit Pro		1,086,031.10	.00	1,086,031.10	106,272.00	979,759.10	.00
639	Police Property Room	•	3,668,253.83	.00	3,668,253.83	.00	3,668,253.83	.00
702	Enterprise Technolog	y Solutions FUND)					
702	000	1,960,950.59	6,903,057.48	4,534,028.97	2,369,028.51	2,928,327.34	-559,298.83	.00
704 704	MSD Capital Improvem 000 1	ents FUND 25,467,732.84	212,263,882.181	5,118,328.25	97,145,553.93	122,197,359.35	-25,051,805.42	.00
706 706	W.M. Ampt Endowment .	FUND 129,534.70	130,618.89	.00	130,618.89	.00	130,618.89	.00

CFSFA105 PAGE: 8

CITY OF CINCINNATI - DEPARTMENT OF FINANCE DIVISION OF ACCOUNTS AND AUDITS STATEMENT OF BALANCES

STATEMENT OF BALANCES
RESTRICTED FUNDS

AS OF 06 / 30 / 2020

FND	DEPT	ORIGINAL AUTHORIZATION	ADJUSTED 1	EXPENDITURES AMOUNT	UNEXPENDED BALANCE	ENCUMBRANCE AMOUNT	UNENCUMBERED BALANCE	PRE-ENCUMBERED AMOUNT
707 707	Groesbeck Endowment	FUND 37,163.91	38,467.46	.00	38,467.46	.00	38,467.46	.00
708 708	Schmidlapp Park Mus	ic FUND 50,631.42	51,327.43	.00	51,327.43	.00	51,327.43	.00
711 711	Risk Management FUN	D 19,515,189.41	113,213,180.478	2,696,688.10	30,516,492.37	17,355,432.00	13,161,060.37	.00
715 715	Convention Facility	Authority FUND 1,777,891.27	2,178,617.98	32,266.50	2,146,351.48	1,496.50	2,144,854.98	.00
721 721	Crosley Field Compl	ex-Trustee FUND .00	6,186.56	6,186.56	.00	.00	.00	.00
751 751	Recreation PIF FUND	205,681.22	309,360.44	1,778.85	307,581.59	.00	307,581.59	.00
752 752	Park Board PIF FUND	2,389,671.97	2,573,981.12	161,500.00	2,412,481.12	.00	2,412,481.12	.00
753 753	Expressways/Gateway	s PIF FUND 1,173,049.03	1,553,480.69	4,145.59	1,549,335.10	.00	1,549,335.10	.00
754 754	Working Capital Res	erve FUND 28,923,819.15	32,718,657.65	.00	32,718,657.65	.00	32,718,657.65	.00
756 756	Water Works PIF FUN	D 63,382,464.11	102,869,913.404	5,294,910.74	57,575,002.66	10,990,136.49	46,584,866.17	.00
757 757	Miscellaneous PIF F	UND 8,438,491.86	5,537,752.42	1,804,219.35	3,733,533.07	.00	3,733,533.07	.00
758 758	Income Tax PIF FUND	26,179,739.65	47,904,121.141	9,006,571.46	28,897,549.68	.00	28,897,549.68	.00
761 761	Special Housing PIF	FUND 1,646,103.09	3,170,123.03	.00	3,170,123.03	.00	3,170,123.03	.00
762 762	Urban Redev Tax Inc	rmt Equivlt FUND 7,993,672.79	14,447,340.52	9,520,985.78	4,926,354.74	.00	4,926,354.74	.00
763 763	Urban Redev Tax Inc	rmt Equivlt II F 151,560.82	UND 3,623,576.53	3,526,577.00	96,999.53	309,249.09	-212,249.56	.00
791 791	Sidewalk Assessment	s FUND 1,280,833.83	1,557,478.13	234,730.47	1,322,747.66	181,661.69	1,141,085.97	.00
792 792	Forestry Assessment	s FUND 1,696,526.57	3,926,066.47	1,823,842.48	2,102,223.99	391,811.85	1,710,412.14	.00
793 793	Blem Assessment FUN	ס 598,381.89	1,412,052.17	495,575.19	916,476.98	63,556.76	852,920.22	.00
794 794	Private Street Dedi	cation FUND 230,683.81	238,398.78	434.52	237,964.26	.00	237,964.26	.00

CFSFA105

9

PAGE:

CITY OF CINCINNATI - DEPARTMENT OF FINANCE DIVISION OF ACCOUNTS AND AUDITS STATEMENT OF BALANCES

RESTRICTED FUNDS

AS OF 06 / 30 / 2020

ORIGINAL ADJUSTED EXPENDITURES UNEXPENDED ENCUMBRANCE UNENCUMBERED PRE-ENCUMBERED AUTHORIZATION AUTHORIZATION AMOUNT AMOUNT FND DEPT BALANCE AMOUNT BALANCE 795 Downtown Special Improvemt FUND 2,959,582.54 2,959,582.54 .00 .00 .00 .00 826 Street Improvement FUND 826 000 .00 .00 .00 .00 .00 .00 .00 846 Stormwater Improvement FUND 17,387.00 .00 .00 .00 .00 .00 846 000 .00 852 Urban Renewal Tax Increment FUND 30,633.29 30,633.29 .00 852 000 6,228.80 30,633.29 .00 .00 858 Street Improvement FUND 1,598.14 .00 .00 .00 .00 .00 .00 861 Public Building Improvements FUND .00 .00 .00 .00 .00 .00 862 Urban Development FUND 862 000 37,661.15 31,161.15 31,161.15 31,161.15 .00 .00 .00 864 Automotive And Other Equip FUND .00 .00 .00 .00 .00 .00 870 Street Improvement FUND 39,248.32 870 000 .00 .00 .00 .00 .00 .00 882 Master Lease Program FUND 882 000 .00 1,223,688.46 1,223,688.46 .00 2,382,535.70 -2,382,535.70 .00 883 Revolving Energy Loan FUND 883 000 267,832.50 517,832.50 .00 517,832.50 .00 517,832.50 .00 885 Water Works Improvement FUND 885 000 1,665,377.46 1,847,079.12 1,039,525.36 807,553.76 653,707.21 153,846.55 .00 886 Water Works Improvement FUND 886 000 .00 9,346,975.19 8,728,463.31 618,511.88 25,660,361.31 -25,041,849.43 .00 899 Water Works Improvement FUND 899 000 875,692.92 979,075.60 979,075.60 .00 .00 .00 .00 980 Capital Projects FUND 980 000 113,961,998.41 238,027,118.7302,340,595.78 135,686,522.95 101,820,922.39 33,865,600.56 .00

CFSFA105

10

PAGE:



September 10, 2020

To: Mayor and Members of City Council

From: Paula Boggs Muething, Interim City Manager

Subject: Emergency Ordinance - Urban League Moral Obligation

Attached is an Emergency Ordinance captioned:

AUTHORIZING the payment of \$7,152.91 as a moral obligation to the Urban League of Greater Southwestern Ohio for services provided to the City as part of the Cincinnati Initiative to Reduce Violence related to the continued and uninterrupted deployment of Community Engagement Specialists to targeted neighborhoods affected by gun violence.

Approval of this Emergency Ordinance authorizes the payment of \$7,152.91 as a moral obligation to the Urban League of Greater Southwestern Ohio for services provided to the City as part of the Cincinnati Initiative to Reduce Violence (CIRV) related to the continued and uninterrupted deployment of Community Engagement Specialists to targeted neighborhoods affected by gun violence.

The current contract with the Urban League of Greater Cincinnati did not begin until December 1, 2019. Costs were incurred by the Urban League of Greater Southwestern Ohio for services provided prior to this date to minimize disruption to the deployment of Community Engagement Specialists to neighborhoods affected by gun violence, which necessitates a moral obligation payment.

This Emergency Ordinance also authorizes the Finance Director to make a payment of \$7,152.91 from the City Manager's Office General Fund non-personnel operating budget account no. 050x101x5000x7289, to the Urban league of Greater Southwestern Ohio as a moral obligation of the City of Cincinnati, for services related to the continued and uninterrupted deployment of Community Engagement Specialists to targeted neighborhoods affected by gun violence as part of the Cincinnati Initiative to Reduce Violence. Sufficient funds are available for this expense.

The reason for the emergency is the immediate need to pay the Urban League of Greater Southwestern Ohio for work performed by Community Engagement Specialists prior to the execution of a contract on December 1, 2019.

The Administration recommends passage of this Emergency Ordinance.

cc: Christopher A. Bigham, Assistant City Manager Karen Alder, Finance Director

Attachment

EMERGENCY

KKF

- 2020

AUTHORIZING the payment of \$7,152.91 as a moral obligation to the Urban League of Greater Southwestern Ohio for services provided to the City as part of the Cincinnati Initiative to Reduce Violence related to the continued and uninterrupted deployment of Community Engagement Specialists to targeted neighborhoods affected by gun violence.

WHEREAS, the City of Cincinnati, as part of the Cincinnati Initiative to Reduce Violence, entered into a contract with the Urban League of Greater Southwestern Ohio for the continued deployment of Community Engagement Specialists to targeted neighborhoods affected by gun violence; and

WHEREAS, the contract with the Urban League of Greater Southwestern Ohio was signed on November 25, 2019 but did not begin until December 1, 2019; and

WHEREAS, costs were incurred by the Urban League of Greater Southwestern Ohio for services provided to the City prior to this date to minimize disruption to the deployment of Community Engagement Specialists to neighborhoods affected by gun violence; and

WHEREAS, sufficient funds are available from the City Manager's Office General Fund non-personnel operating budget account no. 050x101x5000x7289 to pay for these costs incurred by the Urban League of Greater Southwestern Ohio; and

WHEREAS, the Cincinnati City Council desires to provide payment for such services in the amount of \$7,152.91; now, therefore,

BE IT ORDAINED by the Council of the City of Cincinnati, State of Ohio:

Section 1. That the Finance Director is authorized to make a payment of \$7,152.91 from the City Manager's Office General Fund non-personnel operating budget account no. 050x101x5000x7289, to the Urban League of Greater Southwestern Ohio as a moral obligation of the City of Cincinnati, for payment of charges owed for services related to the continued and uninterrupted deployment of Community Engagement Specialists to targeted neighborhoods affected by gun violence as part of the Cincinnati Initiative to Reduce Violence.

Section 2. That the proper City officials are authorized to do all things necessary and proper to carry out the provisions of Section 1 hereof.

Section 3. That this ordinance shall be an emergency measure necessary for the preservation of the public peace, health, safety, and general welfare and shall, subject to the terms of Article II, Section 6 of the Charter, be effective immediately. The reason for the emergency is the immediate need to pay the Urban League of Greater Southwestern Ohio for work performed by Community Engagement Specialists prior to the execution of a contract on December 1, 2019.

Passed:		, 2020		
		_	John Cranley, Mayor	
Attest:	 Clerk			



September 10, 2020

To: Mayor and Members of City Council

From: Paula Boggs Muething, Interim City Manager

Subject: Ordinance - Children's Hospital Grant for Hirsch Recreation Center

Attached is an Ordinance captioned:

AUTHORIZING the City Manager to apply for, accept, and appropriate a grant from the Cincinnati Children's Hospital Medical Center in the amount of \$12,750 for the purpose of providing funding in support of Hirsch Recreation Community Programming to increase the programming capacity of the Hirsch Recreation Center for members of the Avondale community; and further AUTHORIZING the Finance Director to deposit the donated funds in Fund 319, "Contributions for Recreation Purposes."

This Ordinance authorizes the City Manager to apply for, accept and appropriate a grant in an amount up to \$12,500 from the Cincinnati Children's Hospital Medical Center for the purpose of providing funding in support of Hirsch Recreation Community Programming to increase the programming capacity of the Hirsch Recreation Center for members of the Avondale community.

This Ordinance also authorizes the Finance Director to deposit the grant funds in Fund 319, "Contributions for Recreation Purposes."

There is no match requirement associated with the acceptance of this grant, and there will be no new FTE associated with the acceptance of this grant.

This Ordinance is in accordance with the "Collaborate" goal to "Work in synergy with the Cincinnati community," as described on page 209 of Plan Cincinnati (2012).

The Administration recommends passage of this Ordinance.

cc: Christopher A. Bigham, Assistant City Manager Karen Alder, Finance Director

Attachment



AUTHORIZING the City Manager to apply for, accept, and appropriate a grant from the Cincinnati Children's Hospital Medical Center in the amount of \$12,750 for the purpose of providing funding in support of Hirsch Recreation Community Programming to increase the programming capacity of the Hirsch Recreation Center for members of the Avondale community; and further AUTHORIZING the Finance Director to deposit the donated funds in Fund 319, "Contributions for Recreation Purposes."

WHEREAS, the Cincinnati Children's Hospital Medical Center is offering a grant in an amount up to \$12,750 in support of Hirsch Recreation Community Programming to increase the programming capacity of the Hirsch Recreation Center for members of the Avondale community; and

WHEREAS, there are no new FTEs associated with this grant; and

WHEREAS, no local match is required; and

WHEREAS, acceptance of this grant is in accordance with the "Collaborate" goal to "Work in synergy with the Cincinnati community," as described on page 209 of Plan Cincinnati (2012); now, therefore,

BE IT ORDAINED by the Council of the City of Cincinnati, State of Ohio:

Section 1. That the City Manager is hereby authorized to apply for, accept, and appropriate a grant from the Cincinnati Children's Hospital Medical Center in the amount of \$12,750 for the purpose of providing funding in support of Hirsch Recreation Community Programming to increase the programming capacity of the Hirsch Recreation Center for members of the Avondale community.

Section 2. That the Director of Finance is hereby authorized to receive and deposit the donation resources into Fund 319, "Contributions for Recreation Purposes."

Section 3. That the proper City officials are authorized to use and expend the sum of up to \$12,750 in accordance with the terms of the grants and Sections 1 and 2 hereof.

S	Section 4. That this ordinance shall ta	ke effect a	nd be in force from and after the earliest
period a	allowed by law.		
Passed:		, 2020	
			John Cranley, Mayor
Attest: _		_	
	Clerk		



September 10, 2020

To: Mayor and Members of City Council

From: Paula Boggs Muething, Interim City Manager

Subject: Ordinance - National Recreation and Parks Association Grant

Attached is an Ordinance captioned:

AUTHORIZING the City Manager to apply for, accept, and appropriate a grant from the National Recreation and Parks Association Summer Meals Support Program in the amount of \$10,000 to provide emergency funding relief to support sustained operations of meal programs that have been severely impacted by the COVID-19 pandemic throughout the summer of 2020; and further AUTHORIZING the Finance Director to deposit the donated funds in Fund 319, "Contributions for Recreation Purposes."

This Ordinance authorizes the City Manager to apply for, accept and appropriate a grant in an amount up to \$10,000 from the National Recreation and Parks Association Summer Meals Support Program to provide emergency funding relief to support sustained operations of meal programs that have been severely impacted by the COVID-19 pandemic throughout the summer of 2020.

This Ordinance also authorizes the Finance Director to deposit the grant funds in Fund 319, "Contributions for Recreation Purposes."

There is no match requirement associated with the acceptance of this grant, and there will be no new FTE associated with the acceptance of this grant.

This Ordinance is in accordance with the "Collaborate" goal to "Work in synergy with the Cincinnati community," as described on page 209 of Plan Cincinnati (2012).

The Administration recommends passage of this Ordinance.

cc: Christopher A. Bigham, Assistant City Manager Karen Alder, Finance Director

Attachment



AUTHORIZING the City Manager to apply for, accept, and appropriate a grant from the National Recreation and Parks Association Summer Meals Support Program in the amount of \$10,000 to provide emergency funding relief to support sustained operations of meal programs that have been severely impacted by the COVID-19 pandemic throughout the summer of 2020; and further AUTHORIZING the Finance Director to deposit the donated funds in Fund 319, "Contributions for Recreation Purposes."

WHEREAS, the National Recreation and Parks Association Summer Meals Support Program is offering a grant in an amount up to \$10,000 to provide emergency funding relief to support sustained operations of meal programs that have been severely impacted by the COVID-19 pandemic throughout the summer of 2020; and

WHEREAS, there are no new FTEs associated with this grant; and

WHEREAS, no local match is required; and

WHEREAS, acceptance of this grant is in accordance with the "Collaborate" goal to "Work in synergy with the Cincinnati community," as described on page 209 of Plan Cincinnati (2012); now, therefore,

BE IT ORDAINED by the Council of the City of Cincinnati, State of Ohio:

Section 1. That the City Manager is hereby authorized to apply for, accept, and appropriate a grant from the National Recreation and Parks Association Summer Meals Support Program in the amount of \$10,000 to provide emergency funding relief to support sustained operations of meal programs that have been severely impacted by the COVID-19 pandemic throughout the summer of 2020.

Section 2. That the Director of Finance is hereby authorized to receive and deposit the donation resources into Fund 319, "Contributions for Recreation Purposes."

Section 3. That the proper City officials are authorized to use and expend the sum of up to \$10,000 in accordance with the terms of the grants and Sections 1 and 2 hereof.

Se	ection 4. That this ordinance sha	all take effect and b	be in force from and after the earliest
period all	lowed by law.		
Passed: _		, 2020	
			John Cranley, Mayor
Attest:			
	Clerk		



September 10, 2020

To: Mayor and Members of City Council

From: Paula Boggs Muething, Interim City Manager

Subject: Ordinance - Multiple Donations to Cincinnati Recreation

Commission

Attached is an Ordinance captioned:

AUTHORIZING the City Manager to accept and appropriate monetary donations from the Cincinnati Recreation Foundation on behalf of the Cincinnati Children's Hospital Medical Center in an amount up to \$15,000 for the purpose of providing financial resources for Cincinnati Recreation Commission's summer camp activities for youth and families; SALT Ministries in the amount of \$3,200 for the purpose providing financial resources in the form of swim admission passes for Avondale community youth to swim at Hirsch Recreation Center Pools; the Rock By the Sea in the amount of \$5,000 for the purpose of providing financial resources for Avondale community youth to swim at Hirsch Recreation Center Pool; and the Avondale Development Corporation in the amount of \$4,000 for the purpose of providing financial resources for the Avondale Community youth to attend Cincinnati Recreation Commission summer camp activities; and AUTHORIZING the Finance Director to deposit the donated funds in Fund 319, "Contributions for Recreation Purposes."

This Ordinance authorizes the City Manager to accept and appropriate monetary donations from the Cincinnati Recreation Foundation on behalf of four community organizations:

The Cincinnati Children's Hospital Medical Center is offering a donation to the Cincinnati Recreation Foundation ("CRF") in an amount up to \$15,000 for the purpose of providing financial resources for Cincinnati Recreation Commission's ("CRC") summer camp activities for youth and families.

SALT Ministries is offering a donation to the CRF in an amount up to \$3,200 for the purpose providing financial resources in the form of swim admission passes for Avondale community youth to swim at Hirsch Recreation Center Pools.

The Rock By the Sea organization is offering a donation to the CRF in an amount up to \$5,000 for the purpose of providing financial resources for Avondale community youth to swim at Hirsch Recreation Center Pool.

The Avondale Development Corporation is offering a donation to the CRF in an amount up to \$4,000 for the purpose of providing financial resources for the Avondale Community youth to attend CRC summer camp activities.

This Ordinance also authorizes the Finance Director to deposit the donated funds in Fund 319, "Contributions for Recreation Purposes."

There is no match requirement associated with the acceptance of these donations and there will be no new FTE associated with the acceptance of this donations.

This Ordinance is in accordance with the "Collaborate" goal to "Work in synergy with the Cincinnati community," as described on page 209 of Plan Cincinnati (2012).

The Administration recommends passage of this Ordinance.

cc: Christopher A. Bigham, Assistant City Manager Karen Alder, Finance Director

Attachment



- 2020

AUTHORIZING the City Manager to accept and appropriate monetary donations from the Cincinnati Recreation Foundation on behalf of the Cincinnati Children's Hospital Medical Center in an amount up to \$15,000 for the purpose of providing financial resources for Cincinnati Recreation Commission's summer camp activities for youth and families; SALT Ministries in the amount of \$3,200 for the purpose of providing financial resources in the form of swim admission passes for Avondale community youth to swim at Hirsch Recreation Center Pools; the Rock By the Sea in the amount of \$5,000 for the purpose of providing financial resources for Avondale community youth to swim at Hirsch Recreation Center Pool; and the Avondale Development Corporation in the amount of \$4,000 for the purpose of providing financial resources for the Avondale Community youth to attend Cincinnati Recreation Commission summer camp activities; and AUTHORIZING the Finance Director to deposit the donated funds in Fund 319, "Contributions for Recreation Purposes."

WHEREAS, the Cincinnati Children's Hospital Medical Center is offering a donation to the Cincinnati Recreation Foundation ("CRF") in an amount up to \$15,000 for the purpose of providing financial resources for Cincinnati Recreation Commission's ("CRC") summer camp activities for youth and families; and

WHEREAS, SALT Ministries is offering a donation to the CRF in an amount up to \$3,200 for the purpose of providing financial resources in the form of swim admission passes for Avondale community youth to swim at Hirsch Recreation Center Pools; and

WHEREAS, the Rock By the Sea is offering a donation to the CRF in an amount up to \$5,000 for the purpose of providing financial resources for Avondale community youth to swim at Hirsch Recreation Center Pool; and

WHEREAS, the Avondale Development Corporation is offering a donation to the CRF in an amount up to \$4,000 for the purpose of providing financial resources for the Avondale Community youth to attend CRC summer camp activities; and

WHEREAS, the funds which have been donated to the CRF are to be donated by CRF to the CRC and are to be used to achieve the intended purpose of providing funding for various CRC program activities, and supporting program special events for youth and families; and

WHEREAS, there are no new FTEs associated with these donations; and

WHEREAS, no local match is required; and

WHEREAS, acceptance of these donations is in accordance with the "Collaborate" goal to "Work in synergy with the Cincinnati community," as described on page 209 of Plan Cincinnati (2012); now, therefore,

BE IT ORDAINED by the Council of the City of Cincinnati, State of Ohio:

Section 1. That the City Manager is hereby authorized to accept and appropriate monetary donations from the Cincinnati Recreation Foundation on behalf of the Cincinnati Children's Hospital Medical Center in an amount up to \$15,000; SALT Ministries in the amount of \$3,200; the Rock By the Sea in the amount of \$5,000; and the Avondale Development Corporation in the amount of \$4,000 for the purpose of providing funding for various Cincinnati Recreation Commission program activities for youth and families.

Section 2. That the Director of Finance is hereby authorized to receive and deposit the donation resources into Fund 319, "Contributions for Recreation Purposes."

Section 3. That the proper City officials are authorized to use and expend the sum of up to \$27,200 in accordance with the terms of the grants and Sections 1 and 2 hereof.

Section 4. That this ordinance shall take effect and be in force from and after the earliest period allowed by law.

Passed:		, 2020	
			John Cranley, Mayor
Attest:	Clerk		



September 10, 2020

To: Mayor and Members of City Council

From: Paula Boggs Muething, Interim City Manager

Subject: Emergency Ordinance - FY 2020 Edward Byrne Memorial

Justice Assistance Grant

Attached is an Emergency Ordinance captioned:

AUTHORIZING the City Manager to apply for, accept, and appropriate a grant of up to \$253,800 from the United States Department of Justice, Bureau of Justice Assistance, Edward Byrne Memorial Justice Assistance Grant (JAG) Program, FY 2020 Local Solicitation (CFDA #16.738); and further AUTHORIZING the City Manager to appropriate the grant proceeds in the total amount of up to \$253,800 for purposes of funding the Police Visibility Overtime Program, the Sexual Assault Advocate Program contract with Women Helping Women, and Hamilton County Pre-Trial Services.

This Emergency Ordinance would authorize the City Manager to apply for, accept, and appropriate a grant in an amount up to \$253,800 from the Office of Criminal Justice Services, Edward Byrne Memorial Justice Assistance Grant (JAG) (CDFA # 16.378). This grant, the 2020 Edward Byrne Memorial Justice Assistance Grant Program (JAG), is shared with Hamilton County, a 50/50 split, with the City receiving an additional 10% for administration for a total of \$139,590 (with \$114,210 to Hamilton County Pre-Trial Services). The Police Department will use the grant funds for Police Visibility Overtime (PVO) and a Sexual Assault Advocate contract with Women Helping Women. There is no FTE or local match requirement.

This Emergency Ordinance would also authorize the Finance Director to deposit the grant funds into Justice Assistance Grant Fund 478, Project Account No. 20JAG.

As the grant application deadline was August 19, 2020, the Cincinnati Police Department has applied for this grant prior to this Emergency Ordinance receiving approval from the City Council. Should this Emergency Ordinance not be approved, the grant funding will not be accepted.

This Emergency Ordinance is in accordance with the "Live" goal to "Create a more livable community" as described on page 156 of Plan Cincinnati (2012).

The reason for the emergency is the need to immediately accept the funds when awarded in September 2020.

The Administration recommends passage of this Emergency Ordinance.

Christopher A. Bigham, Assistant City Manager cc: Karen Alder, Finance Director

Attachment



EMERGENCY

CFG

- 2020

AUTHORIZING the City Manager to apply for, accept, and appropriate a grant of up to \$253,800 from the United States Department of Justice, Bureau of Justice Assistance, Edward Byrne Memorial Justice Assistance Grant (JAG) Program, FY 2020 Local Solicitation (CFDA #16.738); and further AUTHORIZING the City Manager to appropriate the grant proceeds in the total amount of up to \$253,800 for purposes of funding the Police Visibility Overtime Program, the Sexual Assault Advocate Program contract with Women Helping Women, and Hamilton County Pre-Trial Services.

WHEREAS, there is available from the United States Department of Justice, Bureau of Justice Assistance, Edward Byrne Memorial Justice Assistance Grant Program (CFDA #16.738), a grant of up to \$253,800 to be jointly awarded to the City of Cincinnati and Hamilton County; and

WHEREAS, the terms of the grant application require that the City of Cincinnati and Hamilton County jointly apply for the grant and enter into a Memorandum of Understanding specifying the terms under which the grant will be divided between the City and the County; and

WHEREAS, the Memorandum of Understanding will specify that the grant will be divided equally, minus a 10% administrative fee that the City will charge the County, so that the City of Cincinnati will receive up to \$139,590 and Hamilton County will receive up to \$114,210; and

WHEREAS, the Cincinnati Police Department will use the City's portion of the grant for the Police Visibility Overtime Program and the Sexual Assault Advocate Program contract with Women Helping Women; and

WHEREAS, there are no local matching funds or FTE increases associated with the grant; and

WHEREAS, as the grant deadline was August 19, 2020, the Cincinnati Police Department will have applied for the grant prior to approval of this ordinance; however, no grant funds will be accepted prior to approval of this item; and

WHEREAS, the grant is in accordance with the "Live" goal to "create a more livable community" as described on page 156 of Plan Cincinnati (2012); now, therefore,

BE IT ORDAINED by the Council of the City of Cincinnati, State of Ohio:

Section 1. That the City Manager is hereby authorized to apply for and accept a grant of

up to \$253,800 from the United States Department of Justice, Bureau of Justice Assistance,

Edward Byrne Memorial Justice Assistance Grant Program, FY 2020 Local Solicitation (CFDA

#16.738), and to enter into a Memorandum of Understanding with Hamilton County specifying

the terms of the joint award to divide the grant proceeds equally, minus a 10% administrative fee

that the City will charge the County, so that the City of Cincinnati will receive up to \$139,590, and

Hamilton County will receive up to \$114,210.

Section 2. That the City Manager is hereby authorized to appropriate the grant proceeds

in the total amount of up to \$253,800 for the purpose of funding the Police Visibility Overtime,

the Sexual Assault Advocate Program contract with Women Helping Women, and Hamilton

County Pre-Trial Services.

Section 3. That the Director of Finance is authorized to deposit the grant funds into Justice

Assistance Grant Fund 478, project account no. 20JAG.

Section 4. That the proper City officials are authorized to use and expend said funds in

compliance with the terms of the grant and Sections 1 through 3 herein.

Section 5. That this ordinance shall be an emergency measure necessary for the

preservation of the public peace, health, safety, and general welfare and shall, subject to the terms

of Article II, Section 6 of the Charter, be effective immediately. The reason for the emergency is

the need to immediately accept the funds when awarded in September 2020.

2020

City of Cincinnati



August 5, 2020

To: Mayor and Members of City Council

From: Paula Boggs Muething, Interim City Manager

Subject: Ordinance: MODIFYING the salary range schedule for the classification

of Public Employees Assistance Program Coordinator

Attached is an ordinance captioned:

MODIFYING the salary range schedule for the classification of Public Employees Assistance Program Coordinator by amending existing Section 219 of Division 0, Chapter 307 of the Cincinnati Municipal Code, in order to establish a new salary range schedule for Public Employees Assistance Program Coordinator

The Human Resources Director has approved the request for this ordinance to modify the salary schedule for the employment classification of Public Employees Assistance Program Coordinator. The Department of Human Resources has done due diligence and conducted appropriate evaluation to ensure that the new salary schedule and classification title is consistent with similar positions with factors considered throughout the evaluation process including, scope of work and responsibility. The creation of the classification is necessary to fit the needs of the City, and consistent with the organizational changes described herein.

City Administration recommends passage of this ordinance.

cc: William M. Brown, Human Resources Director

EMERGENCY

AEP

- 2020

MODIFYING the salary range schedule for the classification of Public Employees Assistance Program Coordinator by amending existing Section 219 of Division 0, Chapter 307 of the Cincinnati Municipal Code, in order to establish a new salary range schedule for said classification.

WHEREAS, the City of Cincinnati Human Resources Department recommends a modification to the current salary range for the classification of Public Employees Assistance Program Coordinator to enhance marketability and competitiveness in the job market; and

WHEREAS, the City's Human Resources Department conducted a market analysis to further assess the compensation range against industry trends, and the research determined that the City was below market as it relates to the position of Public Employees Assistance Program Coordinator and confirmed the need for adjustment of the salary range to ensure competitiveness within the industry; and

WHEREAS, the Human Resources Department has done due diligence and conducted appropriate internal comparisons to ensure that the new salary range is consistent with the scope of services and the level of responsibility of the position of Public Employees Assistance Program Coordinator; now, therefore,

BE IT ORDAINED by the Council of the City of Cincinnati, State of Ohio:

Section 1. That existing Section 219 of Division 0, Chapter 307 of the Cincinnati Municipal Code is hereby amended as shown below:

Classification	Minimum Annual	Maximum Annual	
Public Employees Assistant Program Coordinator	ce \$60,844 \$86,897.80	\$91,306 <u>\$120,914.94</u>	

Section 2. That the proper City officials are hereby authorized to do all things necessary to carry out the terms of Section 1 herein.

Section 3. That this ordinance shall be an emergency measure necessary for the preservation of the public peace, health, safety, and general welfare and shall, subject to the terms of Article II, Section 6 of the Charter, be effective immediately. The reason for the emergency is

the immediate need to adjust the salary range	e of the Public Employees Assistance Program
Coordinator classification to ensure competitive	retention and recruitment.
Passed:,	2020
	John Cranley, Mayor
Attest:Clerk	
Deletions are struck through. Additions are und	erlined

City of Cincinnati



August 5, 2020

To:

Mayor and Members of City Council

From:

Paula Boggs Muething, Interim City Manager CAB FRM 202000985

Subject: Ordinance: MODIFYING the salary range schedule for the classification

of Public Employees Assistance Program Coordinator

Attached is an ordinance captioned:

MODIFYING the salary range schedule for the classification of Public Employees Assistance Program Coordinator by amending existing Section 219 of Division 0, Chapter 307 of the Cincinnati Municipal Code, in order to establish a new salary range schedule for Public Employees Assistance Program Coordinator

The Human Resources Director has approved the request for this ordinance to modify the salary schedule for the employment classification of Public Employees Assistance Program Coordinator. The Department of Human Resources has done due diligence and conducted appropriate evaluation to ensure that the new salary schedule and classification title is consistent with similar positions with factors considered throughout the evaluation process including, scope of work and responsibility. The creation of the classification is necessary to fit the needs of the City, and consistent with the organizational changes described herein.

City Administration recommends passage of this ordinance.

cc: William M. Brown, Human Resources Director

EMERGENCY

City of Cincinnati

AEP

BWG

An Ordinance No. 296

- 2020

MODIFYING the salary range schedule for the classification of Public Employees Assistance Program Coordinator by amending existing Section 219 of Division 0, Chapter 307 of the Cincinnati Municipal Code, in order to establish a new salary range schedule for said classification.

WHEREAS, the City of Cincinnati Human Resources Department recommends a modification to the current salary range for the classification of Public Employees Assistance Program Coordinator to enhance marketability and competitiveness in the job market; and

WHEREAS, the City's Human Resources Department conducted a market analysis to further assess the compensation range against industry trends, and the research determined that the City was below market as it relates to the position of Public Employees Assistance Program Coordinator and confirmed the need for adjustment of the salary range to ensure competitiveness within the industry; and

WHEREAS, the Human Resources Department has done due diligence and conducted appropriate internal comparisons to ensure that the new salary range is consistent with the scope of services and the level of responsibility of the position of Public Employees Assistance Program Coordinator; now, therefore,

BE IT ORDAINED by the Council of the City of Cincinnati, State of Ohio:

Section 1. That existing Section 219 of Division 0, Chapter 307 of the Cincinnati Municipal Code is hereby amended as shown below:

Classification Minimum Annual Maximum Annual

Public Employees Assistance \$60,844-\$86,897.80 \$91,306-\$120,914.94

Program Coordinator

Section 2. That the proper City officials are hereby authorized to do all things necessary to carry out the terms of Section 1 herein.

Section 3. That this ordinance shall be an emergency measure necessary for the preservation of the public peace, health, safety, and general welfare and shall, subject to the terms of Article II, Section 6 of the Charter, be effective immediately. The reason for the emergency is

the immediate need to adjust the salary range of the Public Employees Assistance Program Coordinator classification to ensure competitive retention and recruitment.

Passed: Stotuber 2, 2020

John Cranley, Mayor

Attest:

Clerk

Deletions are struck through. Additions are underlined.

WAS PUBLISHED IN THE CITY BULLETIN IN ACCORDANCE WITH THE CHARTER ON 0.15.2020

CLERK OF COUNCIE

September of

City Hall, Room 348 801 Plum Street Cincinnati, Ohio 45202

Phone (513) 352-3640 Email Betsy.Sunderma

Betsy.Sundermann@cincinnati-oh.gov

202001527

Betsy Sundermann

Cincinnati City Councilmember

September 9, 2020

REAPPOINTMENT

WE MOVE that City Council hereby reappoints Vale Croxton to the Internal Audit Committee for a two-year term ending on January 25, 2022. Mr. Croxton represents the Republican Party appointment per the requirements of Article II, Section 15 of the Administrative Code.



Date: June 18, 2020

To:

Councilmember Chris Seelbach

From:

Paula Boggs Muething, City Solicitor

Subject:

Ordinance - Plastic Bag Ordinance (B VERSION)

Transmitted herewith is an ordinance captioned as follows:

MODIFYING Title VIII, "Business Regulations," of the Cincinnati Municipal Code by enacting new Chapter 802, "Regulation of Plastic and Paper Bags," to restrict the distribution of single use bags by food service establishments and restaurants in the City of Cincinnati in order to reduce waste, litter, and pollution; improve the appearance of the urban environment; and preserve the natural environment; and AMENDING Title XV, "Code Compliance and Hearings," Section 1501-4, "Class A1 Civil Offenses," and Section 1501-7, "Class C Civil Offenses," to incorporate the regulation of single use bags into existing civil offense compliance and hearing processes.

PBM/KKF/(lnk) Attachment 315430

KKF/B

City of Cincinnati



An Ordinance No.

- 2020

MODIFYING Title VIII, "Business Regulations," of the Cincinnati Municipal Code by enacting new Chapter 802, "Regulation of Plastic and Paper Bags," to restrict the distribution of single use bags by food service establishments and restaurants in the City of Cincinnati in order to reduce waste, litter, and pollution; improve the appearance of the urban environment; and preserve the natural environment; and AMENDING Title XV, "Code Compliance and Hearings," Section 1501-4, "Class A1 Civil Offenses," and Section 1501-7, "Class C Civil Offenses," to incorporate the regulation of single use bags into existing civil offense compliance and hearing processes.

WHEREAS, Americans on average use one single use plastic bag per person per day, amounting to around 100 billion disposable plastic bags annually; and

WHEREAS, manufacturing single use plastic bags used in the United States alone annually requires some 12 million barrels of oil, a nonrenewable resource; and

WHEREAS, Americans on average recycle just one percent of disposable plastic bags used, with the remainder going to landfills or being released into the environment, where they contribute to litter, clog storm drains, kill wildlife, and create breeding sites for mosquitos and other pests; and

WHEREAS, single use plastic bags in landfills take hundreds of years to biodegrade and may even then release microplastics and toxic substances into the environment; and

WHEREAS, both the United States Environmental Protection Agency and the United Nations Environment Programme have promoted reducing the amount of disposable plastics used in the first place as the most preferred means to prevent environmental pollution; and

WHEREAS, cities and states around the country have successfully implemented restrictions on single use plastics that have reduced their use and prevented the introduction of harmful waste into the environment; and

WHEREAS, requiring minimum charges for reusable bags and recycled content paper bags promotes compliance with the prohibition on single use bags and furthers the related purposes of environmental protection, litter control, and public education regarding single use plastics pollution; and

WHEREAS, requiring the itemization of the charges for bags on customers' receipts promotes transparency and helps ensure that provision of reusable bags and recycled content paper bags is not subsidized by customers who reuse their own bags; now, therefore,

BE IT ORDAINED by the Council of the City of Cincinnati, State of Ohio:

Section 1. That new Chapter 802, "Regulation of Plastic and Paper Bags," of Title VIII,

"Business Regulations," of the Cincinnati Municipal Code is hereby ordained as follows:

Chapter 802 - Regulation of Plastic and Paper Bags

Sec. 802-1. - Definitions.

For the purposes of this chapter, the words and phrases defined in the sections hereunder shall have the meanings therein respectively ascribed to them, unless a different meaning is clearly indicated by the context.

Sec. 802-1-C. - Customer.

"Customer" shall mean a person obtaining goods, including food, from a food service establishment or restaurant.

Sec. 802-1-E. - Exempt Customer.

"Exempt customer" shall mean any customer participating in the Supplemental Nutrition Assistance Program, 7 U.S.C. ch. 51, the Special Supplemental Food Program for Women, Infants, and Children, 42 U.S.C. ch. 13A, or similar programs that require use of an Electronic Benefits Transfer card issued under 7 U.S.. § 2016(h). A customer's use of an Electronic Benefits Transfer Card shall be sufficient evidence of participation in a qualifying program.

Sec. 802-1-F. - Food Service Establishment.

"Food service establishment" shall mean a commercial establishment located within the city in a permanent building, operating year-round, that sells foodstuffs, meats, produce, dairy products, or perishable foods to be consumed off the premises where they are sold, and which is not a restaurant. "Food service establishment" does not mean:

- (A) Temporary vending establishments; or
- (B) Vendors that sell foodstuffs, meats, produce, dairy products, or other perishable items at farmers' markets or similar temporary events.

Sec. 802-1-R. - Recycled Content Paper Bag.

"Recycled content paper bag" shall mean a paper bag that is one hundred percent recyclable and contains a minimum of forty percent post-consumer recycled material, which a food service establishment or restaurant provides to a customer at the point of sale or otherwise for the purpose of carrying goods, including food, out of the food service establishment or restaurant. The word "Recyclable" shall be legibly printed on the outside of the bag, as well as the name and location of the manufacturer and the percentage of post-consumer recycled material used to manufacture the bag.

Sec. 802-1-R1. - Restaurant.

"Restaurant" shall mean a commercial establishment that is primarily engaged in serving prepared food and beverages to customers for consumption, whether on or off its premises, including but not limited to restaurants, cafeterias, cafes, fast-food outlets, snack bars, food trucks, takeouts, and food delivery businesses.

Sec. 802-1-R2. - Reusable Bag.

"Reusable bag" shall mean a bag specifically designed and manufactured for extensive reuse, which is made of cloth, other machine washable fabric, or durable plastic that is at least 2.25 mils thick, and which a food service establishment or restaurant provides to a customer at the point of sale or otherwise for the purpose of carrying goods, including food, out of the food service establishment or restaurant.

Sec. 802-1-S. - Single Use Bag.

"Single use bag" shall mean a bag, whether paper or plastic, other than a reusable bag or a recycled content paper bag, which a food service establishment or restaurant provides to a customer at the point of sale or otherwise for the purpose of carrying goods, including food, out of the food service establishment or restaurant. "Single use bag" does not include: individual product packaging that encloses goods at the time such goods are obtained by a food service establishment or restaurant, and in which the goods are intended to be sold to customers; bags provided by pharmacists that contain prescription drugs; bags provided, not at the point of sale, that are used to separate or contain meat, seafood, produce, cheese, unpackaged confectionaries, unpackaged baked goods, or wholesale unpackaged goods such as flour, grains, nuts, cereals, and similar bulk items; bags used to protect newspapers, laundry, dry cleaning, and similar items from becoming wet or soiled; and bags used to contain flowers, plants, or similar items that may cause damage when bagged with other goods.

Sec. 802-3. - Restrictions on Providing Paper and Plastic Bags.

- (A) A food service establishment or restaurant shall not provide a single use bag to a customer at the point of sale or otherwise.
- (B) A food service establishment or restaurant may provide a recyclable paper bag or a reusable bag to a customer at the point of sale or otherwise only as provided in this chapter.

(C) Customers may use bags of any type that they bring to a food service establishment or restaurant for the purpose of carrying goods, including food, out of the food service establishment or restaurant.

Sec. 802-5. - Regulation of Recycled Content Paper Bags and Reusable Bags.

- (A) A food service establishment or restaurant may provide recycled content paper bags and reusable bags to customers as provided in this section.
- (B) A food service establishment or restaurant that provides a recycled content paper bag or reusable bag to a customer must collect a minimum charge as provided below:
 - (1) A food service establishment that provides a recycled content paper bag or reusable bag to a customer must charge the customer a minimum charge of five cents for each such bag provided, except as otherwise provided in this chapter. A food service establishment may charge a customer more than the minimum charge for a recycled content paper bag or a reusable bag.
 - (2) A restaurant that provides a recycled content paper bag or reusable bag to a customer must charge the customer a minimum charge of five cents for each such bag provided only if the customer purchases food for consumption off the premises where it is sold, or as otherwise provided in this chapter. A restaurant may charge a customer more than the minimum charge for a recycled content paper bag or a reusable bag.
- (C) A food service establishment or restaurant shall not rebate or otherwise reimburse a customer any portion of the minimum charge required by this section, or otherwise exempt a customer from the minimum charge, except as otherwise provided in this chapter.
- (D) A food service establishment or restaurant must state on the customer's receipt the number of recycled content paper bags or reusable bags provided to the customer and the total amount charged for the bags, including the minimum charge.
- (E) A food service establishment or restaurant may provide reusable bags to customers free of all charges as part of infrequent promotions or educational campaigns that shall not exceed a total of ninety days during any consecutive twelve-month period.
- (F) The minimum charge requirements of this section do not apply to exempt customers. However, a food service establishment or restaurant that provides recycled content paper bags or reusable bags must state on the exempt customer's receipt the number of recycled content paper bags or reusable bags provided to the exempt customer.
- (G) All minimum charges collected by a food service establishment or restaurant from customers under this section shall be retained by the food service establishment or

restaurant and must be used only to pay for the following purposes, at the food service establishment's or restaurant's option:

- (1) costs associated with complying with the requirements of this chapter, including the costs of providing recycled content paper bags or reusable bags to customers and exempt customers;
- (2) costs associated with facilitating, promoting, and implementing the collection and recycling of single use bags, recycled content paper bags, and reusable bags; or
- (3) costs associated with the creation or distribution of educational materials, or the conduct of an educational campaign, encouraging the reduction, reuse, or recycling of single use bags, recycled content paper bags, and reusable bags, or related product packaging.
- (H) If a food service establishment or restaurant charges customers more than the minimum charge per recycled content paper bag or reusable bag, such amounts in excess of the minimum charge are not subject to the limitations of this section.
- (I) The minimum charge requirements of this section do not apply if the City Manager waives the charge during a period of health emergency declared by the State of Ohio.

Sec. 802-7. - Reporting on Distribution of Bags and Collection of Charges.

- (A) On a biannual basis to be established by the city manager, a food service establishment or restaurant must report the following information for the previous biannual reporting period to the city manager:
 - (1) The total number of recycled content paper bags or reusable bags provided to customers;
 - (2) The total amount of minimum charges collected for providing recycled content paper bags or reusable bags to customers;
 - (3) The total number of recycled content paper bags or reusable bags provided to exempt customers;
 - (4) The dates of any promotional period during which a food service establishment or restaurant provided reusable bags to customers free of all charges and the number of such reusable bags provided to customers;
 - (5) A summary of the food service establishment's or restaurant's use of collected minimum charges for the purposes mandated by this chapter, except those collected minimum charges used to comply with the requirements of this section as provided in Section 802-5(G); and

- (6) Any related information determined to be reportable by the city manager.
- (B) If a food service establishment or restaurant collects from customers more than the required minimum charge per recycled content paper bag or reusable bag, such amounts in excess of the required minimum charge shall not be reported.
- (C) A food service establishment or restaurant must report the information required by this section through a website designated by the city manager according to the forms and procedures specified therein. A responsible agent or officer of the food service establishment or restaurant must affirm that the information provided is accurate and complete.
- (D) Each food service establishment or restaurant shall maintain accurate and complete records, including any books, accounts, invoices, or other records, necessary to verify the accuracy and completeness of the reports required by this section. Each food service establishment or restaurant shall keep and preserve all such documents and records, including electronic documents and records, for a period of three years from the end of the reporting period to which such records relate.
- (E) Upon the request of the city manager, each food service establishment or restaurant shall make its records available for audit during regular business hours for the city to verify compliance with the provisions of this chapter.
- (F) The city manager is authorized to issue and enforce such rules and regulations as are necessary to carry out the provisions of this chapter and may designate enforcement of the provisions of this chapter to an appropriate department or departments. Such rules and regulations, if adopted, shall be posted on the city's website and shall be available through the website portal designated for the reporting required by this section.
- (G) All reports required by this section must be submitted no later than thirty days after the end of each reporting period established by the city manager. Any food service establishment or restaurant that fails to submit reports as required by this section shall be subject to the applicable penalties set forth in this chapter, except that a food service establishment or restaurant shall not be subject to the applicable penalties set forth in this chapter if, within thirty days of receipt of notification that a report is defective, it submits a report correcting identified defects.

Sec. 802-9. - Severability.

If any section, subsection, subdivision, paragraph, sentence, clause, or phrase of this chapter or any part thereof is for any reason held to be unconstitutional, such decision shall not affect the validity of the remaining portions of this chapter or any part thereof. City council hereby declares that it would have passed each section, subsection, subdivision, paragraph, sentence, clause, or phrase thereof, irrespective of the fact that any one or more

sections, subsections, subdivisions, paragraphs, sentences, clauses, or phrases be declared unconstitutional.

Sec. 802-11. - Effective Date.

This chapter shall take effect upon the later of January 1, 2021, or the day following the expiration of any legislation passed by the Ohio General Assembly prohibiting local governments from passing or enforcing charges associated with single-use bags if that date is later than January 1, 2021, except that Sections 802-5 and 802-7 shall take effect six months after the effective date of this chapter.

Sec. 802-99. - Penalties.

- (A) Whoever violates any provision of section 802-3 of this chapter, or section 802-5 of this chapter except for paragraph (G) of that section, commits a Class A1 Civil Offense as defined by Section 1505-4 of the Cincinnati Municipal Code. A new violation may be charged on each day during which a food service establishment or restaurant is in violation of these sections.
- (B) Whoever violates any provision of section 802-5(G) or section 802-7 of this chapter commits a Class C Civil Offense as defined by section 1501-5 of the Cincinnati Municipal Code.

Section 2. That existing Sections 1501-4, "Class A1 Civil Offenses," and 1501-7, "Class C Civil Offenses," of Title XV, "Code Compliance and Hearings," of the Cincinnati Municipal Code are hereby amended as follows:

Sec. 1501-4. - Class A1 Civil Offenses.

A person who violates a standard of conduct set forth in a section or chapter of the Cincinnati Municipal Code listed below is liable for the civil fine specified in § 1501-99 for a Class A1 Civil Offense. If a person has previously been found to have violated the same provision of the Cincinnati Municipal Code within one year that person may be charged as a second offender and on being found to have committed a second or subsequent offense is liable for the civil fine specified in § 1501-99 for the first violation of a Class B1 Civil Offense.

a.	§ 714-5	Placement of Litter in Receptacles so as to Prevent Scattering.
b.	§ 714-7	Upsetting Public or Private Receptacles.

c.	§ 714-9	Sweeping Litter into Gutters Prohibited.
d.	§ 714-23	Throwing or Distributing Handbills in Public Places.
e.	§ 714-24	Distributing Tobacco or Other Smoking Products in Public Places.
f.	§ 714-29	Prohibiting Distribution of Handbills Where Posted.
g.	§ 714-31	Distributing Handbills at Inhabited Private Premises.
h.	§ 770-3	Unlawfully Obtaining Streetcar Services.
i.	§ 770-5	Unlawful Interference with Streetcar Services.
i.	<u>§ 802-3</u>	Restrictions on Providing Paper and Plastic Bags.
<u>k.</u>	§802-5 (except (G))	Regulation of Recycled Content Paper Bags and Reusable Bags.

Sec. 1501-7. - Class C Civil Offenses.

A person who violates a standard of conduct set forth in a provision of the Cincinnati Municipal Code listed below is liable for the civil fine specified in § 1501-99 for a Class C Civil Offense. If the provision is listed under paragraph (a) below, the otherwise applicable civil fine is reduced by 50% if the person charged shows in accordance with § 1501-15 that the violation has been corrected. If a person has previously been found to have violated the same provision of the Cincinnati Municipal Code within one year that person may be charged as a second offender and on being found to have committed a second or subsequent offense is liable for the civil fine for the subsequent offense provided below, the amount of which fine is specified in § 1501-99 and is not subject to reduction for correction of the violation.

(a) Class C Civil Offenses With Civil Fines Subject to 50% Reduction for Correction of Violation:

			Civil Fine for Subsequent Offense
(1)	§ 514-15	Violation and Revocation	Class D
(2)	§ 602-1	Permitting Unclean Habitations	Class D
(3)	§ 602-7	Vacation of Unsanitary Premises	Class D
(4)	§ 604-5	All Improved Premises to be Rat-Proofed	Class D
(5)	§ 606-3	Vaccination of Dogs	Class D
(6)	Chapter 743	Urban Forestry	Class D
(7)	§ 747-3	Limited Franchise Permit Required	Class D
<u>(8)</u>	§ 802-5(G)	Regulation of Recycled Content Paper Bags and Reusable Bags	Class D
<u>(9)</u>	§ 802-7	Reporting on Distribution of Bags and Collection of Charges	Class D
(8 10)	§ 869-7	Wrecking License Required	Class D
(9 11)	§ 1201-1	Cincinnati Fire Prevention Code	Class C
(10 12)	§ 1201-57	Permits	Class C
(11 13)	Chapter 1203	Motor Equipment in Places of Assembly	Class C
(12 14)	Chapter 1207	Drills	Class C
(13 15)	§ 1209-3	Hazardous Existing Electrical Wiring and Equipment	Class C
(1 4 <u>16</u>)	Chapter 1211	Fire Extinguishers	Class C

			Civil Fine for Subsequent Offense
(15 <u>17</u>)	§ 1219-11	Flameproof Decorations	Class C
(16 18)	§ 1219-25	Chimneys and Fireplaces	Class C
(17 <u>19</u>)	§ 1219-31	Air Conditioning	Class C
(18 <u>20</u>)	§ 1219-35	Residential Storage	Class C
(19 21)	§ 1219-43	Fire Escapes	Class C
(20 <u>22</u>)	§ 1219-57	Restrictions on Parking Motor Vehicles	Class C
(21 23)	§ 1219-61	Shaftways	Class C
(22 <u>24</u>)	§ 1219-63	Inspection, Safety Provisions	Class C
(23 25)	§ 1219-65	Location of Exits	Class C
(2 4 <u>26</u>)	§ 1219-67	Interior Stairway Doors	Class C
(25 <u>27</u>)	Chapter 1227	Storage, General Requirements	Class C
(26 28)	§ 1229-3	Water Flow Requirements	Class C
(27 <u>29</u>)	§ 1229-9	Private Fire Hydrants	Class C
(2830)	§§ 723-5, 723-19	Structures in the Public Right-of-Way	Class D
(29 <u>31</u>)	§§ 723-44, 723-50	Mobile Food Vending	Class C
(30 <u>32</u>)	§ 723-24	Bike Share Stations	Class C

⁽b) Class C Civil Offense With Civil Fines Not Subject to 50% Reduction to Correction for Violation:

			Civil Fine for Subsequent Offense
(1)	Chapter 404	Electricity	Class D
(2)	Chapter 405	Telegraph and Telephone	Class D
(3)	Chapter 414	Valet Parking	Class D
(4)	§ 506-63	Driving on Sidewalk Area	Class D
(5)	§ 506-64	Driving on New Pavement	Class D
(6)	§ 718-23	Unlawful Private Use of Streets	Class D
(7)	§ 721-71	Permits for Sidewalk Construction	Class D
(8)	§ 721-81	Sidewalk Construction Without Permit Unlawful	Class D
(9)	§ 729-73	Discharging Noisome Substances	Class D
(10)	§ 729-83	Refrigerators, Abandoning	Class C
(11)	§ 729-89(d)	Improper Disposal of Construction Debris or Hazardous Waste	Class D
(12)	§ 1215-3	Safe Practices	Class C
(13)	§ 1219-17	Misuse of Fire Protection Equipment	Class C
(14)	§ 1231-9	Tampering with Fire Hydrants	Class C
(15)	§ 1231-13	Unlicensed Use of Fire Hydrants Prohibited	Class C
(16)	§ 701- 2(B)(2)	Leash Required; Responsibility for Injury (Menacing Fashion)	Class C

			Civil Fine for Subsequent Offense
(17)	§ 701- 2(B)(3)	Leash Required; Responsibility for Injury (Injury)	Class C
(18)	§ 856-25(b)	Failure to Obtain a Short Term Rental Registration	Class D
(19)	§ 856-25(e)	Failure of Short Term Rental Housing Platform to Comply with Obligations	Class D

Section 3. That the proper City officials are authorized to do all things necessary and proper to comply with the provisions of Sections 1 and 2 herein.

Section 4. That this ordinance shall take effect and be in force from and after the earliest period allowed by law.

Passed:		, 2020		
		_	John Cranley, Mayor	
Attest:				
	Clerk	·		
New Janguage underso	ored Deleted I	enmage indicated by	v strikethrough	